BOARD OF PARK COMMISSIONERS

OF THE

CLEVELAND METROPOLITAN PARK DISTRICT

THURSDAY, JULY 19, 2018

STILLWATER PLACE

CLEVELAND METROPARKS ZOO 3900 WILDLIFE WAY CLEVELAND, OHIO 44109

8:00 A.M. – REGULAR MEETING

AGENDA

1.	ROLL CALL		
2.	PLEDGE OF ALLEGIANCE		
3.	MINUTES OF PREVIOUS MEETING FOR APPROVAL OR AMENDMENT • Regular Meeting of June 19, 2018	Page	86378
	BREAK IN MEETING TO ACCOMMODATE SWEARING-IN OF CHIEF I	RANGER	
4.	NEW BUSINESS/CEO'S REPORT a. APPROVAL OF ACTION ITEMS i) General Action Items (a) Appointment/Swearing in of Chief Ranger	Page	10
5.	FINANCIAL REPORT	Page	01
	CONTINUATION OF ITEM NUMBER 4: NEW BUSINESS/CEO'S REPORT/APPROVAL OF ACTION ITEMS/General A	ction Items	
	(b) 2018 Budget Adjustment No. 4	Page	11
	(c) Authorization of Land Acquisition: Kucia Property – Bedford Reservation	Page	12
	(d) Authorization to Enter into Grant Agreement to Commit Matching Funds (Beecher's Brook and Jackson Field)	Page	13
	(e) Authorization to Enter into Grant Agreement to Commit Matching Funds (Wildlife Conservation Society Climate Adaptation Fund)	Page	14
	(f) Olmsted Historical Society – Frostville Museum Lease Extension	Page	15
	(g) Authorization to Enter into Contract for Horseback Riding Event Center Concession	Page	15
	(h) Professional Services Agreement – RFQ No. 6357: RainForest Facility Improvement Assessment – Cleveland Metroparks Zoo Caricature, and Digital Photo Services at Cleveland Metroparks Zoo	Page	17

		(i) RFP #5968: Authorization for Camel Ride Operation Contract Extension – Cleveland Metroparks Zoo	Page	19
		(j) Amendment of Resolution #17-09-131: Management Services for Body Art,	Page	19
		ii) TABULATION AND AWARD OF BIDS		
		RECOMMENDED ACTION RELATED TO ALL BIDS:	Page	21
		 (a) Amendment to Ohio Co-Op #6351: Fuel and Heat Oil (b) Bid #6354: 2018 Trail Asphalt Improvements: Acacia/Rocky River Reservations 	Page Page	22 23
		(c) Bid #6355: 2018 Pavement Markings	Page	25
		(d) <u>Bid #6356</u> : Various Paper Products and Trash Can Liners	Page	26
		(e) Sole Source #6362: Yellow Dog Software Solutions, LLC – Inventory Management System	Page	28
		(f) Sole Source #6365: Various Meats	Page	30
		iii) PURCHASES PURSUANT TO BY-LAW, ARTICLE V	Page	32
		iv) CONSTRUCTION CHANGE ORDERS	Page	34
	b.	APPROVAL OF VOUCHERS AND PAYROLL – Resolution No. 18-07-089	Page	35
	6.	PUBLIC COMMENTS		
7.	IN	FORMATION/BRIEFING ITEMS/POLICY		
	a.	Chief Executive Officer's Employee Guest(s):		
		 Jeffrey S. Tolman, External Communications Coordinator 	Page	36
	c.	Bonnie Park Ecological Restoration and Site Improvement Project –	Page	36
	,	Mill Stream Run Reservation	D	27
	b.	Conservation Planning – West Virginia White Butterfly – Hinckley Reservation Notice of Bidding – Scenic Park Bridge Deck Overlay – Rocky River Reservation	Page	37 37
	d. e.	Cleveland Metroparks Pilot Health Intervention Overview	Page Page	37 37
	f.	Virtual Reality	Page	38

8. OLD BUSINESS

a. None.

9. DATE OF NEXT MEETING

Regular Meeting – Thursday, August 16, 2018 – 8:00 a.m.

Cleveland Metroparks Administrative Offices Rzepka Board Room 4101 Fulton Parkway, Cleveland, Ohio 44144

EXECUTIVE SESSION

1. Acquisition/Purchase of Real Property

MINUTES OF THE BOARD OF PARK COMMISSIONERS OF THE

CLEVELAND METROPOLITAN PARK DISTRICT

JUNE 19, 2018

The Board of Park Commissioners met on this date, Tuesday, June 19, 2018, 8:00 a.m., at the Board's office, 4101 Fulton Parkway, Cleveland, Ohio.

The roll call showed President Dan T. Moore, Vice President Debra K. Berry, and Vice President Bruce G. Rinker, to be present. It was determined there was a quorum. Chief Executive Officer, Brian M. Zimmerman, Chief Financial Officer, William Chorba, and Chief Legal and Ethics Officer, Rosalina M. Fini, were also in attendance.

APPROVAL OF MINUTES.

No. 18-06-076:

It was moved by Vice President Rinker, seconded by Vice President Berry and carried, to approve the minutes from the Regular Meeting of May 17, 2018, which were previously submitted to the members of the Board, and by them read.

Vote on the motion was as follows:

Ayes: Ms. Berry, Messrs. Moore and Rinker.

Navs: None.

FINANCIAL REPORT.

Chief Financial Officer, William Chorba, presented a Comparative Summary of Revenues & Expenditures 2018 vs. 2017 Year-To-Date, for the Month Ended May 31, Schedule of Accounts Receivable, Encumbrances and Investments Placed, as found on pages <u>86403</u> to <u>86411</u> and they were filed for audit.

ACTION ITEMS.

(a) Swearing in of Rangers

(Originating Source: Richard Svoboda, Interim Chief Ranger)

Noah J. Wingenfeld

Summit Metro Parks has employed Noah as a Ranger for over 2 years. He graduated with a Bachelor of Science degree from Slippery Rock University in Pennsylvania in May 2014. Noah completed the Ohio Peace Officer Basic Training Academy through Polaris in May 2015.

Kevin L. Huff

Kevin is currently a full-time police officer with the Cleveland Clinic Police Department and also a part-time police officer with the Grafton Police Department. He obtained a Bachelor of Arts from The Ohio State University in 2013 and completed the Polaris Natural Resources Ranger Academy on January 22, 2016.

No. 18-06-077:

It was moved by Vice President Berry, seconded by Vice President Rinker and carried, to appoint Noah J. Wingenfeld and Kevin L. Huff as full-time rangers for Cleveland Metroparks as authorized by Section 1545.13 of the Ohio Revised Code.

Vote on the motion was as follows:

Ayes: Ms. Berry, Messrs. Moore and Rinker.

Nays: None.

(b) Chief Executive Officer's Retiring Guest(s):

(Originating Source: Brian M. Zimmerman, Chief Executive Officer)

Sean T. Flanigan

Sean T. Flanigan has served Cleveland Metroparks for 25 years utilizing his knowledge, skills and abilities as a Deputy Ranger, Ranger, Senior Ranger, Sergeant, Lieutenant, and Captain. Sean was assigned to protect and preserve lands and facilities, ensure visitor safety, and deter violators of park rules and laws of the State of Ohio. He has provided service and law enforcement to the community through proactive, innovative and unbiased practices. His leadership, inspiration and work direction in managing law enforcement staff inspired them to develop their careers. During the course of his career Sean proposed and implemented a canine unit and served as Cleveland Metroparks first K-9 Officer. He was a member of the Dive Team and Traffic Unit, a Field Training Officer, assisted with the efforts to attain the gold standards from the Commission on Accreditation for Law Enforcement Agencies (CALEA), and provided supervision of COBAN Automated Vehicle Locators which allowed dispatchers real-time viewing of vehicles. He was certified as an Ohio Peace Officer Instructor which afforded him the opportunity to provide countless departmental training opportunities for staff and peers. Sean served as Vice President of the National Drug Enforcement Officer Association,

ACTION ITEMS (cont.)

Associate Commander and Instructor for Polaris Ranger/Police Academy, Task Force Officer for the Drug Enforcement Agency, member of Ohio Area Narcotic Regional Officers Association, including serving as a Board member, established working relationships with the Medina and Summit County Drug Task Forces, and when he oversaw and assisted with countless wildlife management projects and special event activities. Sean has served the Greater Cleveland Community and surrounding law enforcement agencies by participating in law enforcement and public safety efforts throughout Cleveland Metroparks and the surrounding communities. His professionalism, dedication and positive representation has been an asset to the Ranger Department as evidenced by his numerous letters of commendations and awards, namely the Felony Award, and the Outstanding Case of the Year award presented at the Ohio Attorney General Conference, and for his certifications from Police Executive Leadership College (PELC) and Certified Law Enforcement Executive (CLEE). Sean's commitment and hard work have been appreciated by the Ranger Department and will not be forgotten.

Janet L. Jaeger, Information Specialist

Janet L. Jaeger has served Cleveland Metroparks for more than 13 years utilizing her knowledge, skills and abilities as a Zoo Cashier, Zoo Receptionist, and Information Specialist. Janet has used her knowledge and skills to provide friendly guest service experiences for zoo and nature center visitors, internal staff, and outside callers despite the numerous interruptions she encountered. She has provided prompt, clear, concise and professional verbal and written information when communicating to zoo and park visitors. Her perseverance, attention to detail, and organizational skills aided with initiatives such as attendance data, revenue reports, and caring for exhibit animals. Janet demonstrated a spirit of cooperation when she assisted with scheduling, purchasing, banking, and volunteered to assist with training other support staff. Janet has been a valued asset to Cleveland Metroparks, and the products of her labor have been appreciated and will not be forgotten.

Allen D. Reinke, Senior Technician – Lead

Allen D. Reinke has served Cleveland Metroparks for more than 32 years, utilizing his knowledge, skills and abilities as a Handyperson, Senior Handyperson, Technician, Senior Technician, and Senior Technician – Lead. Allen has used his knowledge and skills to maintain and enhance parkways, all-purpose trails, buildings, picnic areas, restrooms, and ball fields. He displayed a strong attention to detail when he performed maintenance tasks, reconstructed equipment, welding and steel fabrication, and heating, electrical and plumbing repairs. Allen has utilized his design, welding and fabrication skills on many improvements throughout the Park District such as when he rebuilt the steel platform at the top of the toboggan chutes, and when he and his co-workers designed and built the launch mechanism for the toboggan chute when the contractor was unsuccessful in achieving this request. Allen exhibited leadership and a spirit of

ACTION ITEMS (cont.)

cooperation when he provided work direction to others and shared his expertise during his career by volunteering to assist with several Children's Fishing Derbies, and the Natural Resources division with wildlife management programs, and when he participated with the OPRA Conference & Trade Show. Allen's dedication has been a valued asset to the Department of Park Operations and Mill Stream Run Reservation, and the products of his labor have been appreciated and will not be forgotten.

No. 18-06-078:

It was moved by Vice President Berry, seconded by Vice President Rinker and carried, to recognize Sean T. Flanigan, Janet L. Jaeger and Allen D. Reinke for their years of service to Cleveland Metroparks and the greater Cleveland community by adopting the Resolutions found on pages <u>86412</u> to <u>86414</u>.

Vote on the motion was as follows:

Ayes: Ms. Berry, Messrs. Moore and Rinker.

Nays: None.

(c) 2018 Budget Adjustment No. 3

(Originating Sources: Bill Chorba, Chief Financial Officer/Brian M. Zimmerman, Chief Executive Officer)

The following amendments are requested for Board approval:

Original Budget									
						Total Prior	Proposed		
Object		Baseline	Carry Over			Budget	Amendment #3		
Code	Object Description	Budget	Encumbrances		Total	Amendments			Total
			•			•			
			OPERATI	ING					
51	Salaries	\$ 49,001,929	\$ -	\$	49,001,929	\$ -	\$ (14,381)	Α	\$ 48,987,548
52	Employee Fringe Benefits	18,199,468	18,271		18,217,739	(38,000)	(8,464)	В	18,171,275
53	Contractual Services	14,597,705	1,217,528		15,815,233	(6,660)	76,740	С	15,885,313
54	Office Operations	25,120,411	1,162,729		26,283,140	50,648	32,340	D	26,366,128
	Operating Subtotal	106,919,513	2,398,528		109,318,041	5,988	86,235		109,410,264
	Į.	<u> </u>							
		T	CAPITA	\L		ı			
572	Capital Labor	1,075,000	_		1,075,000	_	_		1,075,000
572	Capital Materials	5,157,791	522,220		5,680,011	58,376	8,025	Е	5,746,412
573	Capital Contracts	24,848,552	5,933,878		30,782,430	635,808	•	F	34,172,228
574	Capital Equipment	2,419,599	368,707		2,788,306	13,688		G	3,083,173
575	Zoo Animals	75,000	2,100		77,100	-	-		77,100
576	Land	4,196,000	2,181		4,198,181	-	-		4,198,181
	Capital Subtotal	37,771,942	6,829,086		44,601,028	707,872	3,043,194		48,352,094
TOTALS									
	Grand totals	\$ 144,691,455	\$ 9,227,614	\$	153,919,069	\$ 713,860	\$ 3,129,429		\$ 157,762,358
	Grand totals	7 144,031,433	پ 5,227,014	ڔ	133,313,003	713,800 پ	J 3,123,423		7 137,702,338

ACTION ITEMS (cont.)

An explanation of the adjustments, by category, can be found on pages <u>86415</u> to <u>86417</u>. The net effect of all adjustments is an increase of \$3,129,429, all but \$264,362 of which is provided for by increased revenue, donations, grants, or other restricted funds.

No. 18-06-079:

It was moved by Vice President Berry, seconded by Vice President Rinker and carried, to approve the 2018 Budget Adjustment No. 3 for a total increase of \$3,129,429 as delineated on pages **86415** to **86417**.

Vote on the motion was as follows:

Ayes: Ms. Berry, Messrs. Moore and Rinker.

Nays: None.

(d) Proposed 2019 Tax Budget Adoption

Self Funded Health

Insurance/Workers' Comp

(Originating Source: Bill Chorba, Chief Financial Officer)

The Board of Park Commissioners is required to adopt an annual tax budget for the forthcoming fiscal year by July 15 of the current year. The proposed tax budget for 2019 is recommended for approval, a public hearing of the same having been conducted by Chief Financial Officer, Bill Chorba, on June 18, 2018.

CLEVELAND METROPARKS PROPOSED 2019 TAX BUDGET

SUMMARY SCHEDULE

Actual/Estimated <u>2018 Appropriations</u>			2019 Proposed	<u>oosed</u>		
\$	23,781,773	(A)		\$3,117,395		
	75 283 000		76 035 830			
	73,283,000		70,033,630			
	20,468,982			1,000,000		
				250,000		
				28,438,864		
				98,768		
	,			,		
	9,838,879	_		10,429,212		
	133,254,691	_	116,252,674			
	66,692,452		68,013,785			
	4,745,568		4,078,190			
	26,283,140		25,622,819			
	<u>2018</u>	\$ 23,781,773 \$ 23,781,773 75,283,000 20,468,982 225,000 27,345,062 93,768 9,838,879 133,254,691 66,692,452 4,745,568	\$ 23,781,773 (A) 75,283,000 20,468,982 225,000 27,345,062 93,768 9,838,879 133,254,691 66,692,452 4,745,568	2018 Appropriations 2019 Proposed \$ 23,781,773 (A) (A) 75,283,000 76,035,830 20,468,982 225,000 27,345,062 93,768 9,838,879 116,252,674 66,692,452 68,013,785 4,745,568 4,078,190		

11,596,881

11,676,731

ACTION ITEMS (cont.)

ENDING CASH BALANCE	\$ 3,117,395		\$ 2,115,191	
Total Expenditures	 153,919,069	(A) (B)	 117,254,878	
Zoo Animals	 77,100		 77,871	
7				
Construction Contracts	30,782,430		4,617,365	
Construction Materials	5,680,011		1,136,002	
Construction Labor	1,075,000		215,000	
Land	4,198,181		1,259,454	
Equipment	2,788,306		557,661	
<u>Capital:</u>				

⁽A) Includes \$9,227,614 of encumbrances carried over from 2017 into 2018.

06/06/18

No. 18-06-080:

It was moved by Vice President Berry, seconded by Vice President Rinker and carried, to approve the proposed 2019 Tax Budget and instruct the Chief Financial Officer to transmit the same to the Cuyahoga County Budget Commission.

Vote on the motion was as follows:

Ayes: Ms. Berry, Messrs. Moore and Rinker.

Nays: None.

(e) Designees in Absence of Chief Financial Officer (CFO)

(Originating Source: Bill Chorba, Chief Financial Officer)

According to their By-Laws, adopted by Resolution No. 13-01-006 on January 10, 2013, the Board of Park Commissioners are required to designate that:

In the absence of the Chief Financial Officer (CFO), his designee shall serve in the place of the CFO.

There is need to update these designations due to staffing changes. Therefore, to effectuate the intent and purposes of the above-described portion of the By-Laws and to carry on the business of the Board, it is requested that the Board approve the following new designees in the CFO's absence.

⁽B) Includes \$9,115,610 of estimated encumbrances expected to carry over from 2018 to 2019.

ACTION ITEMS (cont.)

No. 18-06-081:

It was moved by Vice President Berry, seconded by Vice President Rinker and carried, that effective June 19, 2018, the Board of Park Commissioners adopt a resolution that the following positions shall act as CFO in the CFO's absence. The designation shall be effective if the previous positions are not available.

- 1. Controller (Gary Butzback)
- 2. Director of Accounting and Financial Systems (Dana Skully)
- 3. Compliance Manager (Chlondra Hunter)

Vote on the motion was as follows:

Ayes: Ms. Berry, Messrs. Moore and Rinker.

Nays: None.

(f) Authorization of Land Acquisition: Thomas Property, Big Creek Reservation (±0.4 acres)

(Originating Sources: Brian M. Zimmerman, Chief Executive Officer/Rosalina M. Fini, Chief Legal & Ethics Officer/Kyle G. Baker, Director of Real Estate & Senior Assistant Legal Counsel/Stephanie Kutsko, Land Protection Manager)

The Thomas Property is located at 17931 Fowles Road in the City of Middleburg Heights and adjacent on three sides to Big Creek Reservation within the 2.5-mile corridor of the Lake-to-Lake trail (reference map, page <u>86418</u>). This universally accessible all-purpose trail is a highlight of the reservation. The trail travels through 175 acres of headwater wetlands and connects Lake Abram and Lake Isaac, the largest kettle lakes in Cuyahoga County.

Cleveland Metroparks has the opportunity to acquire the Thomas Property in fee simple title as Dolores Thomas, Co-Trustee of the John Thomas 2008 Amended and Restated Revocable Trust Indenture dated May 29, 2008 as of the date of death of John Thomas, wishes to sell it. The acquisition of the Thomas Property will provide a buffer to this highly popular trail and a more welcoming trail experience as visitors enter the trail from Fowles Road. The acquisition of this 0.4-acre property will enhance the reservation by eliminating an in-holding that is directly adjacent to the trail and continue protection of this sensitive area.

ACTION ITEMS (cont.)

No. 18-06-082:

It was moved by Vice President Berry, seconded by Vice President Rinker and carried, to authorize the acquisition of fee simple title of ± 0.4 acres as hereinabove described, from John Thomas & Dolores Thomas, Co-Trustees of the John Thomas 2008 Amended and Restated Revocable Trust Indenture dated May 29, 2008 as of the date of death of John Thomas, for a purchase price of \$139,000.00 subject to the approval of the environmental assessment report and evidence of title, including exceptions to title, by the Chief Legal and Ethics Officer; further, that the Board authorize the Chief Executive Officer to execute agreements, together with supplemental instruments related thereon, if any, as deemed necessary or appropriate and in form acceptable to the Chief Legal & Ethics Officer.

Vote on the motion was as follows:

Ayes: Ms. Berry, Messrs. Moore and Rinker.

Nays: None.

(g) North Chagrin, Hinckley, and Bedford Reservations: Authorization to Submit Grant Applications and Commit Funds

(Originating Sources: Joseph Roszak, Chief Operating Officer/Natalie Ronayne, Chief Development Officer/Jim Rodstrom, Director of Construction/Kristen Trolio, Grants Manager)

Cleveland Metroparks proposes to submit three applications to the Ohio Department of Natural Resources for the NatureWorks program, which supports park and trail development and rehabilitation projects throughout the State of Ohio. Each county in the State of Ohio is allocated funds for the program and Cleveland Metroparks will submit applications for the following three projects in Lake, Medina, and Cuyahoga Counties, as outlined below:

1. North Chagrin Reservation: Chardon Road Trailhead (Lake County)
This project will re-configure the intersection at Chardon Road and Buttermilk
Falls Parkway to create a new trailhead and parking area. This project is
identified on the Master Plan for the reservation. A proposed site plan for this
project is on page 86419.

The project costs are as follows:

NatureWorks: \$ 70,950 <u>Cleveland Metroparks:</u> \$ 54,890 Total Project: \$125,840

ACTION ITEMS (cont.)

2. Hinckley Reservation: Kiwanis Picnic Area Renovations (Medina County)
This project will construct a replacement pavilion and new parking area at
Kiwanis Picnic Area, which is a reservable picnic area in Hinckley Reservation.
This picnic area is currently closed to the public due to the existing condition of
the pavilion. This project is identified on the Master Plan for the reservation. A
proposed site plan for the renovations to the Kiwanis Picnic Area is on page
86420.

The project costs are as follows:

NatureWorks: \$38,500 <u>Cleveland Metroparks:</u> \$39,930 Total Project: \$78,430

3. <u>Bedford Reservation: Dunham Park Improvements (Cuyahoga County)</u>
This project will construct a replacement pavilion and replacement play structure and will rehabilitate the existing restroom at Dunham Park in the City of Maple Heights. This is the Park District's first managed parkland in the City of Maple Heights and Cleveland Metroparks is committed to improving the amenities in this park. A proposed site plan for this project is on page **86421**.

The project costs are as follows:

NatureWorks: \$145,000 Cleveland Metroparks: \$48,628 Total Project: \$193,628

The required resolutions are on pages <u>86422</u> to <u>86424</u>.

No. 18-06-083:

It was moved by Vice President Berry, seconded by Vice President Rinker and carried, to approve the adoption of the resolutions to authorize the submittal of three grant applications to the Ohio Department of Natural Resources for funding assistance of ±\$79,950, ±38,500 and ±\$145,000 through the NatureWorks program as described above; to authorize and agree to obligate the required matching funds and all funds required to satisfactorily complete the proposed projects and become eligible for reimbursement under the terms and conditions of the program; and further, that the Board authorize the Chief Executive Officer to enter into agreements and execute any other documents as may be required to accept the grants upon award; form of document(s) to be approved by Chief Legal and Ethics Officer.

Vote on the motion was as follows:

Ayes: Ms. Berry, Messrs. Moore and Rinker.

Nays: None.

ACTION ITEMS (cont.)

(h) Authorization to Enter into Grant Agreement and Commit Match Funds – Beech Leaf Disease

(Originating Sources: Joseph Roszak, Chief Operating Officer/Terry Robison, PhD, Director of Natural Resources/Constance Hausman, PhD, Plant and Restoration Ecologist/Kristen Trolio, Grants Manager)

The USDA Forest Service (FS) recently allocated funds to prioritize research and survey work for emerging forest pests. As discussed at the Board meeting on May 17, 2018, Cleveland Metroparks and other cooperators submitted a proposal to study Beech Leaf Disease (BLD) and funding has been awarded to lead a coalition effort to survey the geographical extent and symptom progression of this yet undiagnosed problem. Additional funding is being designated for identifying the causal agent (via Holden Arboretum) and for surveys in other states. Collaborators include Cleveland Metroparks, Holden Arboretum, USDA Forest Health and Protection, and the states of Ohio, Pennsylvania, Michigan, New York, and Indiana. Matching funds include Cleveland Metroparks (\$62,000) and partners from the Lake Erie Allegheny Partnership for Biodiversity (LEAP).

Cleveland Metroparks efforts include:

- Coordinating surveys for presence/absence of BLD in OH, IN, PA and NY;
- Re-sampling long-term vegetation plots for BLD progression within and among trees:
- Establishing new study plots away from the perceived disease epicenter in NE Ohio; and
- Data analysis and reporting.

The project costs are as follows:

USDA FS \$ 86,000

Matching funds 90,000 (\$62,000 Cleveland Metroparks share)

Total Project: \$176,000

No. 18-06-084:

It was moved by Vice President Berry, seconded by Vice President Rinker and carried, to approve the authorization to enter into a grant agreement with the USDA Forest Service for ±\$86,000 as described above; to authorize and agree to obligate the funds in the amount ±\$90,000 required to satisfactorily complete the proposed project and become eligible for reimbursement under the terms and conditions of the program; and further, that the Board authorize the Chief Executive Officer to enter into agreement and execute any other documents as may be required to accept the grant; form of document(s) to be approved by Chief Legal and Ethics Officer.

Vote on the motion was as follows:

Ayes: Ms. Berry, Messrs. Moore and Rinker.

Nays: None.

ACTION ITEMS (cont.)

(i) Change Order No. 11 – Contract No. 1402 – Asian Highlands Exhibit Construction (Originating Sources: Sean E. McDermott, P.E., Chief Planning and Design Officer/Christopher W. Kuhar, Ph.D., Zoo Executive Director/Andy Simons, Project Manager/Christopher Lowe, Director of Facility Operations)

Background

On February 16, 2016 the Board awarded a Guaranteed Maximum Price (GMP) Contract to The Albert M. Higley Co. (Higley), for construction manager (at risk) services for construction of the new Red Panda / Snow Leopard Exhibit (Asian Highlands). At the July 27, 2017 meeting, the Board approved GMP 1 with the Higley which included site development items such as tree clearing, site work, drilled piers, fencing and gates, electrical improvements and allowances for a stone access drive and unsuitable soils. The Board then subsequently approved the balance of work on August 17, 2017 as GMP 2 for a total GMP amount of \$4,854,553.

Since the establishment of GMP 2, requested additions and modifications to the project have been accomplished via the change order process. To date, ten (10) change orders have been processed during the execution of the project. While the majority of change orders utilized the allowances and contingencies established in GMP 1 and GMP 2, several change orders have been approved to add scope to the project (for items such as ADA bathroom renovations and exhibit modifications). Following adoption of Change Order No. 10 at the May 17, 2018 Board meeting, the Guaranteed Maximum Price was revised to \$5,144,626.24. Also communicated at the May 17, 2018 Board meeting was the expectation for one final and subsequent change order (Change Order No. 11) for final modification and close-out items.

Change Order No. 11

During the completion of project final scope modifications, additions and betterments proved necessary for animal care, guest experience, and guest safety. The broad scope of work encompassed in Change Order No. 11 includes (but not limited to) the following:

Takin containment additions and	Additional 42" pedestrian barrier in lieu of split
modifications	rail along tufted deer and takin yards
Additional Red Panda climbing structure	Cooling cave modifications (log faces, rock
	placement)
Leopard climbing structure installation and	Grin 'N Bear Eats (former) wall railing
modifications	modifications
Cagework and galvanizing modifications	HVAC relocation in electrical room
Relocate Red Panda lighting and horn strobe	Install finish grade cedar veneer at leopard
	viewing
Additional ADA ramp railing	Additional signage post installation
Additional ADA paving	Enrichment pole hardware additions and
	modifications
Additional Leopard containment mesh along	Safety railing along leopard holding parapet
low deck	wall
Red Panda holding brick modifications	Viewing glass modifications
Final containment netting adjustments	Bird screen modifications at moon gates

ACTION ITEMS (cont.)

Change Order No. 11, in the amount of \$148,000 will revise the Guaranteed Maximum Price to \$5,292,626.24.

No. 18-06-085:

It was moved by Vice President Berry, seconded by Vice President Rinker and carried, to approve Change Order No.11 with The Albert M. Higley Co. in an amount of **\$148,000** as described above resulting in a revised, total Guaranteed Maximum Price of **\$5,292,626.24** and further, that the Board authorize the Chief Executive Officer to execute Change Order No. 11.

Vote on the motion was as follows:

Ayes: Ms. Berry, Messrs. Moore and Rinker.

Nays: None.

AWARD OF BIDS:

No. 18-06-086: It was moved by Vice President Berry, seconded by Vice President Rinker and carried, to authorize the following bid awards:

(a) Bid #6349: Parkwide Demolition Package (see page 86391);

- (b) Ohio and OSC Co-Op #6350: Various Food Purchases (see page 86393);
- (c) Ohio Co-Op #6351: Fuel and Heat Oil (see page 86394); and
- (d) Ohio Co-Op #6352: Two New Toro Reelmaster 5410-D Fairway
 Mowers and One Multi-Pro 5800-G Sprayer for
 Cleveland Metroparks Golf Courses (see page
 86395);

Vote on the motion was as follows:

Ayes: Ms. Berry, Messrs. Moore and Rinker.

Nays: None.

AWARD OF BIDS (cont.)

BID #6349 SUMMARY: PARKWIDE DEMOLITION PACKAGE

(Originating Sources: Sean E. McDermott, P.E., Chief Planning and Design Officer, Tammy Oliver, Director of Project Development)

Background:

The inventory of structures contained within the Cleveland Metroparks system is impressive, diverse and often fluctuating. Currently, there are more than 680 structures tracked on the Park District's infrastructure database. Structures within the Park District vary in history, with some being constructed by the Park District itself, some acquired, some donated and others reconstructed on or relocated to the park premises.

In recent years, as the Park District grew and protected additional lands, strategic purchases of land sometimes included homes, buildings, structures and/or other ancillary improvements. At the time of acquisition many of the structures were assigned little to no value and most were ancillary to the primary interest of protecting the land. Like performed in 2017, staff has prepared a bid package to secure pricing for the potential demolition of specific structures in the inventory.

The primary structures listed below were included in the bid package:

Bid No. 1: at 26899 Cedar Road, Beachwood, Ohio 44122

Bid No. 2: at 1891 Richmond Road, Lyndhurst, Ohio 44124

Bid No. 3: at 6675 Dunham Road, Walton Hills, Ohio 44146

Bid No. 4: at 7800 Big Creek Parkway, Middleburg Heights, Ohio 44130

Bid No. 5: at 18040 Fowles Road, Middleburg Heights, Ohio 44130

Bid No. 6: at 9878 Hillsdale Road, Brecksville, Ohio 44141

Bid No. 7: at 9617 Brecksville Road, Brecksville, Ohio 441415

Bid No. 8: at 16676 Bennet Road, North Royalton, Ohio 44133

Bid No. 9: at 669 Echo Drive, Mayfield Village, Ohio 44143

Bid No. 10: at 7006 Upper 40 Drive, Mayfield Village, Ohio 44143

Bid No. 11: at 7000 Upper 40 Drive, Mayfield Village, Ohio 44143

Bid No. 12: at 7007 Upper 40 Drive, Mayfield Village, Ohio 44143

Alternate Bid No. 1: Merkel Barn at 7006 Upper 40 Drive, Mayfield Village,

Ohio 44143 (*Listed as an un-required Alternate Bid*)

Bid Results:

On June 5, 2018 the following sealed bids were received for Bid #6349 – Park Wide Demolition Package 2018:

BID #6349										
Park Wide Demolition Package - 2018										
				Master			P	roQuality		
	B	aumann	R	enovations,		C & J		Land		B & B
Bid Items	Ente	rpises, Inc.		Inc.	C	ontractors	De	velopment	,	Wrecking
Base Bid 1 - 26899 Cedar Road, Beachwood, Ohio 44122	\$	30,000	\$	20,310	\$	19,910	\$	38,000	\$	18,900
Base Bid 2 - 1891 Richmond Road, Lyndhurst, Ohio 44124	\$	17,000	\$	17,860	\$	19,722	\$	18,000	\$	29,700
Base Bid 3 - 6675 Dunham Road, Walton Hills, Ohio 44146	\$	15,800	\$	18,560	\$	29,408	\$	48,000	\$	37,600
Base Bid 4 - 7800 Big Creek Parkway, Middleburg Heights, Ohio 44130	\$	13,780	\$	19,230	\$	17,308	\$	35,000	\$	29,600
Base Bid 5 - 18040 Fowles Road, Middleburg Heights, Ohio 44130	\$	19,200	\$	6,000	\$	10,814	\$	16,000	\$	6,400
Base Bid 6 - 9878 Hillsdale Road, Brecksville, Ohio 44141	\$	15,700	\$	15,180	\$	29,100	\$	16,000	\$	26,970
Base Bid 7 - 9617 Brecksville Road, Brecksville, Ohio 44141	\$	32,000	\$	22,280	\$	21,712	\$	26,000	\$	27,300
Base Bid 8 - 16676 Bennet Road, North Royalton, Ohio 44133	\$	45,700	\$	58,500	\$	50,954	\$	50,000	\$	77,400
Base Bid 9 - 669 Echo Drive, Mayfield Village, Ohio 44143	\$	16,500	\$	4,070	\$	10,519	\$	18,000	\$	10,700
Base Bid 10 - 7006 Upper 40 Drive, Mayfield Village, Ohio 44143	\$	21,000	\$	19,830	\$	29,997	\$	37,000	\$	23,700
Base Bid 11 - 7000 Upper 40 Drive, Mayfield Village, Ohio 44143	\$	17,200	\$	34,060	\$	40,293	\$	28,000	\$	26,700
Base Bid 12 - 7007 Upper 40 Drive, Mayfield Village, Ohio 44143	\$	17,200	\$	32,870	\$	47,108	\$	24,000	\$	48,700
Base Bid 1-12 Total	\$	261,080	\$	268,750	\$	326,845	\$	354,000	\$	363,670
Alt No. 1 - Merkel Barn at 7006 Upper 40 Drive, Mayfield Village, Ohio 44143	\$	28,500		No Bid	\$	91,000	\$	146,000		No Bid
Engineer's Estimate - \$390,000										

AWARD OF BIDS (cont.)

Bid Analysis:

Following the receipt of bids, staff performed a review and recommends the acceptance and award of Bid Nos. 1 through 12 and Bid Alternate No. 1 for the Park Wide Demolition Package 2018 to Baumann Enterprises, Inc. of North Royalton, Ohio. Baumann Enterprises, Inc. is a well-established demolition contractor in northeast Ohio and has successfully performed similar projects in the area for the Greater Cleveland Regional Transit Authority, City of Cleveland and the Cuyahoga County Land Bank.

RECOMMENDED ACTION:

That the Board authorize the Chief Executive Officer to enter into a contract with **Baumann**Enterprises, Inc. as the lowest and best bidder for Bid #6349 – Park Wide Demolition

Package 2018, Bid Nos. 1 through 12 and Bid Alternate No. 1, in the amount not to exceed \$289,580. In the event that the bidder cannot satisfy the bid the award will be given to the next successive bidder who the Board, in its discretion, has reflected in the minutes as being the next lower and best bidder who can satisfy the bid. The difference in cost and all related costs to the difference will be assumed by the original bidder and/or surety. Form of the contract to be approved by the Chief Legal and Ethics Officer.

AWARD OF BIDS (cont.)

OHIO AND OSC CO-OP #6350 SUMMARY: VARIOUS FOOD PURCHASES with Sysco

and Gordon Food Marketplace (GFS) to be supplied on an "as needed" basis to various locations throughout Cleveland Metroparks for a one (1) year period from July 1, 2018 through June 30, 2019

---- HIGHLIGHTS AT A GLANCE ----

2017/2018 Expenditure = \$315,000.00

2018/2019 Estimate = \$350,000.00

Since 2014 Cleveland Metroparks purchased various food items (frozen, snack, pre-packaged, pre-cooked items, canned goods, grocery, etc.) for restaurants and concessions throughout the Park District including but not limited to: Merwin's Wharf, E. 55th Restaurant, Emerald Necklace Marina, various golf courses, The Chalet, Zoo, etc. from Ohio Schools Council (OSC) cooperative agreement.

Since 2017 Sysco is no longer offered via the OSC cooperative, however, Sysco is part of the State of Ohio cooperative agreement. Cleveland Metroparks staff recommends leveraging the OSC Series 500 cooperative and State of Ohio cooperative contract number OT903914 for the time period of July 1, 2018 through June 30, 2019.

RECOMMENDED ACTION:

That the Board authorize the award for State of Ohio and OSC Co-Op #6350 to Sysco, and Gordon Food Marketplace (GFS) for the purchase of various snack and food items on an "as needed" basis for a one-year period for various locations throughout Cleveland Metroparks beginning July 1, 2018 through June 30, 2019, **for a total cost not to exceed \$350,000**, in full cooperation with State of Ohio Contract number OT903914 and Ohio Schools Council Series 500. In the event the log of consumption approaches 90% of the estimate, an action item will be presented to the Board requesting an increase.

AWARD OF BIDS (cont.)

OHIO CO-OP #6351 SUMMARY:

FUEL AND HEAT OIL to be supplied on an "as needed" basis to various locations throughout Cleveland Metroparks for a one (1) year period beginning July 1, 2018 through June 30, 2019

HIGHLIGHTS AT A GLANCE
07/01/2017 - 06/30/2018
Expenditure = $$800,000$
07/01/2018 - 06/30/2019
Estimate = \$850,000

Cleveland Metroparks purchased fuel and heat oil for various vehicles and equipment throughout the Park District from July 1, 2017 through June 30, 2018 from Ports Petroleum Company Inc., through the State of Ohio Cooperative Purchasing Program, contract renewal number RS903113. Cleveland Metroparks staff recommends leveraging the State of Ohio cooperative once again for the time period of July 1, 2018 through June 30, 2019. Usage of the State Cooperative pricing last year proved to be a valid choice as the static differential that is added to the index-driven per gallon price kept costs at or below market in most cases. The table below indicates the fuel types the Park District intends to utilize.

- FUEL TYPE -
87 Unleaded Transport
87 Unleaded Tank wagon
Premium Diesel Clear and Dyed Tank wagon
#2 Heat Oil Tank wagon

NOTE: At the time of this agenda's publication, the State of Ohio had yet to select/award Ohio Contract Number RS900619 which will go into effect beginning July 1, 2018. Cleveland Metroparks next Board meeting is scheduled for July 19, 2018 which would leave the Park District without a fuel supplier for 19 days. It is the recommendation of the Procurement Director and Chief Financial Officer that the Board accept State Contract Number RS900619 conditionally (until the awarded vendor is declared by the state) so that the flow of goods and services is uninterrupted to Cleveland Metroparks and the patrons it serves.

RECOMMENDED ACTION:

That the Board authorize the award for Ohio Co-Op #6351 to a supplier to be announced and confirmed at the Board meeting of July 19, 2018 for the purchase of fuels and heat oil on an "as needed" basis for a one-year period to various locations throughout Cleveland Metroparks beginning July 1, 2018 through June 30, 2019, at the unit prices noted in the Daily OPIS Summary for a total cost **not to exceed \$850,000**, in full cooperation with State of Ohio Contract Number RS900619. In the event the log of consumption approaches 90% of the estimate, an action item will be presented to the Board requesting an increase.

AWARD OF BIDS (cont.)

OHIO CO-OP #6352 SUMMARY: TWO (2) NEW TORO REELMASTER 5410-D FAIRWAY MOWERS AND ONE (1) MULTI PRO 5800-G SPRAYER FOR CLEVELAND

5800-G SPRAYER FOR CLEVELAND METROPARKS GOLF COURSES

ITEMS	(2) Toro Reelmaster 5410-D 36.8 hp tier 4-compliant diesel with factory installed ROPS and (1) Multi Pro 5800-G Sprayer.
DESIGNATION	Two (2) Fairway Mowers for Seneca GC (5131803-574006 (\$111,207.86)) One (1) Sprayer for Sleepy Hollow GC (4031603-574001 (\$43,705.97))
TOTAL ORDER	\$154,913.83
DESCRIPTION	Units will be equipped with all standard equipment, additional accessories and standard warranty as per quote dated 5/2/18, in full cooperation with State of Ohio Contract Number 800261.

RECOMMENDED ACTION:

That the Board approve the purchase of **Two (2) New Toro Reelmaster 5410-D Fairway Mowers and One (1) Multi Pro 5800-G Sprayer** as per Ohio Co-Op #6352, equipped as specified in the above summary, from **Century Equipment for a total cost of \$154,913.83** in full utilization of the Ohio Cooperative Purchasing Program, Contract Number 800261.

SERVICES (\$10,000 - \$50,000) ACQUIRED SINCE LAST BOARD MEETING (Presented 06/19/18)

Cleveland Metroparks By-Laws, Article 5 (Procurement), Section 4 (a), as revised and approved by the Board of Park Commissioners on January 10, 2013, "The CEO is authorized to enter into contracts and contract amendments for construction, change orders, and to purchase equipment, goods and services, and real estate, without prior approval of the Board in each instance, if the cost of the contract or contract amendment, for any single project, or the amount of the purchase, does not exceed \$50,000. Any contracts where the cost exceeds \$10,000 or any purchase where the amount exceeds \$10,000, and approved by the CEO, shall be reported to the Board at its next regularly scheduled meeting following the execution of said contract or said purchase," the following is provided:

REF. NO. / ITEM – SERVICE	VENDOR	<u>COST</u>	PROCEDURE
Drywall and lay-in ceiling at Planning and Design Renovation.	International Interiors, Inc.	\$13,173.00	(7)
Astorhurst Land Company bill of sale to Cleveland Metroparks.	Surety Title Agency, Inc.	\$17,500.00	(5)
Glove recycling program.	MG Scientific	\$10,002.79	(7)
Bedding for zoo animals.	Centerra Co-Op	\$37,113.00	(7)
Three 16 x 6' box culverts, various replacements within park district.	Lindsay Precast Products	\$13,353.22	(7)
Native plant material for the Watershed Stewardship Center.	Woody Warehouse	\$24,452.50 <u>2,100.00</u> \$26,552.50	(7)
Hustler Super Z HD Mower for Euclid Creek/East Shores.	Baker Vehicle Systems Inc.	\$11,482.00	(2)
New furniture and workstations for Planning and Engineering Dept. Renovation Project.	Ohio Desk	\$48,399.87	(2)
One (1) New 2018 Dodge Caravan.	Haasz Automall of Ravenna	\$22,576.50	(2)
Rental of three (3) 20x40 white party frame tents and nine (9) party white walls for Asian Lantern Festival for a three (3) month period from June 12, 2018 – September 13, 2018.	Aable Rental Company	\$10,075.00	(7)

SERVICES (\$10,000 - \$50,000) ACQUIRED (cont.)

REF. NO. / ITEM – SERVICE	<u>VENDOR</u>	COST	PROCEDURE
Port security grant for underwater security vehicle.	Ocean Innovations	\$19,143.00	(3)
One John Deere XUV825.	Shearer Equipment, Inc.	\$13,814.76	(2)
Framing materials at Brecksville Nature Center project.	Carter Lumber	\$10,252.44	(7)
Signage and seating for the Towpath Extension.	Midwest Railway Preservation Society, Inc.	\$14,000.00	(3)
Improve quality of open drone map.	Masseranolabs, LLC	\$14,000.00	(3)
Bags of ice for resale at Marinas.	Olmsted Ice	\$14,000.00	(7)
Stanchions for use at the zoo.	Boulevard Supply, LLC	\$13,647.00	(7)
Topsoil, planting mix, etc. for June 16, 2018 through June 15,2019.	Kurtz Brother	\$50,000.00	(7)
Additions to design work for the Mandel Foundation Welcome Pavilion including field visits and modifications detailing related work.	Osborne Engineering Company	\$12,700.00 <u>4,400.00</u> \$17,100.00	(5)
Compensation for construction phase services / construction administration for Euclid Beach Pier.	KS Associates, Inc.	\$251,544.50 \$ 4,745.95 \$256,290.45	(5)

======= KEY TO TERMS =========

^{(1) &}quot;BID" – Formal bid invitations sent and advertised in *The Plain Dealer* 15 days preceding the bid opening.

^{(2) &}quot;COOPERATIVE" - Purchased through cooperative purchasing programs i.e. - State of Ohio, US Communities, etc.

^{(3) &}quot;SOLE SOURCE" – Purchased from one source as competitive alternatives are not available.

^{(4) &}quot;PROPRIETARY" – Merchandise purchased for resale directly from the brand's manufacturer.

^{(5) &}quot;PROFESSIONAL SERVICE" – Services of an accountant, architect, attorney at law, physician, professional engineer, construction project manager, consultant, surveyor or appraiser as outlined under Article 5, Sections 1-4 of the Board By Laws and defined by ORC 307.86.

^{(6) &}quot;COMPETITIVE QUOTE (up to \$10,000)" – Originally estimated \$10,000 or less, quoted by three vendors.

^{(7) &}quot;COMPETITIVE QUOTE (over \$10,000 to \$50,000)" – Chosen through the accumulation of three written quotes.

CONSTRUCTION CHANGE ORDERS OR AMENDMENTS TO PROFESSIONAL SERVICE CONTRACTS (06/19/18)

Pursuant to Cleveland Metroparks By-Laws, Article 5 (Procurement), Section 4 (b) and (c), as revised and approved by the Board of Park Commissioners on January 10, 2013, "...the CEO is not authorized to enter into any change orders to construction contracts, without prior approval of the Board in each instance, except that the CEO is authorized to enter into change orders to construction contracts, without prior approval of the Board in each instance, where the additional cost is less than THE LESSER OF: (i) \$50,000, or (ii) ten percent (10%) of the cost of the contract. Each change order by the CEO under this Article shall be reported to the Board at the next meeting of the Board following the execution of said change order."

(c). "Amendment to Professional Service Contract. For professional service contracts greater than \$50,000, the CEO is not authorized to enter into any amendment to professional services or other special services agreement, without prior approval of the Board in each instance, except that the CEO is authorized to enter into amendments to professional services and other special services agreements for additional fees, without prior approval by the Board in each instance, where the additional fees for the agreement by the CEO pursuant to this Section, aggregate less than THE LESSER OF: (i) \$50,000, or (ii) ten percent (10%) of the cost of the agreement. Each amendment by the CEO under this Section shall be reported to the Board at the next meeting of the Board following the execution of said amendment.", the following is provided:

<u>Contract</u>	<u>Item/Service</u>	<u>Vendor</u>	Change Order or
			<u>Amendment</u>
Welcome Pavilion/Gorilla \$1,043,314.00 Revised Contract Amount: Change order #3, Adds \$26,646.42 Total revised to \$1,069,960.42	Addition of topsoil to scope, trim between purlins, bird spikes, steel – masonry closure strip and low strength mortar (LSM) under pavers	Regency Construction Services, Inc.	Change Order No. 3
Lakefront and Euclid Creek \$320,494.74 Revised Contract Amount: Change order #3, Adds \$18,721.88 Total revised to \$339,216.62	Additional work at Wildwood and Upper Edgewater including new motherboard. New control panel install at Intercity Yacht Club and pump install at Wildwood.	Nerone and Sons, Inc.	Change Order No. 3

AWARD OF BIDS; CONSTRUCTION CHANGE ORDERS; STATUS RE: CAPITAL PROJECTS.

The following were presented to the Board for award/acknowledgment: bid tabulations, as shown on pages <u>86390</u> through <u>86395</u>; \$10,000 to \$50,000 purchased items/services report, pages <u>86396</u> through <u>86397</u>; and construction change orders, page <u>86398</u>.

APPROVAL OF VOUCHERS AND PAYROLL.

No. 18-06-075: It was moved by Vice President Berry, seconded by Vice President Rinker

and carried, to approve payroll and vouchers, employee withholding taxes,

and ADP payroll, as identified on pages 86425 to 86632.

Vote on the motion was as follows:

Ayes: Ms. Berry, Messrs. Moore and Rinker.

Nays: None.

PUBLIC COMMENTS.

Public comments were made by Mr. John Davis, Mr. Rory Ball, and Ms. Marty Lesher. All such comments can be heard in their entirety by accessing the "About" section of Cleveland Metroparks website at https://clevelandmetroparks.com/about/cleveland-metroparks-organization/boards-of-park-commissioners.

INFORMATION/BRIEFING ITEMS/POLICY.

a. Chief Executive Officer's Employee Guests

(Originating Source: Brian M. Zimmerman, Chief Executive Officer)

Katie M. McVoy, Assistant Legal Counsel

Katie McVoy came to Cleveland Metroparks in January of this year after having spent the last 10 years working for two of Cleveland's largest and most prestigious law firms, Baker Hostetler and Jones Day. Katie became a successful corporate attorney gaining a wealth of experience as she first-chaired a trial, wrote briefs, argued motions, prepared and defended witnesses, negotiated with opposing counsel, drafted agreements, counseled clients, and worked with government agencies. Although Katie had a very successful career while working for those law firms, she had a strong desire to spend more time with her family. Her experience and fondness of nature and animals made her a great fit for her part-time position at Cleveland Metroparks, and she has very quickly become a valuable member of the "Legal Team." Katie holds a law degree from Notre Dame Law School, *Summa Cum Laude*, as well as a B.A. in Philosophy and Theater, *Summa Cum Laude*, from Saint Mary's College, Notre Dame.

<u>INFORMATION/BRIEFING ITEMS/POLICY</u> (cont.)

<u>Joshua J. Philipps, Natural Resources Area Manager – East Side Reservations</u>

Josh Philipps joined Cleveland Metroparks in December 2017 as the Natural Resources Area Manager for our East side reservations – Euclid Creek, Acacia, North and South Chagrin. Prior to joining the Natural Resources Division, Josh worked for Medina County Park District as the Natural Resource Technician where he handled nuisance wildlife, controlled invasive plants, conducted various animal surveys, maintained trails and hazard trees, completed prescribed burns, managed meadows and propagated native plants. Josh has supervised an AmeriCorps crew on invasive plant management throughout Geauga, Cuyahoga, Summit and Portage counties. Josh also brings a wealth of experience from around the country, including Colorado, Florida and Alaska. He holds a Bachelor of Science in Wildlife and Conservation Biology from Ohio University.

b. RainForest Condition Assessment - Cleveland Metroparks Zoo

(Originating Sources: Sean E. McDermott, P.E., Chief Planning and Design Officer/Christopher W. Kuhar, Ph.D., Zoo Executive Director/Christopher Widdowson, Architect)

The RainForest at Cleveland Metroparks Zoo remains one of the most popular exhibits among those at the Zoo and houses over 10,000 plants and 600 animals. Opened to much acclaim in 1992, the RainForest has proven a destination for families and tourists in its unique two-acre, two-level habitat. The operation and use of the RainForest relies upon a unique and complex HVAC system that is responsible for maintaining high minimum temperatures with high relative humidity. Furthermore, the second level features nose to nose views of Bornean Orangutans in an expansive space capped with a landmark geodesic dome.

In order to properly plan for future needs, staff would like to undertake a holistic condition assessment of the RainForest. The assessment, to be performed by a professional services firm, will analyze the condition of all major building systems and components, with a concentration on the HVAC system and geodesic dome. Once complete, the assessment can inform decisions on the needs and priorities related to maintenance and upgrades at the RainForest.

c. Brecksville Stables Pilot Program: Concession Agreement-Classical Attraction Dressage Society (CADS)

(Originating Source: Joseph V. Roszak, Chief Operating Officer)

Joseph Roszak will give a brief update on a pilot program-concession agreement that is being discussed for implementation in late Summer 2018. Staff have been working hard to find an appropriate next use for the Brecksville Stables since the last concessionaire agreement ended. We believe this pilot program will showcase what will be a win for Cleveland Metroparks, CADS, and the horse riding community.

<u>INFORMATION/BRIEFING ITEMS/POLICY</u> (cont.)

d. A Closer Look at Youth Outdoors

(Originating Sources: Joseph V. Roszak, Chief Operating Officer/Wendy Weirich, Director of Outdoor Experiences)

Youth Outdoors Manager John Rode will give an overview of our partnership program with the City of Cleveland, The Ohio State University and 4-H. This nearly two decades old youth adventure program has been providing monthly outings for youth in city recreation centers, youth groups in faith-based organizations, Boys and Girls Clubs and other organizations for youngsters.

e. Cleveland Metroparks Pilot Health Intervention Overview

(Originating Sources: Trishna Desai, Info Tech Business Analyst/Anthony Joy, Chief Information Officer)

In partnership with Kent State University, a pilot research intervention assessing the health benefits of exercising in green vs. urban spaces launches in late June of 2018. Individuals enrolled in the MetroHealth STRIDES weight-loss program will participate in 8 weekly walking sessions in reservations and urban sidewalks in the Broadway and Strongsville areas. Blood pressure, mood, heart rate, salivary cortisol, and self-esteem will be measured before and after each session and compared between the groups to determine any significant health impacts.

DATE OF NEXT MEETING.

The next Regular Meeting of the Board of Park Commissioners was scheduled by the Board for Thursday, July 19, 2018, 8:00 a.m. at the Board's office, 4101 Fulton Parkway, Cleveland, Ohio.

ADJOURNMENT TO EXECUTIVE SESSION.

No. 18-06-087:

At 9:34 a.m., upon motion by Vice President Berry, seconded by Vice President Rinker and carried, the meeting adjourned to an Executive Session for the purpose of discussing the Acquisition/Purchase of Real Property and a Personnel (Employment) Matter, as stated by Sr. Assistant Legal Counsel, Kyle G. Baker.

Vote on the motion was as follows:

Aye: Ms. Berry Aye: Mr. Rinker Aye: Mr. Moore Nays: None.

No action was taken as a result of the Executive Session.

ADJOURNMENT.

Secretary.

No. 18-06-088:	There being no further matters to come before the Board, upon motion by Vice President Berry, seconded by Vice President Rinker, and carried, President Moore adjourned the meeting at 10:51 a.m.					
	Vote on the motion was as follows:					
	Ayes: Ms. Berry, Messrs. Moore and Rinker. Nays: None.					
	President.					
Attest:						

JUNE 19, 2018

Cleveland Metroparks Financial Performance 5/31/2018

	2017 YTD Actual	2017 Annual Budget	2017 YTD % of Budget Used	2018 YTD Actual	2018 Annual Budget	2018 Remaining Budget	2018 YTD % of Budget Used
Revenues:							
Property Tax	40,771,856	74,233,000	54.9%	43,699,771	75,283,000	31,583,229	58.0%
Local Gov't, Donations, Gifts, Grants	3,223,843	24,589,603	13.1%	2,827,297	23,044,577	20,217,279	12.3%
Interest Income	94,270	225,000	41.9%	112,679	225,000	112,321	50.1%
Charges for Services	7,045,038	26,250,411	26.8%	6,999,966	27,367,062	20,367,096	25.6%
Damages and Fines	37,238	140,192	26.6%	50,020	93,768	43,748	53.3%
Self-Funded	3,634,402	9,761,000	37.2%	3,853,457	9,739,879	5,886,422	39.6%
Total Revenues	54,806,647	135,199,206	40.5%	57,543,190	135,753,286	78,210,096	42.4%
Operating Expenditures:							
Salaries and Benefits	23,009,752	57,830,683	39.8%	23,890,396	67,147,279	43,256,883	35.6%
Contractual Services	2,135,926	13,975,092	15.3%	2,524,540	7,753,060	5,228,520	32.6%
Operations	7,114,472	25,899,670	27.5%	7,390,742	26,326,003	18,935,261	28.1%
Self-Funded	2,633,803	7,864,927	33.5%	2,365,633	8,122,252	5,756,619	29.1%
Operating Expenditures	34,893,953	105,570,372	33.1%	36,171,311	109,348,594	73,177,283	33.1%
Operating Results - Surplus/(Subsidy)	19,912,694	29,628,835	67.2%	21,371,879	26,404,692	5,032,813	80.9%
Capital Expenditures:							
Capital Project Labor	_	876,945	0.0%	390,278	1,075,000	684,722	36.3%
Capital Material	1,610,936	6,823,381	23.6%	761,046	5,766,393	5,005,347	13.2%
Capital Contracts	4,735,067	36,795,011	12.9%	6,473,173	33,832,292	27,359,119	19.1%
Capital Equipment	1,022,703	2,767,725	37.0%	1,222,812	3,083,173	1,860,361	39.7%
Animal Acquisition	20,802	88,467	23.5%	12,676	77,100	64,424	16.4%
Land Acquisition	612,005	1,982,543	30.9%	2,177,408	4,198,181	2,020,773	51.9%
Capital Expenditures	8,001,512	49,334,071	16.2%	11,037,391	48,032,139	36,994,748	23.0%

Cleveland Metroparks Golf Operations 5/31/2018

3,02,12020	2017 YTD Actual	2017 Annual Budget	2017 YTD % of Budget Used	2018 YTD Actual	2018 Annual Budget	2018 Remaining Budget	2018 YTD % of Budget Used
Operating Revenues:							
Driving Range/Practice Tee	100,274	304,786	32.9%	93,164	334,800	241,636	27.8%
Equipment Rentals	205,734	1,476,430	13.9%	257,983	1,533,158	1,275,175	16.8%
Food Service	169,345	751,000	22.5%	209,371	917,650	708,279	22.8%
Greens Fees	630,542	3,330,279	18.9%	588,589	3,285,241	2,696,652	17.9%
Merchandise Sales	76,110	382,285	19.9%	81,021	370,500	289,479	21.9%
Professional Services	38,387	128,102	30.0%	97,586	118,423	20,837	82.4%
Other Golf Revenue	173,136	421,554	41.1%	184,549	306,430	121,881	60.2%
Total Revenues	1,393,528	6,794,436	20.5%	1,512,263	6,866,202	5,353,939	22.0%
Operating Expenditures:							
Salaries and Benefits	1,277,038	3,936,501	32.4%	1,204,442	4,106,122	2,901,680	29.3%
Contractual Services	9,519	61,709	15.4%	7,305	58,319	51,014	12.5%
Operations	613,515	2,715,799	22.6%	676,418	2,751,975	2,075,557	24.6%
Utilities	131,835	517,542	25.5%	129,769	532,236	402,468	24.4%
Operating Expenses	481,680	2,198,257	21.9%	546,649	2,219,739	1,673,089	24.6%
Total Operating Expenditures	1,900,072	6,714,009	28.3%	1,888,164	6,916,416	5,028,252	27.3%
Operating Results - Surplus/(Subsidy)	(506,544)	80,427	-729.8%	(375,902)	(50,214)	325,688	-748.6%
Capital Expenditures:							
Capital Labor	-	-	0.0%	83,112	400,000	316,888	20.8%
Capital Material	16,931	952,400	1.8%	90,293	699,139	608,846	12.9%
Capital Contracts	191,929	1,486,677	12.9%	45,905	1,118,187	1,072,283	4.1%
Capital Equipment	389,026	697,663	55.8%	425,597	646,473	220,876	65.8%
Total Capital Expenditures	597,887	3,136,740	19.1%	644,906	2,863,799	2,218,892	22.5%
Net Surplus/(Subsidy)	(1,104,431)	(3,056,313)	36.1%	(1,020,808)	(2,914,013)	(1,893,205)	35.0%

JUNE 19, 2018

Cleveland Metroparks Golf Operations by Location 5/31/2018

Big Met (18)		et (18)	Little Met (9)		Mastick Woods (9)		Manakiki (18)		Sleepy Ho	llow (18)
	2017	2018	2017	2018	2017	2018	2017	2018	2017	2018
Operating Revenues:			Ι							
Driving Range/Practice Tee	-	-	-	-	-	-	552	396	31,204	27,127
Equipment Rentals	43,448	52,295	12,313	14,294	7,417	5,946	36,081	46,006	42,220	45,596
Food Service	49,457	50,029	4,094	5,327	2,490	1,991	22,905	31,595	56,761	73,924
Greens Fees	138,612	120,236	30,757	29,598	23,922	19,717	110,382	111,395	132,132	109,024
Merchandise Sales	15,157	17,650	3,324	3,336	2,576	2,542	11,967	12,804	17,959	18,929
Professional Services	410	263	-	-	745	6,554	370	5,275	5,197	8,326
Other Golf Revenue	12,505	19,544	4,604	3,380	8,480	2,462	10,749	14,043	14,483	33,015
Operating Revenues	259,589	260,016	55,092	55,934	45,630	39,211	193,006	221,513	299,956	315,940
Operating Expenditures:										
Salaries and Benefits	198,018	179,522	35,718	48,021	42,121	33,122	161,644	163,476	185,820	205,969
Contractual Services	1,207	1,953	826	39	193	158	458	386	4,150	2,753
Operations	89,142	114,671	29,727	34,853	29,632	23,726	102,769	107,620	165,733	141,018
Utilities	13,396	15,263	8,875	12,387	14,523	5,748	33,564	28,947	22,986	18,559
Operating Expenses	75,746	99,407	20,852	22,466	15,109	17,978	69,205	78,672	142,748	122,458
Operating Expenditures	288,368	296,145	66,270	82,913	71,946	57,006	264,871	271,481	355,703	349,739
Operating Surplus/(Subsidy)	(28,778)	(36,130)	(11,179)	(26,979)	(26,316)	(17,795)	(71,865)	(49,968)	(55,747)	(33,799)
Capital Expenditures:	(- / - /	(==, ==,	() - /	(- / /	(-//	() /	(),	(- / /	(, ,	(==, ==,
In-House Capital Labor	_	- 1	- 1	_	- 1	- 1		_		2,125
Capital Material	_	13,961	_	_	_	_	4,228	4,395	3,180	313
Capital Contracts	_	18,073	_	_	_	_	53,839	17,513	6,608	515
Capital Equipment	-	18,073	-	_	-	-	389,026	17,513	0,008	316,875
	- 1	32.034		-	-		447,094	21,908	9,787	319,312
Capital Expenditures		- ,	(11,179)							
Net Surplus/(Subsidy)	(28,778)	(68,163)	(11.1/9)	(26,979)	(26,316)	(17,795)	(518,958)	(71,876)	(65,534)	(353,112)
1101 ou. p. 407 (ou. ou. 47)	(==)/	(00)=00)	(/ -/	(- / /	(,)	(,,				, , ,
									Tot	
, (,	Shawnee	Hills (27)	Washingto	n Park (9)	Seneca	a (27)	Golf A	Admin	Tot	al
									Tot 2017	
Operating Revenues:	Shawnee 2017	Hills (27) 2018	Washingto 2017	n Park (9) 2018	Seneca 2017	a (27) 2018	Golf A	Admin 2018	2017	al 2018
Operating Revenues: Driving Range/Practice Tee	Shawnee 2017 23,301	Hills (27) 2018 20,275	Washingto 2017 43,640	n Park (9) 2018 44,001	Seneca 2017 1,577	a (27) 2018	Golf A	Admin	2017 100,274	al 2018
Operating Revenues: Driving Range/Practice Tee Equipment Rentals	Shawnee 2017 23,301 33,336	Hills (27) 2018 20,275 47,220	Washingto 2017 43,640 4,688	n Park (9) 2018 44,001 4,592	Seneca 2017 1,577 26,231	2018 1,365 42,035	Golf A	Admin 2018	2017 100,274 205,734	al 2018 93,164 257,983
Operating Revenues: Driving Range/Practice Tee Equipment Rentals Food Service	Shawnee 2017 23,301 33,336 17,039	Hills (27) 2018 20,275 47,220 21,710	Washingto 2017 43,640 4,688 4,299	n Park (9) 2018 44,001 4,592 3,967	Seneca 2017 1,577 26,231 12,301	1,365 42,035 20,710	Golf A	Admin 2018	2017 100,274 205,734 169,345	al 2018 93,164 257,983 209,371
Operating Revenues: Driving Range/Practice Tee Equipment Rentals Food Service Greens Fees	Shawnee 2017 23,301 33,336 17,039 96,296	Hills (27) 2018 20,275 47,220 21,710 93,429	Washingto 2017 43,640 4,688 4,299 24,145	44,001 4,592 3,967 18,671	Seneca 2017 1,577 26,231 12,301 74,295	1,365 42,035 20,710 86,521	Golf # 2017	Admin 2018	2017 100,274 205,734 169,345 630,542	al 2018 2018 93,164 257,983 209,371 588,589
Operating Revenues: Driving Range/Practice Tee Equipment Rentals Food Service Greens Fees Merchandise Sales	Shawnee 2017 23,301 33,336 17,039 96,296 10,641	Hills (27) 2018 20,275 47,220 21,710 93,429 12,059	Washingto 2017 43,640 4,688 4,299 24,145 4,031	n Park (9) 2018 44,001 4,592 3,967 18,671 5,046	Seneca 2017 1,577 26,231 12,301 74,295 5,096	2018 2018 1,365 42,035 20,710 86,521 8,656	Golf A	Admin 2018	2017 100,274 205,734 169,345 630,542 76,110	al 2018 2018 93,164 257,983 209,371 588,589 81,021
Operating Revenues: Driving Range/Practice Tee Equipment Rentals Food Service Greens Fees Merchandise Sales Professional Services	Shawnee 2017 23,301 33,336 17,039 96,296 10,641 21,675	Hills (27) 2018 20,275 47,220 21,710 93,429 12,059 24,076	Washingto 2017 43,640 4,688 4,299 24,145 4,031 4,475	n Park (9) 2018 44,001 4,592 3,967 18,671 5,046 22,090	Seneca 2017 1,577 26,231 12,301 74,295 5,096 5,515	2018 1,365 42,035 20,710 86,521 8,656 31,003	Golf A 2017 - - - - - 5,360	Admin 2018	2017 100,274 205,734 169,345 630,542 76,110 38,387	93,164 257,983 209,371 588,589 81,021 97,586
Operating Revenues: Driving Range/Practice Tee Equipment Rentals Food Service Greens Fees Merchandise Sales Professional Services Other Golf Revenue	Shawnee 2017 23,301 33,336 17,039 96,296 10,641 21,675 12,544	Hills (27) 2018 20,275 47,220 21,710 93,429 12,059 24,076 14,727	Washingto 2017 43,640 4,688 4,299 24,145 4,031 4,475 79,993	n Park (9) 2018 44,001 4,592 3,967 18,671 5,046 22,090 73,415	\$eneca 2017 1,577 26,231 12,301 74,295 5,096 5,515 26,303	1,365 42,035 20,710 86,521 8,656 31,003 15,314	Golf # 2017	Admin 2018 119 8,650	2017 100,274 205,734 169,345 630,542 76,110 38,387 173,136	93,164 257,983 209,371 588,589 81,021 97,586 184,549
Operating Revenues: Driving Range/Practice Tee Equipment Rentals Food Service Greens Fees Merchandise Sales Professional Services Other Golf Revenue Operating Revenues	Shawnee 2017 23,301 33,336 17,039 96,296 10,641 21,675	Hills (27) 2018 20,275 47,220 21,710 93,429 12,059 24,076	Washingto 2017 43,640 4,688 4,299 24,145 4,031 4,475	n Park (9) 2018 44,001 4,592 3,967 18,671 5,046 22,090	Seneca 2017 1,577 26,231 12,301 74,295 5,096 5,515	2018 1,365 42,035 20,710 86,521 8,656 31,003	Golf A 2017 - - - - - 5,360	Admin 2018	2017 100,274 205,734 169,345 630,542 76,110 38,387	93,164 257,983 209,371 588,589 81,021 97,586
Operating Revenues: Driving Range/Practice Tee Equipment Rentals Food Service Greens Fees Merchandise Sales Professional Services Other Golf Revenue Operating Revenues Operating Expenditures:	Shawnee 2017 23,301 33,336 17,039 96,296 10,641 21,675 12,544 214,831	Hills (27) 2018 20,275 47,220 21,710 93,429 12,059 24,076 14,727 233,494	Washingto 2017 43,640 4,688 4,299 24,145 4,031 4,475 79,993 165,270	n Park (9) 2018 44,001 4,592 3,967 18,671 5,046 22,090 73,415 171,782	\$eneca 2017 1,577 26,231 12,301 74,295 5,096 5,515 26,303 151,319	1,365 42,035 20,710 86,521 8,656 31,003 15,314 205,604	Golf A 2017 	Admin 2018	2017 100,274 205,734 169,345 630,542 76,110 38,387 173,136 1,393,528	93,164 257,983 209,371 588,589 81,021 97,586 184,549 1,512,263
Operating Revenues: Driving Range/Practice Tee Equipment Rentals Food Service Greens Fees Merchandise Sales Professional Services Other Golf Revenue Operating Revenues Operating Expenditures: Salaries and Benefits	Shawnee 2017 23,301 33,336 17,039 96,296 10,641 21,675 12,544 214,831	Hills (27) 2018 20,275 47,220 21,710 93,429 12,059 24,076 14,727 233,494	Washingto 2017 43,640 4,688 4,299 24,145 4,031 4,475 79,993 165,270	n Park (9) 2018 44,001 4,592 3,967 18,671 5,046 22,090 73,415 171,782	Seneca 2017 1,577 26,231 12,301 74,295 5,096 5,515 26,303 151,319	1,365 42,035 20,710 86,521 8,656 31,003 15,314 205,604	Golf # 2017	Admin 2018 119 8,650	2017 100,274 205,734 169,345 630,542 76,110 38,387 173,136 1,393,528 1,277,038	al 2018 93,164 257,983 209,371 588,589 81,021 97,586 184,549 1,512,263
Operating Revenues: Driving Range/Practice Tee Equipment Rentals Food Service Greens Fees Merchandise Sales Professional Services Other Golf Revenue Operating Revenues Operating Expenditures: Salaries and Benefits Contractual Services	Shawnee 2017 23,301 33,336 17,039 96,296 10,641 21,675 12,544 214,831	Hills (27) 2018 20,275 47,220 21,710 93,429 12,059 24,076 14,727 233,494	Washingto 2017 43,640 4,688 4,299 24,145 4,031 4,475 79,993 165,270 77,226 744	n Park (9) 2018 44,001 4,592 3,967 18,671 5,046 22,090 73,415 171,782	\$eneca 2017 1,577 26,231 12,301 74,295 5,096 5,515 26,303 151,319 171,458 665	1,365 42,035 20,710 86,521 8,656 31,003 15,314 205,604	Golf A 2017 	2018	2017 100,274 205,734 169,345 630,542 76,110 38,387 173,136 1,393,528 1,277,038 9,519	al 2018 93,164 257,983 209,371 588,589 81,021 97,586 184,549 1,512,263
Operating Revenues: Driving Range/Practice Tee Equipment Rentals Food Service Greens Fees Merchandise Sales Professional Services Other Golf Revenue Operating Revenues Operating Expenditures: Salaries and Benefits Contractual Services Operations	Shawnee 2017 23,301 33,336 17,039 96,296 10,641 21,675 12,544 214,831 141,969 669 71,189	Hills (27) 2018 20,275 47,220 21,710 93,429 12,059 24,076 14,727 233,494 146,807 945 93,973	Washingto 2017 43,640 4,688 4,299 24,145 4,031 4,475 79,993 165,270 77,226 744 28,331	n Park (9) 2018 44,001 4,592 3,967 18,671 5,046 22,090 73,415 171,782 78,856 285 42,559	\$eneca 2017 1,577 26,231 12,301 74,295 5,096 5,515 26,303 151,319 171,458 665 63,208	1,365 42,035 20,710 86,521 8,656 31,003 15,314 205,604	Golf A 2017 	2018 119 8,650 8,768 190,260 - 28,189	2017 100,274 205,734 169,345 630,542 76,110 38,387 173,136 1,393,528 1,277,038 9,519 613,515	al 2018 93,164 257,983 209,371 588,589 81,021 97,586 184,549 1,512,263 1,204,442 7,305 676,418
Operating Revenues: Driving Range/Practice Tee Equipment Rentals Food Service Greens Fees Merchandise Sales Professional Services Other Golf Revenue Operating Revenues Operating Expenditures: Salaries and Benefits Contractual Services Operations Utilities	Shawnee 2017 23,301 33,336 17,039 96,296 10,641 21,675 12,544 214,831 141,969 669 71,189 16,787	Hills (27) 2018 20,275 47,220 21,710 93,429 12,059 24,076 14,727 233,494 146,807 945 93,973 18,515	Washingto 2017 43,640 4,688 4,299 24,145 4,031 4,475 79,993 165,270 77,226 744 28,331 7,500	n Park (9) 2018 44,001 4,592 3,967 18,671 5,046 22,090 73,415 171,782 78,856 285 42,559 12,357	\$eneca 2017 1,577 26,231 12,301 74,295 5,096 5,515 26,303 151,319 171,458 665 63,208 13,167	1,365 42,035 20,710 86,521 8,656 31,003 15,314 205,604 158,410 787 89,808 16,578	Golf A 2017 5,360 - 3,475 8,835 263,064 608 33,784 1,037	2018 119 8,650 8,768 190,260 - 28,189 - 1,414	2017 100,274 205,734 169,345 630,542 76,110 38,387 173,136 1,393,528 1,277,038 9,519 613,515 131,835	al 2018 93,164 257,983 209,371 588,589 81,021 97,586 184,549 1,512,263 1,204,442 7,305 676,418 129,769
Operating Revenues: Driving Range/Practice Tee Equipment Rentals Food Service Greens Fees Merchandise Sales Professional Services Other Golf Revenue Operating Revenues Operating Expenditures: Salaries and Benefits Contractual Services Operations Utilities Operating Expenses	Shawnee 2017 23,301 33,336 17,039 96,296 10,641 21,675 12,544 214,831 141,969 669 71,189 16,787 54,401	Hills (27) 2018 20,275 47,220 21,710 93,429 12,059 24,076 14,727 233,494 146,807 945 93,973 18,515 75,459	Washingto 2017 43,640 4,688 4,299 24,145 4,031 4,475 79,993 165,270 77,226 744 28,331 7,500 20,831	n Park (9) 2018 44,001 4,592 3,967 18,671 5,046 22,090 73,415 171,782 78,856 285 42,559 12,357 30,202	\$eneca 2017 1,577 26,231 12,301 74,295 5,096 5,515 26,303 151,319 171,458 665 63,208 13,167 50,041	1,365 42,035 20,710 86,521 8,656 31,003 15,314 205,604 158,410 787 89,808 16,578 73,231	Golf A 2017 5,360 - 3,475 8,835 263,064 608 33,784 1,037 32,746	Admin 2018 119 8,650 8,768 190,260 28,189 1,414 26,775	2017 100,274 205,734 169,345 630,542 76,110 38,387 173,136 1,393,528 1,277,038 9,519 613,515 131,835 481,680	93,164 257,983 209,371 588,589 81,021 97,586 184,549 1,512,263 1,204,442 7,305 676,418 129,769 546,649
Operating Revenues: Driving Range/Practice Tee Equipment Rentals Food Service Greens Fees Merchandise Sales Professional Services Other Golf Revenue Operating Revenues Salaries and Benefits Contractual Services Operations Utilities Operating Expenses Operating Expenses Operating Expenses	Shawnee 2017 23,301 33,336 17,039 96,296 10,641 21,675 12,544 214,831 141,969 669 71,189 16,787 54,401 213,827	Hills (27) 2018 20,275 47,220 21,710 93,429 12,059 24,076 14,727 233,494 146,807 945 93,973 18,515 75,459 241,726	Washingto 2017 43,640 4,688 4,299 24,145 4,031 4,475 79,993 165,270 77,226 744 28,331 7,500 20,831 106,301	n Park (9) 2018 44,001 4,592 3,967 18,671 5,046 22,090 73,415 171,782 78,856 285 42,559 12,357 30,202 121,700	\$eneca 2017 1,577 26,231 12,301 74,295 5,096 5,515 26,303 151,319 171,458 665 63,208 13,167 50,041 235,331	1,365 42,035 20,710 86,521 8,656 31,003 15,314 205,604 158,410 787 89,808 16,578 73,231 249,004	Golf # 2017	2018	100,274 205,734 169,345 630,542 76,110 38,387 173,136 1,393,528 1,277,038 9,519 613,515 131,835 481,680 1,900,072	al 2018 93,164 257,983 209,371 588,589 81,021 97,586 184,549 1,512,263 1,204,442 7,305 676,418 129,769 546,649 1,888,164
Operating Revenues: Driving Range/Practice Tee Equipment Rentals Food Service Greens Fees Merchandise Sales Professional Services Other Golf Revenue Operating Revenues Operating Expenditures: Salaries and Benefits Contractual Services Operations Utilities Operating Expenses Operating Expenses Operating Expenditures Operating Expenses Operating Expenditures	Shawnee 2017 23,301 33,336 17,039 96,296 10,641 21,675 12,544 214,831 141,969 669 71,189 16,787 54,401	Hills (27) 2018 20,275 47,220 21,710 93,429 12,059 24,076 14,727 233,494 146,807 945 93,973 18,515 75,459	Washingto 2017 43,640 4,688 4,299 24,145 4,031 4,475 79,993 165,270 77,226 744 28,331 7,500 20,831	n Park (9) 2018 44,001 4,592 3,967 18,671 5,046 22,090 73,415 171,782 78,856 285 42,559 12,357 30,202	\$eneca 2017 1,577 26,231 12,301 74,295 5,096 5,515 26,303 151,319 171,458 665 63,208 13,167 50,041	1,365 42,035 20,710 86,521 8,656 31,003 15,314 205,604 158,410 787 89,808 16,578 73,231	Golf A 2017 5,360 - 3,475 8,835 263,064 608 33,784 1,037 32,746	Admin 2018 119 8,650 8,768 190,260 28,189 1,414 26,775	2017 100,274 205,734 169,345 630,542 76,110 38,387 173,136 1,393,528 1,277,038 9,519 613,515 131,835 481,680	93,164 257,983 209,371 588,589 81,021 97,586 184,549 1,512,263 1,204,442 7,305 676,418 129,769 546,649
Operating Revenues: Driving Range/Practice Tee Equipment Rentals Food Service Greens Fees Merchandise Sales Professional Services Other Golf Revenue Operating Revenues Operating Expenditures: Salaries and Benefits Contractual Services Operations Utilities Operating Expenses Operating Expenses Operating Expenditures Operating Expenditures Operating Surplus/(Subsidy) Capital Expenditures:	Shawnee 2017 23,301 33,336 17,039 96,296 10,641 21,675 12,544 214,831 141,969 669 71,189 16,787 54,401 213,827 1,004	Hills (27) 2018 20,275 47,220 21,710 93,429 12,059 24,076 14,727 233,494 146,807 945 93,973 18,515 75,459 241,726	Washingto 2017 43,640 4,688 4,299 24,145 4,031 4,475 79,993 165,270 77,226 744 28,331 7,500 20,831 106,301	n Park (9) 2018 44,001 4,592 3,967 18,671 5,046 22,090 73,415 171,782 78,856 285 42,559 12,357 30,202 121,700	\$eneca 2017 1,577 26,231 12,301 74,295 5,096 5,515 26,303 151,319 171,458 665 63,208 13,167 50,041 235,331	1,365 42,035 20,710 86,521 8,656 31,003 15,314 205,604 158,410 787 89,808 16,578 73,231 249,004 (43,401)	Golf # 2017	2018	100,274 205,734 169,345 630,542 76,110 38,387 173,136 1,393,528 1,277,038 9,519 613,515 131,835 481,680 1,900,072	al 2018 93,164 257,983 209,371 588,589 81,021 97,586 184,549 1,512,263 1,204,442 7,305 676,418 129,769 546,649 1,888,164 (375,902)
Operating Revenues: Driving Range/Practice Tee Equipment Rentals Food Service Greens Fees Merchandise Sales Professional Services Other Golf Revenue Operating Revenues Operating Expenditures: Salaries and Benefits Contractual Services Operations Utilities Operating Expenditures Operating Expenditures Operating Expenditures Operating Expenses Operating Surplus/(Subsidy) Capital Expenditures: In-House Capital Labor	Shawnee 2017 23,301 33,336 17,039 96,296 10,641 21,675 12,544 214,831 141,969 669 71,189 16,787 54,401 213,827	Hills (27) 2018 20,275 47,220 21,710 93,429 12,059 24,076 14,727 233,494 146,807 945 93,973 18,515 75,459 241,726	Washingto 2017 43,640 4,688 4,299 24,145 4,031 4,475 79,993 165,270 77,226 744 28,331 7,500 20,831 106,301	n Park (9) 2018 44,001 4,592 3,967 18,671 5,046 22,090 73,415 171,782 78,856 285 42,559 12,357 30,202 121,700 50,082	\$eneca 2017 1,577 26,231 12,301 74,295 5,096 5,515 26,303 151,319 171,458 665 63,208 13,167 50,041 235,331 (84,012)	1,365 42,035 20,710 86,521 8,656 31,003 15,314 205,604 158,410 787 89,808 16,578 73,231 249,004 (43,401)	Golf A 2017 	2018	100,274 205,734 169,345 630,542 76,110 38,387 173,136 1,393,528 1,277,038 9,519 613,515 131,835 481,680 1,900,072 (506,544)	al 2018 93,164 257,983 209,371 588,589 81,021 97,586 184,549 1,512,263 1,204,442 7,305 676,418 129,769 546,649 1,888,164 (375,902)
Operating Revenues: Driving Range/Practice Tee Equipment Rentals Food Service Greens Fees Merchandise Sales Professional Services Other Golf Revenue Operating Revenues Operating Expenditures: Salaries and Benefits Contractual Services Operations Utilities Operating Expenses Operating Expenditures Operating Expenditures Operating Expenditures In-House Capital Labor Capital Material	Shawnee 2017 23,301 33,336 17,039 96,296 10,641 21,675 12,544 214,831 141,969 669 71,189 16,787 54,401 213,827 1,004	Hills (27) 2018 20,275 47,220 21,710 93,429 12,059 24,076 14,727 233,494 146,807 945 93,973 18,515 75,459 241,726	Washingto 2017 43,640 4,688 4,299 24,145 4,031 4,475 79,993 165,270 77,226 744 28,331 7,500 20,831 106,301	n Park (9) 2018 44,001 4,592 3,967 18,671 5,046 22,090 73,415 171,782 78,856 285 42,559 12,357 30,202 121,700 50,082	\$eneca 2017 1,577 26,231 12,301 74,295 5,096 5,515 26,303 151,319 171,458 665 63,208 13,167 50,041 235,331 (84,012)	1,365 42,035 20,710 86,521 8,656 31,003 15,314 205,604 158,410 787 89,808 16,578 73,231 249,004 (43,401)	Golf # 2017	2018	2017 100,274 205,734 169,345 630,542 76,110 38,387 173,136 1,393,528 1,277,038 9,519 613,515 131,835 481,680 1,900,072 (506,544)	al 2018 93,164 257,983 209,371 588,589 81,021 97,586 184,549 1,512,263 1,204,442 7,305 676,418 129,769 546,649 1,888,164 (375,902) 83,112 90,293
Operating Revenues: Driving Range/Practice Tee Equipment Rentals Food Service Greens Fees Merchandise Sales Professional Services Other Golf Revenue Operating Revenues Operating Expenditures: Salaries and Benefits Contractual Services Operations Utilities Operating Expenses Operating Expenses Operating Surplus/(Subsidy) Capital Expenditures: In-House Capital Labor Capital Material Capital Contracts	Shawnee 2017 23,301 33,336 17,039 96,296 10,641 21,675 12,544 214,831 141,969 669 71,189 16,787 54,401 213,827 1,004	Hills (27) 2018 20,275 47,220 21,710 93,429 12,059 24,076 14,727 233,494 146,807 945 93,973 18,515 75,459 241,726	Washingto 2017 43,640 4,688 4,299 24,145 4,031 4,475 79,993 165,270 77,226 744 28,331 7,500 20,831 106,301	n Park (9) 2018 44,001 4,592 3,967 18,671 5,046 22,090 73,415 171,782 78,856 285 42,559 12,357 30,202 121,700 50,082	\$eneca 2017 1,577 26,231 12,301 74,295 5,096 5,515 26,303 151,319 171,458 665 63,208 13,167 50,041 235,331 (84,012)	1,365 42,035 20,710 86,521 8,656 31,003 15,314 205,604 158,410 787 89,808 16,578 73,231 249,004 (43,401)	Golf A 2017 	2018	100,274 205,734 169,345 630,542 76,110 38,387 173,136 1,393,528 1,277,038 9,519 613,515 131,835 481,680 1,900,072 (506,544)	al 2018 93,164 257,983 209,371 588,589 81,021 97,586 184,549 1,512,263 1,204,442 7,305 676,418 129,769 546,649 1,888,164 (375,902) 83,112 90,293 45,905
Operating Revenues: Driving Range/Practice Tee Equipment Rentals Food Service Greens Fees Merchandise Sales Professional Services Other Golf Revenue Operating Revenues Operating Expenditures: Salaries and Benefits Contractual Services Operations Utilities Operating Expenses Operating Expenses Operating Surplus/(Subsidy) Capital Expenditures: In-House Capital Labor Capital Material Capital Contracts Capital Equipment	Shawnee 2017 23,301 33,336 17,039 96,296 10,641 21,675 12,544 214,831 141,969 669 71,189 16,787 54,401 213,827 1,004	Hills (27) 2018 20,275 47,220 21,710 93,429 12,059 24,076 14,727 233,494 146,807 945 93,973 18,515 75,459 241,726	Washingto 2017 43,640 4,688 4,299 24,145 4,031 4,475 79,993 165,270 77,226 744 28,331 7,500 20,831 106,301	n Park (9) 2018 44,001 4,592 3,967 18,671 5,046 22,090 73,415 171,782 78,856 285 42,559 12,357 30,202 121,700 50,082	Seneca 2017 1,577 26,231 12,301 74,295 5,096 5,515 26,303 151,319 171,458 665 63,208 13,167 50,041 235,331 (84,012)	1,365 42,035 20,710 86,521 8,656 31,003 15,314 205,604 158,410 787 89,808 16,578 73,231 249,004 (43,401)	Golf A 2017 5,360 - 3,475 8,835 263,064 608 33,784 1,037 32,746 297,455 (288,621)	2018	100,274 205,734 169,345 630,542 76,110 38,387 173,136 1,393,528 1,277,038 9,519 613,515 131,835 481,680 1,900,072 (506,544)	al 2018 93,164 257,983 209,371 588,589 81,021 97,586 184,549 1,512,263 1,204,442 7,305 676,418 129,769 546,649 1,888,164 (375,902) 83,112 90,293 45,905 425,597
Operating Revenues: Driving Range/Practice Tee Equipment Rentals Food Service Greens Fees Merchandise Sales Professional Services Other Golf Revenue Operating Revenues Operating Expenditures: Salaries and Benefits Contractual Services Operations Utilities Operating Expenses Operating Expenses Operating Surplus/(Subsidy) Capital Expenditures: In-House Capital Labor Capital Material Capital Contracts	Shawnee 2017 23,301 33,336 17,039 96,296 10,641 21,675 12,544 214,831 141,969 669 71,189 16,787 54,401 213,827 1,004	Hills (27) 2018 20,275 47,220 21,710 93,429 12,059 24,076 14,727 233,494 146,807 945 93,973 18,515 75,459 241,726	Washingto 2017 43,640 4,688 4,299 24,145 4,031 4,475 79,993 165,270 77,226 744 28,331 7,500 20,831 106,301	n Park (9) 2018 44,001 4,592 3,967 18,671 5,046 22,090 73,415 171,782 78,856 285 42,559 12,357 30,202 121,700 50,082	\$eneca 2017 1,577 26,231 12,301 74,295 5,096 5,515 26,303 151,319 171,458 665 63,208 13,167 50,041 235,331 (84,012)	1,365 42,035 20,710 86,521 8,656 31,003 15,314 205,604 158,410 787 89,808 16,578 73,231 249,004 (43,401)	Golf A 2017 	2018	100,274 205,734 169,345 630,542 76,110 38,387 173,136 1,393,528 1,277,038 9,519 613,515 131,835 481,680 1,900,072 (506,544)	al 2018 93,164 257,983 209,371 588,589 81,021 97,586 184,549 1,512,263 1,204,442 7,305 676,418 129,769 546,649 1,888,164 (375,902) 83,112 90,293 45,905

Cleveland Metroparks Zoo Zoo Operations 5/31/2018

5/31/2018	2047	2047	2047	2040	2012	2040	2040
	2017	2017	2017	2018	2018	2018	2018
	YTD Actual	Annual Budget	YTD % of Budget Used	YTD Actual	Annual Budget	Available Budget	YTD % of Budget Used
Operating Revenues:	Actual	Dauget	Dauget Osca	Actual	Dauget	Duuget	Duaget Oscu
General & Special Event Admissions	997,527	4,114,800	24.2%	854,061	4,253,147	3,399,086	20.1%
Zoo Guest Experience	285,100	973,363	29.3%	235,289	1,073,941	838,652	21.9%
Zoo Society Attendance	815,808	1,988,569	41.0%	742,594	2,005,250	1,262,656	37.0%
Zoo Souvenirs/Refreshments	246,214	1,587,620	15.5%	173,157	1,687,600	1,514,443	10.3%
Education	324,740	864,479	37.6%	252,306	396,831	1,314,443	63.6%
Zoo Rental and Events	217,072	804,479	0.0%	137,743	450,000	312,257	30.6%
		400.000	0.7%		•		
Consignment Admissions	2,796	400,000		10,804	400,000	389,196	2.7%
Gifts & Donations	21,013	200	10506.5%	2,861	200	(2,661)	1430.4%
Miscellaneous	8,429	10,729	78.6%	667	10,488	9,821	6.4%
Total Revenues	2,918,699	9,939,760	29.4%	2,409,481	10,277,457	7,867,976	23.4%
Operating Expenditures:							
Salaries and Benefits	5,274,997	15,053,495	35.0%	5,457,616	16,228,527	10,770,911	33.6%
Contractual Services	107,009	298,316	35.9%	57,613	462,268	404,656	12.5%
Operations	1,653,036	5,549,216	29.8%	1,790,632	5,570,370	3,779,738	32.1%
Utilities	829,619	2,485,305	33.4%	990,515	2,482,986	1,492,471	39.9%
Operating Expenses	823,418	3,063,911	26.9%	800,116	3,087,384	2,287,268	25.9%
Total Operating Expenditures	7,035,043	20,901,027	33.7%	7,305,860	22,261,165	14,955,305	32.8%
Operating Surplus/(Subsidy)	(4,116,344)	(10,961,267)	37.6%	(4,896,379)	(11,983,708)	(7,087,329)	40.9%
Capital Revenues:							
Zoo Animal Revenue	864	-	0%	-	-	-	0%
Total Revenues	864	-	-	-	-	-	
Capital Expenditures:							
Capital Labor	-	-	0.0%	26,344	-	(26,344)	0.0%
Capital Material	116,836	812,268	14.4%	152,124	1,279,745	1,127,621	11.9%
Capital Contracts	215,172	3,805,138	5.7%	770,053	6,626,068	5,856,015	11.6%
Capital Equipment	75,901	418,491	18.1%	258,772	641,701	382,929	40.3%
Animal Acquisition	20,802	88,467	23.5%	12,676	77,100	64,424	16.4%
Total Capital Expenditures	428,710	5,124,364	8.4%	1,219,970	8,624,614	7,430,989	14.1%
Capital Surplus/(Subsidy)	(427,847)	(5,124,364)	8.3%	(1,219,970)	(8,624,614)	(7,430,989)	14.1%
Restricted Fund Revenue:							
Operating	138,148	278,200	49.7%	237,747	412,388	174,641	57.7%
Capital	90,673	3,744,784	2.4%	127,627	4,017,709	3,890,082	3.2%
Total Restricted Fund Revenues	228,820	4,022,984	5.7%	365,374	4,430,097	4,064,723	8.2%
Restricted Fund Expenditures:							
Operating	378,147	1,254,148	30.2%	219,987	1,176,929	956,942	18.7%
Capital	371,430	3,056,268	12.2%	2,837,731	4,581,401	1,743,670	61.9%
Total Restricted Fund Expenditures	749,577	4,310,416	17.4%	3,057,718	5,758,330	2,700,612	53.1%
Restricted Fund Surplus/(Subsidy)	(520,757)	(287,432)	181.2%	(2,692,344)	(1,328,233)	1,364,111	202.7%

Cleveland Metroparks Enterprise Operations 5/31/2018

	2017	2017	2017	2018	2018	2018	2018
	YTD	Annual	YTD % of	YTD	Annual	Remaining	YTD % of
	Actual	Budget	Budget Used	Actual	Budget	Budget	Budget Used
Operating Revenues:							
Concession Sales	676,842	4,551,010	14.9%	828,438	5,161,700	4,333,262	16.0%
Dock Rentals	688,715	665,000	103.6%	716,949	695,000	(21,949)	103.2%
Chalet Operations	181,030	454,068	39.9%	172,630	425,868	253,238	40.5%
Hayrides	1,025	23,625	4.3%	983	25,000	24,018	3.9%
Aquatics	37,411	206,375	18.1%	65,483	210,450	144,967	31.1%
Damages and Fines	1,060	2,240	47.3%	870	2,240	1,370	38.8%
Total Revenues	1,586,083	5,902,318	26.9%	1,785,353	6,520,258	4,734,905	27.4%
Operating Expenditures:							
Salaries and Benefits	740,560	3,107,096	23.8%	880,063	3,759,048	2,878,986	23.4%
Contractual Services	22,649	98,267	23.0%	14,590	85,852	71,262	17.0%
Operations	433,202	2,899,247	14.9%	493,756	3,057,852	2,564,096	16.1%
Total Operating Expenditures	1,196,411	6,104,610	19.6%	1,388,409	6,902,753	5,514,343	20.1%
Operating Results - Surplus/(Subsidy)	389,673	(202,292)	292.6%	396,944	(382,495)	(779,439)	203.8%

Cleveland Metroparks
Enterprise Operations by Location
5/31/2018

Operating Revenues
Operating Expenditures
Operating Surplus/(Subsidy)

Merwin's Wharf		Wallace	Lake	Huntington C	oncessions	Edgewater Beach House		
2017	2018	2017	2018	2017	2018	2017	2018	
460,688	507,259	2,054	4,258	17,745	20,514	934	80,275	
525,301	563,843	2,968	5,017	6,841	12,046	8,280	61,814	
(64,613)	(56,584)	(914)	(759)	10,904	8,468	(7,346)	18,461	

Operating Revenues
Operating Expenditures
Operating Surplus/(Subsidy)

Mobile	Mobile Concessions		Concessions	Edgewa	ter Pier	East 55th Restaurant		
2017	2018	2017	2018	2018 2017		2017	2018	
-	-	2,982	419	19,662	13,285	31,289	63,000	
844	1 -	2,410	2,686	5,929	10,332	30,972	43,194	
(844) - 572		(2,268)	13,733	2,953	317	19,805		

Operating Revenues
Operating Expenditures
Operating Surplus/(Subsidy)

East 55th	East 55th Marina		ce Restaurant	Emerald Neck	lace Marina	Parking		
2017	2018	2017	2018	2017	2018	2017	2018	
567,838	592,498	23,580	32,548	155,246	169,734	84,267	62,468	
78,371	40,870	26,653	50,696	27,214	22,364	4,370	6,517	
489,468	551,629	(3,073)	(18,148)	128,031	147,370	79,897	55,951	

Operating Revenues
Operating Expenditures
Operating Surplus/(Subsidy)

	Chalet		Ledge	Lake	Enterprise Adr	ministration	Total	
	2017	2017 2018 2		2018	2017	2018	2017	2018
ĺ	182,387	173,613	37,411	65,483	-		1,586,083	1,785,353
	157,844	177,706	10,718	12,829	307,694	378,496	1,196,411	1,388,409
	24,543	(4,093)	26,693	52,655	(307,694)	(378,496)	389,673	396,944

JUNE 19, 2018

Cleveland Metroparks
Nature Shops and Kiosk Operations
5/31/2018

	2017 YTD Actual	2017 Annual Budget	2017 YTD % of Budget Used	2018 YTD Actual	2018 Annual Budget	2018 Remaining Budget	2018 YTD % of Budget Used
Operating Revenues:							
Charges for Services	120,192	556,500	21.6%	102,896	655,000	552,104	15.7%
Total Revenues	120,192	556,500	21.6%	102,896	655,000	552,104	15.7%
Operating Expenditures:							
Salaries and Benefits	77,633	268,205	28.9%	78,653	336,097	257,444	23.4%
Contractual Services	2,028	15,112	13.4%	5,071	17,339	12,268	29.2%
Operations	67,804	250,360	27.1%	58,111	289,603	231,492	20.1%
Total Operating Expenditures	147,465	533,677	27.6%	141,836	643,039	501,203	22.1%
Operating Results - Surplus/(Subsidy)	(27,273)	22,823	-219.5%	(38,940)	11,961	50,901	-425.5%

Cleveland Metroparks Kiosk/Nature Shop Operations by Location 5/31/2018

Operating Revenues
Operating Expenditures
Operating Surplus/(Subsidy)

North Chagrin		Rocky River		West Creek		Hinckley Lake Boat Shop	
2017	2018	2017	2018	2017	2018	2017	2018
23,362	21,036	44,708	35,420	11,613	10,230	32,071	31,645
12,228	12,206	27,921	30,928	8,325	6,848	41,308	51,659
11,134	8,829	16,786	4,493	3,288	3,382	(9,237)	(20,015)

Operating Revenues
Operating Expenditures
Operating Surplus/(Subsidy)

Nature Shop Mobile		Great Northern Kiosk		Southpark Kiosk		Retail Division/Admin	
2017	2018	2017	2018	2017	2018	2017	2018
8,440	2,548	-	-	-	-	-	-
425	746	1,927	1,862	1,669	-	53,663	36,212
8,015	1,802	(1,927)	(1,862)	(1,669)	-	(53,663)	(36,212)

Operating Revenues
Operating Expenditures
Operating Surplus/(Subsidy)

Nature Shop	Edgewater	Tota	al
2017 2018		2017	2018
-	2,018	120,192	102,896
-	1,374	147,465	141,836
-	644	(27,273)	(38,940)

CLEVELAND METROPARKS ACCOUNTS RECEIVABLE AND INVESTMENTS SCHEDULES FOR THE MONTH ENDED MAY 31, 2018

ACCOUNTS RECEIVABLE

RANGER/COURT FINES RECEIVABLE

Current	30 Days	60 Days	90 Days	Total
\$3,636,857	\$92,257	\$74	\$320,657	\$4,049,846

Total
\$37,349

INVESTMENTS

Date Placed	Bank	Description		Days of Duration	Rate	Date of Maturity	Interest Earned	EOM Balance
05/01/18	PNC Bank	Money Market	(A)	30	0.15%	05/31/18	\$8,339	\$11,974,431
05/01/18	Fifth Third Securities	Money Market	(B)	30	0.67%	05/31/18	\$3,502	\$2,908,221
Various	Fifth Third Securities	Certificates of Deposit	(C)	30	Various	Various	\$493	\$1,750,000
05/01/18	STAR Ohio	State pool	(D)	30	1.02%	05/31/18	\$18,627	\$11,752,239
05/01/18	STAR Plus	State pool	(F)	30	0.65%	05/31/18	\$1,074	\$666,622

(A) Government Performance Money Market Account.

\$29,051,513

Investment balance ranged from \$16,966,092 to \$11,974,431 in May.

- (B) Federated Government Money Market Account used to temporarily reinvest Brokered Certificate of Deposit interest payments. Investment balance ranged from \$2,904,225 to \$2,908,221 in May.
- (C) Brokered Certificates of Deposit.

Maturities range from 6/14/18 through 10/07/19 at rates from 0.90% to 1.30%.

(D) State Treasurer's Asset Reserve (STAR Ohio).

Investment balance ranged from \$11,733,612 to \$11,752,239 in May.

(F) State Treasurer's Asset Reserve Plus Account (STAR Plus)

Investment balance ranged from \$665,548 to \$666,622 in May.

Source: William Chorba, CFO

06/13/18

RESOLUTION RECOGNIZING THE RETIREMENT OF SEAN T. FLANIGAN

WHEREAS, Sean T. Flanigan has served Cleveland Metroparks for 25 years; and,

WHEREAS, Sean T. Flanigan has devoted these years of service utilizing his knowledge, skills and abilities as a Deputy Ranger, Senior Ranger, Sergeant, Lieutenant, and Captain; and,

WHEREAS, Sean T. Flanigan was assigned to protect and preserve lands and facilities, ensure visitor safety, and deter violators of park rules and laws of the State of Ohio; and,

WHEREAS, Sean T. Flanigan has provided service and law enforcement to the community through proactive, innovative and unbiased practices; and,

WHEREAS, Sean T. Flanigan has provided leadership, inspiration and work direction when he managed law enforcement staff and inspired them to develop their careers; and,

WHEREAS, Sean T. Flanigan has made valuable contributions during his career which included proposing and implementing a canine unit and served as Cleveland Metroparks first K-9 Officer, was a member of the Dive Team and Traffic Unit, a Field Training Officer, assisted with the efforts to attain the gold standards from the Commission on Accreditation for Law Enforcement Agencies (CALEA), and when he provided supervision of COBAN Automated Vehicle Locators which allowed dispatchers real-time viewing of vehicles; and,

WHEREAS, Sean T. Flanigan was certified as an Ohio Peace Officer Instructor which afforded him the opportunity to provide countless departmental training opportunities for staff and peers; and,

WHEREAS, Sean T. Flanigan has demonstrated a spirit of cooperation when he served as Vice President of the National Drug Enforcement Officer Association, Associate Commander and Instructor for Polaris Ranger/Police Academy, Task Force Officer for the Drug Enforcement Agency, member of Ohio Area Narcotic Regional Officers Association, including serving as a Board member, established working relationships with the Medina and Summit County Drug Task Forces, and when he oversaw and assisted with countless wildlife management projects and special event activities; and,

WHEREAS, Sean T. Flanigan has served the Greater Cleveland Community and surrounding law enforcement agencies by participating in law enforcement and public safety efforts throughout Cleveland Metroparks and the surrounding communities; and,

WHEREAS, Sean T. Flanigan's professionalism, dedication and positive representation has been an asset to the Ranger Department as evidenced by his numerous letters of commendations and awards, namely the Felony Award, and the Outstanding Case of the Year award presented at the Ohio Attorney General Conference, and for his certifications from Police Executive Leadership College (PELC) and Certified Law Enforcement Executive (CLEE). Sean T. Flanigan's commitment and hard work have been appreciated by the Ranger Department and will not be forgotten.

NOW, THEREFORE, BE IT RESOLVED, that the Board of Park Commissioners of Cleveland Metroparks expresses its sincere appreciation to Sean T. Flanigan for his years of service and dedication in serving the citizens of

Greater Cleveland.

Dan T. Moore

President, Board of Park Commissioners

RESOLUTION RECOGNIZING THE RETIREMENT OF JANET L. JAEGER

WHEREAS, Janet L. Jaeger has served Cleveland Metroparks for more than 13 years; and,

WHEREAS, Janet L. Jaeger has devoted these years of service utilizing her knowledge, skills and abilities as an Zoo Cashier, Zoo Receptionist, and Information Specialist; and,

WHEREAS, Janet L. Jaeger has used her knowledge and skills to provide friendly guest service experiences for zoo and nature center visitors, internal staff, and outside callers despite the numerous interruptions she encountered; and,

WHEREAS, Janet L. Jaeger has provided prompt, clear, concise and professional verbal and written information when communicating to zoo and park visitors; and,

WHEREAS, Janet L. Jaeger has exhibited perseverance, attention to detail, and organization skills with initiatives such as attendance data, revenue reports, and when caring for exhibit animals; and,

WHEREAS, Janet L. Jaeger has demonstrated a spirit of cooperation when she assisted with scheduling, purchasing, banking, and volunteered to assist with training other support staff; and,

WHEREAS, Janet L. Jaeger has been a valued asset to Cleveland Metroparks. The products of her labor have been appreciated and will not be forgotten.

NOW, THEREFORE, BE IT RESOLVED, that the Board of Park Commissioners of Cleveland Metroparks expresses its sincere appreciation to Janet L. Jaeger for her years of service and dedication in serving the citizens of Greater Cleveland.

Dan T. Moore
President Board of Park Commissioners

RESOLUTION RECOGNIZING THE RETIREMENT OF ALLEN D. REINKE

WHEREAS, Allen D. Reinke has served Cleveland Metroparks for more than 32 years; and,

WHEREAS, Allen D. Reinke has devoted these years of service utilizing his knowledge, skills and abilities as a Handyperson, Senior Handyperson, Technician, Senior Technician, and Senior Technician – Lead; and,

WHEREAS, Allen D. Reinke has used his knowledge and skills to maintain and enhance parkways, all-purpose trails, buildings, picnic areas, restrooms, and ball fields, and;

WHEREAS, Allen D. Reinke has displayed a strong attention to detail when he performed maintenance tasks, reconstructed equipment, welding and steel fabrication, and heating, electrical and plumbing repairs; and,

WHEREAS, Allen D. Reinke has utilized his design, welding and fabrication skills on many improvements throughout the Park District such as when he rebuilt the steel platform at the top of the toboggan chutes, and when he and his co-workers designed and built the launch mechanism for the toboggan chute when the contractor was unsuccessful in achieving this request; and,

WHEREAS, Allen D. Reinke exhibited leadership and a spirit of cooperation when he provided work direction to others and shared his expertise during his career, when he volunteered to assist with several Children's Fishing Derby's, and the Natural Resources division with wildlife management programs, and when he participated with the OPRA Conference & Trade Show; and,

WHEREAS, Allen D. Reinke's dedication has been a valued asset to the Department of Park Operations and Mill Stream Run Reservation. The products of his labor have been appreciated and will not be forgotten.

NOW, THEREFORE, BE IT RESOLVED, that the Board of Park Commissioners of Cleveland Metroparks expresses its sincere appreciation to Allen D. Reinke for his years of service and dedication in serving the citizens of Greater Cleveland.

Dan T. Moore

President, Board of Park Commissioners

CLEVELAND METROPARKS

Appropriations 2018 - Legend - Amendment #3

OPERATING

51 SALARIES

- \$ 1,300 Increase of appropriations for seasonal intern position.
 - Appropriation increase covered by reimbursement from Notre Dame.
 - (450) Transfer of appropriations to Fringe Benefits to cover intern expenses. Net budget effect is zero.
 - 8,000 Transfer of appropriations from Operations to cover additional expenses, permission obtained from grantor. Net budget effect is zero.
 - (33,231) Transfer of appropriations to Contractual Services to cover an employee who is now a contractor. Net budget effect is zero.
 - 10,000 Increase in appropriations due to new EAB grant money.

 Appropriation increase covered by grant.
- A \$ (14,381) Total increase (decrease) to Fringe Benefits

52 FRINGE BENEFITS

- \$ 450 Transfer of appropriations from Salaries to cover intern expenses. Net budget effect is zero.
 - (10,459) Transfer of appropriations to Contractual Services to cover an employee who is now a contractor. Net budget effect is zero.
 - 1,545 Increase in appropriations due to new EAB grant money. Appropriation increase covered by grant.
- **B** \$ (8,464) Total increase (decrease) to Fringe Benefits

53 CONTRACTUAL SERVICES

- \$ 1,350 Transfer of appropriations from Office Operations for windwo washing and carpets. Net budget effect is zero.
 - 43,690 Transfer of appropriations from Salaries and Fringe Benefits to cover an employee who is now a contractor. Net budget effect is zero.
 - 21,700 Increase in appropriations to cover additional expenses.
 Appropriation increase covered by additional funding received.
 - 10,000 Increase in appropriations due to new EAB grant money.

 Appropriation increase covered by grant.
- C \$ 76,740 Total increase (decrease) to Contractual Services

54 OFFICE OPERATIONS

- \$ (1,350) Transfer of appropriations to Contractual Services for window washing and carpets. Net budget effect is zero.
 - (435) Transfer of appropriations to Capital Equipment for sailboat due to vendor change. Net budget effect is zero.
 - (8,000) Transfer of appropriations to Salaries to cover additional expenses, permission obtained from grantor. Net budget effect is zero.
 - 2,000 Increase in appropriations for slide digitization project. Appropriation increase covered by new restricted funds.

CLEVELAND METROPARKS

Appropriations 2018 - Legend - Amendment #3

1,125 Increase in appropriations for additional expenditures.Appropriation increase covered by Restricted Fund balance.

11,000 Increase in appropriations for animal feed pods.

Appropriation increase covered by new restricted funds.

8,000 Increase in appropriations for program supplies.

Appropriation increase covered by program fees.

20,000 Increase in appropriations due to new EAB grant money.

Appropriation increase covered by grant.

D \$ 32,340 Total increase (decrease) to Office Operations

\$ 100,616 TOTAL INCREASE (DECREASE) TO OPERATIONS

CAPITAL

572 CAPITAL MATERIALS

- \$ 28,025 Increase in appropriations for Brecksville Nature Center Auxilary Building. Appropriation increase covered by donations.
 - 20,000 Transfer of appropriations from Capital Materials for the Planning and Development renovations. Net budget effect is zero.
 - (55,000) Transfer of appropriations to Capital Contracts to cover actual expenses for Asian Highlands. Net budget effect is zero.
 - 15,000 Increase in appropriations for improvements at North Chagrin Reservation.

 Appropriation increase covered by donations.

E \$ 8,025 Total increase (decrease) to Capital Materials

573 CAPITAL CONTRACTS

- \$ 533,815 Increase in appropriations for Asian Highlands. Appropriation increase is covered by Restricted Fund Balance.
 - 1,880,240 Increase in appropriations for Bonnie Park Restoration. Appropriation increase is covered by new WRRSP grant from OEPA.
 - 49,500 Increase in appropriations for Forest Hill Park.

 Appropriation increase is covered by new McGregor Foundation grant.
 - 10,000 Increase in appropriations for Coast Guard Station.
 Appropriation increase is covered by new grant money.
 - (20,000) Transfer of appropriations to Capital Materials for the Planning and Development renovations. Net budget effect is zero.
 - 55,000 Transfer of appropriations to Capital Contracts to cover actual expenses for Asian Highlands. Appropriation increase is covered by new donation.
 - 245,435 Increase in appropriations for Administration Building parking lot retrofit. Appropriation increase is covered by grant from NEORSD.
- F \$ 2,753,990 Total increase (decrease) to Capital Contracts

CLEVELAND METROPARKS

Appropriations 2018 - Legend - Amendment #3

574 CAPITAL EQUIPMENT

\$ 264,362 Increase of appropriations for new portable Ranger radios. Appropriation increase.

435 Transfer of appropriations from Operations to cover additional costs of sailboat due to vendor change. Net budget effect is zero.

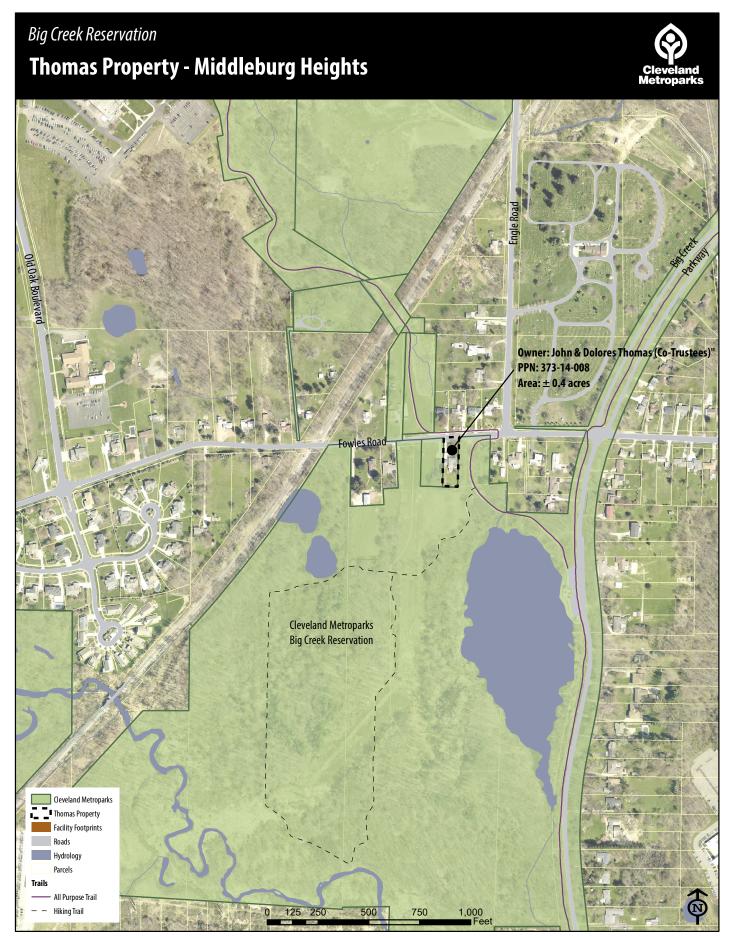
16,382 Increase in appropriations for Port Security Grant.

Appropriation increase is covered by Port Security Grant.

G \$ 281,179 Total increase (decrease) to Capital Equipment

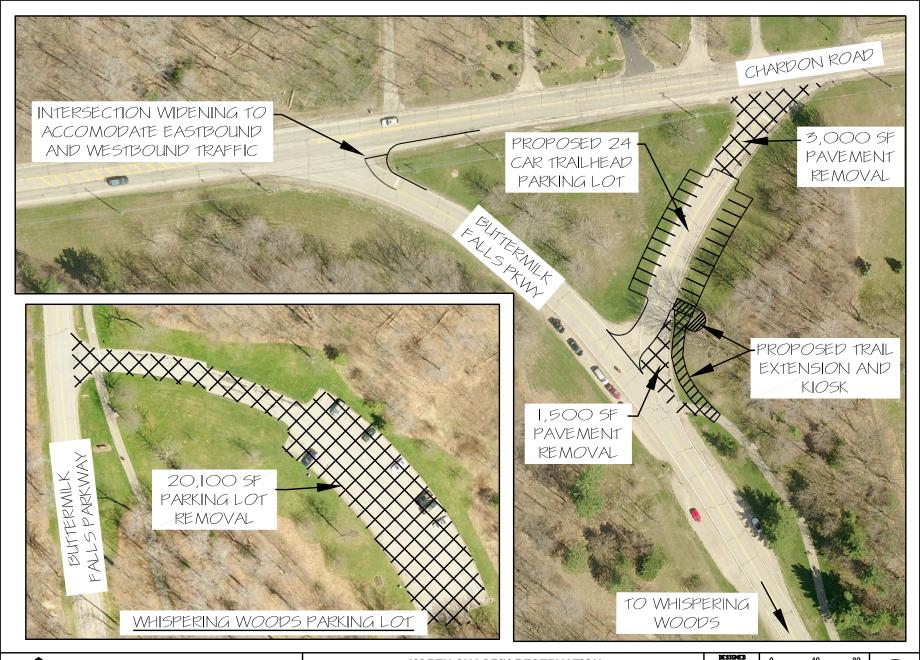
\$ 3,043,194 TOTAL INCREASE (DECREASE) TO CAPITAL

\$ 3,129,429 GRAND TOTAL - INCREASE (DECREASE) FOR AMENDMENT



G:\Administration\SKUTSKO\Maps\Big Creek\BC-Thomas Property 04-18.mxd | Map Made: 4/25/18 SKutsko

JUNE 19, 2018



© CLEVELAND METROPARKS

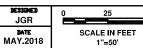
NORTH CHAGRIN RESERVATION
ALL PURPOSE TRAILHEAD IMPROVEMENTS

JGR
BATE
MAY.2018

0 40 SCALE IN FEET 1"=80'









JUNE 19, 2018



Resolution of Authorization Chardon Road Trailhead

June 19, 2018

WHEREAS, the State of Ohio through the Ohio Department of Natural Resources, administers financial assistance for public recreation purposes, through the State of Ohio NatureWorks grant program, and

WHEREAS, Cleveland Metroparks owns and maintains public parkland in Lake County, Ohio as part of North Chagrin Reservation, and

WHEREAS, Cleveland Metroparks plans to construct a new trailhead at the intersection of Chardon Road and Buttermilk Falls Parkway, and

WHEREAS, Cleveland Metroparks desires financial assistance under the NatureWorks grant program,

NOW, THEREFORE, be it resolved by the Board of Park Commissioners of the Cleveland Metropolitan Park District:

That the Board of Park Commissioners of the Cleveland Metropolitan Park District approves filing this application for financial assistance.

That Brian M. Zimmerman is hereby authorized and directed to execute and file an application with the Ohio Department of Natural Resources and to provide all information and documentation required to become eligible for possible funding assistance.

That the Board of Park Commissioners of the Cleveland Metropolitan Park District does agree to obligate the funds required to satisfactorily complete the proposed project and become eligible for reimbursement under the terms of the NatureWorks grant program.

Dan T. Moore, President Board of Park Commissioners

CERTIFICATE OF RECORDING OFFICER

I the undersigned, herby certify that the foregoing is a true and correct copy of the resolution adopted by Cleveland Metroparks on the 19th day of June 2018, and that I am duly authorized to execute this certificate.

Resolution of Authorization Kiwanis Picnic Area Renovations

June 19, 2018

WHEREAS, the State of Ohio through the Ohio Department of Natural Resources, administers financial assistance for public recreation purposes, through the State of Ohio NatureWorks grant program, and

WHEREAS, Cleveland Metroparks owns and maintains public parkland in Medina County, Ohio as part of Hinckley Reservation, and

WHEREAS, Cleveland Metroparks plans to construct a replacement pavilion and new parking area at Kiwanis Picnic Area, and

WHEREAS, Cleveland Metroparks desires financial assistance under the NatureWorks grant program,

NOW, THEREFORE, be it resolved by the Board of Park Commissioners of the Cleveland Metropolitan Park District:

That the Board of Park Commissioners of the Cleveland Metropolitan Park District approves filing this application for financial assistance.

That Brian M. Zimmerman is hereby authorized and directed to execute and file an application with the Ohio Department of Natural Resources and to provide all information and documentation required to become eligible for possible funding assistance.

That the Board of Park Commissioners of the Cleveland Metropolitan Park District does agree to obligate the funds required to satisfactorily complete the proposed project and become eligible for reimbursement under the terms of the NatureWorks grant program.

Dan T. Moore, President Board of Park Commissioners

CERTIFICATE OF RECORDING OFFICER

I the undersigned, herby certify that the foregoing is a true and correct copy of the resolution adopted by Cleveland Metroparks on the 19th day of June 2018, and that I am duly authorized to execute this certificate.

Resolution of Authorization Dunham Park Improvements

June 19, 2018

WHEREAS, the State of Ohio through the Ohio Department of Natural Resources, administers financial assistance for public recreation purposes, through the State of Ohio NatureWorks grant program, and

WHEREAS, Cleveland Metroparks manages and maintains public parkland in Cuyahoga County, Ohio as part of Bedford Reservation, and

WHEREAS, Cleveland Metroparks proposes to construct a replacement pavilion and playground and rehabilitate the existing restroom at Dunham Park in the City of Maple Heights, and

WHEREAS, Cleveland Metroparks desires financial assistance under the NatureWorks grant program,

NOW, THEREFORE, be it resolved by the Board of Park Commissioners of the Cleveland Metropolitan Park District:

That the Board of Park Commissioners of the Cleveland Metropolitan Park District approves filing this application for financial assistance.

That Brian M. Zimmerman is hereby authorized and directed to execute and file an application with the Ohio Department of Natural Resources and to provide all information and documentation required to become eligible for possible funding assistance.

That the Board of Park Commissioners of the Cleveland Metropolitan Park District does agree to obligate the funds required to satisfactorily complete the proposed project and become eligible for reimbursement under the terms of the NatureWorks grant program.

Dan T. Moore, President
Board of Park Commissioners

CERTIFICATE OF RECORDING OFFICER

I the undersigned, herby certify that the foregoing is a true and correct copy of the resolution adopted by Cleveland Metroparks on the 19th day of June 2018, and that I am duly authorized to execute this certificate.

JUNE 19, 2018 86425-86632

R	F٩	OΙ	UT	ION	NO.	18-	. 06-	075
	LJ	V.			110.	TO-	-00	U/J

The following vouchers have been reviewed as to legality of expenditure and conformity with the Ohio Revised Code.

Attest:			
-			

Chief Financial Officer

BE IT RESOLVED, that the payment of the following items, which may include Then and Now Certificates, are ratified by the Board of Park Commissioners. All expenditures have been reviewed and approved for payment by the Chief Financial Officer and Chief Executive Officer in accordance with the by-laws of the Board of Park Commissioners.

Checks dated May 11, 2018 in the amount of \$2,070,243.72

Checks dated May 18, 2018 in the amount of \$994,230.59

Checks dated May 25, 2018 in the amount of \$1,017,853.58

Checks dated June 1, 2018 in the amount of \$1,158,629.77

Checks dated June 5, 2018 in the amount of \$40,847.50

Checks dated June 8, 2018 in the amount of \$1,105,427.01

Net Payroll dated April 15, 2018 to April 28, 2018 in the amount of \$1,205,955.63

Withholding Taxes in the amount of \$277,301.78

Net Payroll dated April 29, 2018 to May 12, 2018 in the amount of \$1,318,561.06

Withholding Taxes in the amount of \$293,292.98

Bank Fees/ADP Fees in the amount of \$27,316.25

ACH Debits (First Energy; Sales Tax) in the amount of \$96,943.96

Visa/Travel Purchasing Card dated May 6, 2018 to June 9, 2018 in the amount of \$552,811.30

Total amount: \$10,159,415.13

PASSED: June 19, 2018

Attest	:					
Presid	ent of T	The Boa	rd of Pa	ark Com	nmissio	ners

Chief Executive Officer

RECOMMENDED ACTION:

That the Board of Park Commissioners approves Resolution No. 18-06-075 listed above.

JULY 19, 2018 PAGE 1 CLEVELAND METROPARKS

Appropriation Summary - 2018

			Original Budget						
Object Code	Object Description	Baseline Budget	Carry Over Encumbrances	Total	Total Prior Budget Amendments	Proposed Amendment #4 7/19/2018			Total
			OPERAT	ING					
51 52 53 54	Salaries Employee Fringe Benefits Contractual Services Office Operations Operating Subtotal	\$ 49,001,929 18,199,468 14,597,705 25,120,411 106,919,513	\$ - 18,271 1,217,528 1,162,729 2,398,528	\$ 49,001,929 18,217,739 15,815,233 26,283,140 109,318,041	\$ (14,381) (46,464) 70,080 82,988 92,223	\$ 13,472 8,991 (4,000) 30,502 48,965	B C	\$	49,001,020 18,180,266 15,881,313 26,396,630 109,459,229
	- Transing and the state of the				3-7-23	13,533			
		1	CAPIT	AL T	I	I		ı	
572 572 573 574 575 576	Capital Labor Capital Materials Capital Contracts Capital Equipment Zoo Animals Land Capital Subtotal	1,075,000 5,157,791 24,848,552 2,419,599 75,000 4,196,000 37,771,942	522,220 5,933,878 368,707 2,100 2,181 6,829,086	1,075,000 5,680,011 30,782,430 2,788,306 77,100 4,198,181 44,601,028	- 66,401 3,389,798 294,867 - - 3,751,066	(191,563) 335,519 - 300,000 443,956	F		1,075,000 5,554,849 34,507,747 3,083,173 77,100 4,498,181 48,796,050
			TOTA	LS					

Cleveland Metroparks Golf Operations 6/30/2018

0/30/2018	2017	2017	2017	2018	2018	2018	2018
	YTD	Annual	YTD % of	YTD	Annual	Remaining	YTD % of
	Actual	Budget	Budget Used	Actual	Budget	Budget	Budget Used
Operating Revenues:							
Driving Range/Practice Tee	154,563	304,786	50.7%	149,019	334,800	185,781	44.5%
Equipment Rentals	373,105	1,476,430	25.3%	497,267	1,533,158	1,035,891	32.4%
Food Service	309,709	751,000	41.2%	368,021	917,650	549,629	40.1%
Greens Fees	1,188,133	3,330,279	35.7%	1,191,131	3,285,241	2,094,110	36.3%
Merchandise Sales	140,243	382,285	36.7%	154,066	370,500	216,434	41.6%
Professional Services	55,268	128,102	43.1%	123,791	118,423	(5,368)	104.5%
Other Golf Revenue	229,788	421,554	54.5%	227,633	306,430	78,797	74.3%
Total Revenues	2,450,810	6,794,436	36.1%	2,710,927	6,866,202	4,155,275	39.5%
On analise a famous distances							
Operating Expenditures:	4 070 024	2.026.504	47.70/	1 002 604	4 400 433	2 202 547	42.00/
Salaries and Benefits	1,878,821	3,936,501	47.7%	1,802,604	4,106,122	2,303,517	43.9%
Contractual Services	12,313	61,709	20.0%	11,608	58,319	46,711	19.9%
Operations	849,691	2,715,799	31.3%	1,047,134	2,755,975	1,708,841	38.0%
Utilities	173,003	517,542	33.4%	170,503	532,236	361,733	32.0%
Operating Expenses	676,688	2,198,257	30.8%	876,631	2,223,739	1,347,108	39.4%
Total Operating Expenditures	2,740,825	6,714,009	40.8%	2,861,346	6,920,416	4,059,070	41.3%
Operating Results - Surplus/(Subsidy)	(290,015)	80,427	-460.6%	(150,419)	(54,214)	96,205	-277.5%
Capital Expenditures:							
Capital Labor	_	_	0.0%	95,408	400,000	304,592	23.9%
Capital Material	31,956	952,400	3.4%	107,345	507,576	400,231	21.1%
Capital Contracts	191,929	1,486,677	12.9%	241,329	1,305,750	1,064,421	18.5%
Capital Equipment	389,026	697,663	55.8%	475,874	646,473	170,599	73.6%
Total Capital Expenditures	612,911	3,136,740	19.5%	919,957	2,859,799	1,939,843	32.2%
Net Surplus/(Subsidy)	(902,926)	(3,056,313)	29.5%	(1,070,375)	(2,914,013)	(1,843,638)	36.7%

Cleveland Metroparks Golf Operations by Location 6/30/2018

	Big Me	t (18)	Little M	et (9)	Mastick W	oods (9)	Manaki	ki (18)	Sleepy Hol	low (18)
	2017	2018	2017	2018	2017	2018	2017	2018	2017	2018
Operating Revenues:										
Driving Range/Practice Tee	-	-	-	-	-	-	856	791	49,112	46,934
Equipment Rentals	71,315	89,240	24,382	26,283	15,862	15,351	63,250	90,542	78,222	101,962
Food Service	76,065	80,763	9,513	11,233	5,494	5,712	38,399	43,446	109,724	132,717
Greens Fees	237,845	229,239	58,371	60,773	54,408	50,965	216,608	216,530	247,853	250,430
Merchandise Sales	24,891	31,023	7,365	6,112	5,181	5,028	20,912	24,587	36,291	39,309
Professional Services	410	263	-	-	890	6,554	1,040	7,465	11,252	11,329
Other Golf Revenue	21,627	31,000	14,224	5,915	10,833	4,497	21,403	20,544	25,358	35,201
Operating Revenues	432,154	461,527	113,854	110,317	92,667	88,107	362,467	403,905	557,811	617,881
Operating Expenditures:	I		T	T	1			T		
Salaries and Benefits	282,748	261,929	61,388	75,345	67,602	56,242	246,184	246,373	291,654	316,026
Contractual Services	1,523	2,693	863	619	290	158	728	566	5,712	4,663
Operations	124,517	171,521	39,966	48,185	38,957	37,700	127,119	146,119	235,600	243,603
Utilities	18,382	19,943	9,918	13,241	17,777	7,417	40,641	34,806	36,889	32,761
Operating Expenses	106,136	151,578	30,048	34,945	21,181	30,282	86,479	111,313	198,712	210,842
Operating Expenditures	408,788	436,143	102,216	124,150	106,849	94,099	374,031	393,058	532,967	564,292
Operating Surplus/(Subsidy)	23,365	25,385	11,638	(13,833)	(14,181)	(5,992)	(11,564)	10,847	24,845	53,589
Capital Expenditures:										
In-House Capital Labor	-	-	-	-	-	-	-	2,930	-	2,125
Capital Material	-	13,961	-	-	-	-	4,228	7,659	3,180	313
Capital Contracts	-	18,073	-	-	-	-	53,839	14,582	6,608	-
Capital Equipment	-	-	-	-	-	-	389,026	-	-	316,875
Capital Expenditures	-	32,034	-	-	-	-	447,094	25,172	9,787	319,312
		(6,649)	11,638	(13,833)	(14,181)	(5,992)	(458,658)	(14,325)	15,058	(265,724
Net Surplus/(Subsidy)	23,365	(0,049)	11,030		. , ,					
Net Surplus/(Subsidy)			•							
Net Surplus/(Subsidy)	Shawnee I	Hills (27)	Washington	n Park (9)	Seneca	(27)	Golf A		Tota	
Net Surplus/(Subsidy)			•	n Park (9) 2018			Golf A 2017	dmin 2018	Tota 2017	al 2018
Net Surplus/(Subsidy)	Shawnee I	Hills (27)	Washington		Seneca	(27)				
Operating Revenues: Driving Range/Practice Tee	Shawnee I 2017 35,019	Hills (27) 2018	Washington 2017 65,752	2018 65,804	Seneca 2017 3,824	2018 2018			2017 154,563	2018 149,019
Operating Revenues: Driving Range/Practice Tee Equipment Rentals	Shawnee I 2017 35,019 61,839	Hills (27) 2018 32,709 90,176	Washington 2017 65,752 8,206	65,804 8,316	Seneca 2017 3,824 50,030	2018 2018 2,781 75,396	2017		154,563 373,105	2018 149,019 497,267
Operating Revenues: Driving Range/Practice Tee Equipment Rentals Food Service	Shawnee I 2017 35,019 61,839 35,506	Hills (27) 2018 32,709 90,176 41,944	Washington 2017 65,752 8,206 7,608	2018 65,804 8,316 7,567	Seneca 2017 3,824 50,030 27,400	2,781 75,396 44,638	2017		2017 154,563 373,105 309,709	149,019 497,267 368,021
Operating Revenues: Driving Range/Practice Tee Equipment Rentals Food Service Greens Fees	Shawnee l 2017 35,019 61,839 35,506 189,851	Hills (27) 2018 32,709 90,176 41,944 180,126	Washington 2017 65,752 8,206 7,608 37,167	2018 65,804 8,316 7,567 31,764	Seneca 2017 3,824 50,030 27,400 146,031	2,781 75,396 44,638 171,306	2017	2018	154,563 373,105 309,709 1,188,133	149,019 497,267 368,021 1,191,131
Operating Revenues: Driving Range/Practice Tee Equipment Rentals Food Service Greens Fees Merchandise Sales	Shawnee I 2017 35,019 61,839 35,506 189,851 18,428	Hills (27) 2018 32,709 90,176 41,944 180,126 23,298	Washington 2017 65,752 8,206 7,608 37,167 7,795	2018 65,804 8,316 7,567 31,764 9,159	Seneca 2017 3,824 50,030 27,400 146,031 9,456	2,781 75,396 44,638 171,306 15,550	2017	2018 - - - - 14,133	2017 154,563 373,105 309,709 1,188,133 140,243	2018 149,019 497,267 368,021 1,191,131 168,199
Operating Revenues: Driving Range/Practice Tee Equipment Rentals Food Service Greens Fees Merchandise Sales Professional Services	Shawnee I 2017 35,019 61,839 35,506 189,851 18,428 23,661	Hills (27) 2018 32,709 90,176 41,944 180,126 23,298 23,531	Washington 2017 65,752 8,206 7,608 37,167 7,795 6,880	2018 65,804 8,316 7,567 31,764 9,159 29,805	Seneca 2017 3,824 50,030 27,400 146,031 9,456 11,135	2,781 75,396 44,638 171,306 15,550 44,845	2017 - - - - - 9,924 -	2018	154,563 373,105 309,709 1,188,133 140,243 55,268	149,019 497,267 368,021 1,191,131 168,199 123,791
Operating Revenues: Driving Range/Practice Tee Equipment Rentals Food Service Greens Fees Merchandise Sales Professional Services Other Golf Revenue	Shawnee I 2017 35,019 61,839 35,506 189,851 18,428 23,661 10,944	Hills (27) 2018 32,709 90,176 41,944 180,126 23,298 23,531 22,022	Washington 2017 65,752 8,206 7,608 37,167 7,795 6,880 92,916	2018 65,804 8,316 7,567 31,764 9,159 29,805 75,401	Seneca 2017 3,824 50,030 27,400 146,031 9,456 11,135 29,008	2,781 75,396 44,638 171,306 15,550 44,845 18,920	2017 	2018 - - - - - 14,133 - -	154,563 373,105 309,709 1,188,133 140,243 55,268 229,788	2018 149,019 497,267 368,021 1,191,131 168,199 123,791 213,500
Operating Revenues: Driving Range/Practice Tee Equipment Rentals Food Service Greens Fees Merchandise Sales Professional Services Other Golf Revenue Operating Revenues	Shawnee I 2017 35,019 61,839 35,506 189,851 18,428 23,661	Hills (27) 2018 32,709 90,176 41,944 180,126 23,298 23,531	Washington 2017 65,752 8,206 7,608 37,167 7,795 6,880	2018 65,804 8,316 7,567 31,764 9,159 29,805	Seneca 2017 3,824 50,030 27,400 146,031 9,456 11,135	2,781 75,396 44,638 171,306 15,550 44,845	2017 - - - - - 9,924 -	2018 - - - - 14,133	154,563 373,105 309,709 1,188,133 140,243 55,268	149,019 497,267 368,021 1,191,131 168,199 123,791
Operating Revenues: Driving Range/Practice Tee Equipment Rentals Food Service Greens Fees Merchandise Sales Professional Services Other Golf Revenue Operating Revenues Operating Expenditures:	Shawnee I 2017 35,019 61,839 35,506 189,851 18,428 23,661 10,944 375,249	Hills (27) 2018 32,709 90,176 41,944 180,126 23,298 23,531 22,022 413,806	Washington 2017 65,752 8,206 7,608 37,167 7,795 6,880 92,916 226,325	2018 65,804 8,316 7,567 31,764 9,159 29,805 75,401 227,815	\$eneca 2017 3,824 50,030 27,400 146,031 9,456 11,135 29,008 276,884	2,781 75,396 44,638 171,306 15,550 44,845 18,920 373,435	2017 	2018 - - - - 14,133 - - 14,133	154,563 373,105 309,709 1,188,133 140,243 55,268 229,788 2,450,810	2018 149,019 497,267 368,021 1,191,131 168,199 123,791 213,500 2,710,927
Operating Revenues: Driving Range/Practice Tee Equipment Rentals Food Service Greens Fees Merchandise Sales Professional Services Other Golf Revenue Operating Revenues Operating Expenditures: Salaries and Benefits	Shawnee I 2017 35,019 61,839 35,506 189,851 18,428 23,661 10,944 375,249	Hills (27) 2018 32,709 90,176 41,944 180,126 23,298 23,531 22,022 413,806	Washington 2017 65,752 8,206 7,608 37,167 7,795 6,880 92,916 226,325	2018 65,804 8,316 7,567 31,764 9,159 29,805 75,401 227,815	\$eneca 2017 3,824 50,030 27,400 146,031 9,456 11,135 29,008 276,884	2,781 75,396 44,638 171,306 15,550 44,845 18,920 373,435	2017	2018 - - - - - 14,133 - -	154,563 373,105 309,709 1,188,133 140,243 55,268 229,788 2,450,810	2018 149,019 497,267 368,021 1,191,131 168,199 123,791 213,500 2,710,927
Operating Revenues: Driving Range/Practice Tee Equipment Rentals Food Service Greens Fees Merchandise Sales Professional Services Other Golf Revenue Operating Revenues Operating Expenditures: Salaries and Benefits Contractual Services	Shawnee 2017 35,019 61,839 35,506 189,851 18,428 23,661 10,944 375,249 221,263 929	Hills (27) 2018 32,709 90,176 41,944 180,126 23,298 23,531 22,022 413,806	Washington 2017 65,752 8,206 7,608 37,167 7,795 6,880 92,916 226,325 112,048 819	2018 65,804 8,316 7,567 31,764 9,159 29,805 75,401 227,815 115,592 359	\$eneca 2017 3,824 50,030 27,400 146,031 9,456 11,135 29,008 276,884 253,206 842	2,781 75,396 44,638 171,306 15,550 44,845 18,920 373,435 239,193 1,168	2017	2018 	154,563 373,105 309,709 1,188,133 140,243 55,268 229,788 2,450,810 1,878,821 12,313	2018 149,019 497,267 368,021 1,191,131 168,199 123,791 213,500 2,710,927 1,802,604 11,608
Operating Revenues: Driving Range/Practice Tee Equipment Rentals Food Service Greens Fees Merchandise Sales Professional Services Other Golf Revenue Operating Revenues Operating Expenditures: Salaries and Benefits Contractual Services Operations	Shawnee 2017 35,019 61,839 35,506 189,851 18,428 23,661 10,944 375,249 221,263 929 106,192	Hills (27) 2018 32,709 90,176 41,944 180,126 23,298 23,531 22,022 413,806 228,770 1,382 151,724	Washington 2017 65,752 8,206 7,608 37,167 7,795 6,880 92,916 226,325 112,048 819 40,206	2018 65,804 8,316 7,567 31,764 9,159 29,805 75,401 227,815 115,592 359 58,818	\$eneca 2017 3,824 50,030 27,400 146,031 9,456 11,135 29,008 276,884 253,206 842 97,906	2,781 75,396 44,638 171,306 15,550 44,845 18,920 373,435 239,193 1,168 135,280	2017 	2018	154,563 373,105 309,709 1,188,133 140,243 55,268 229,788 2,450,810 1,878,821 12,313 849,691	2018 149,019 497,267 368,021 1,191,131 168,199 123,791 213,500 2,710,927 1,802,604 11,608 1,047,134
Operating Revenues: Driving Range/Practice Tee Equipment Rentals Food Service Greens Fees Merchandise Sales Professional Services Other Golf Revenue Operating Revenues Operating Expenditures: Salaries and Benefits Contractual Services Operations Utilities	35,019 61,839 35,506 189,851 18,428 23,661 10,944 375,249 221,263 929 106,192 20,518	Hills (27) 2018 32,709 90,176 41,944 180,126 23,298 23,531 22,022 413,806 228,770 1,382 151,724 23,788	Washington 2017 65,752 8,206 7,608 37,167 7,795 6,880 92,916 226,325 112,048 819 40,206 11,595	2018 65,804 8,316 7,567 31,764 9,159 29,805 75,401 227,815 115,592 359 58,818 15,869	\$eneca 2017 3,824 50,030 27,400 146,031 9,456 11,135 29,008 276,884 253,206 842 97,906 15,988	2,781 75,396 44,638 171,306 15,550 44,845 18,920 373,435 239,193 1,168 135,280 20,844	2017	2018 14,133 - 14,133 263,134 - 54,183 1,833	154,563 373,105 309,709 1,188,133 140,243 55,268 229,788 2,450,810 1,878,821 12,313 849,691 173,003	149,019 497,267 368,021 1,191,131 168,199 123,791 213,500 2,710,927 1,802,604 11,608 1,047,134 170,503
Operating Revenues: Driving Range/Practice Tee Equipment Rentals Food Service Greens Fees Merchandise Sales Professional Services Other Golf Revenue Operating Revenues Operating Expenditures: Salaries and Benefits Contractual Services Operations Utilities Operating Expenses	Shawnee 2017 35,019 61,839 35,506 189,851 18,428 23,661 10,944 375,249 221,263 929 106,192 20,518 85,674	Hills (27) 2018 32,709 90,176 41,944 180,126 23,298 23,531 22,022 413,806 228,770 1,382 151,724 23,788 127,935	Washington 2017 65,752 8,206 7,608 37,167 7,795 6,880 92,916 226,325 112,048 819 40,206 11,595 28,610	2018 65,804 8,316 7,567 31,764 9,159 29,805 75,401 227,815 115,592 359 58,818 15,869 42,950	\$eneca 2017 3,824 50,030 27,400 146,031 9,456 11,135 29,008 276,884 253,206 842 97,906 15,988 81,917	2,781 75,396 44,638 171,306 15,550 44,845 18,920 373,435 239,193 1,168 135,280 20,844 114,436	2017 9,924 - 3,475 13,399 342,728 608 39,227 1,296 37,931	2018	154,563 373,105 309,709 1,188,133 140,243 55,268 229,788 2,450,810 1,878,821 12,313 849,691 173,003 676,688	149,019 497,267 368,021 1,191,131 168,199 123,791 213,500 2,710,927 1,802,604 11,608 1,047,134 170,503 876,631
Operating Revenues: Driving Range/Practice Tee Equipment Rentals Food Service Greens Fees Merchandise Sales Professional Services Other Golf Revenue Operating Revenues Operating Expenditures: Salaries and Benefits Contractual Services Operations Utilities Operating Expenses Operating Expenses Operating Expenses	Shawnee 2017 35,019 61,839 35,506 189,851 18,428 23,661 10,944 375,249 221,263 929 106,192 20,518 85,674 328,383	Hills (27) 2018 32,709 90,176 41,944 180,126 23,298 23,531 22,022 413,806 228,770 1,382 151,724 23,788 127,935 381,875	Washington 2017 65,752 8,206 7,608 37,167 7,795 6,880 92,916 226,325 112,048 819 40,206 11,595 28,610 153,073	2018 65,804 8,316 7,567 31,764 9,159 29,805 75,401 227,815 115,592 359 58,818 15,869 42,950 174,770	\$eneca 2017 3,824 50,030 27,400 146,031 9,456 11,135 29,008 276,884 253,206 842 97,906 15,988 81,917 351,954	2,781 75,396 44,638 171,306 15,550 44,845 18,920 373,435 239,193 1,168 135,280 20,844 114,436 375,641	2017 9,924 - 3,475 13,399 342,728 608 39,227 1,296 37,931 382,564	2018	154,563 373,105 309,709 1,188,133 140,243 55,268 229,788 2,450,810 1,878,821 12,313 849,691 173,003 676,688 2,740,825	2018 149,019 497,267 368,021 1,191,131 168,199 123,791 213,500 2,710,927 1,802,604 11,608 1,047,134 170,503 876,631 2,861,346
Operating Revenues: Driving Range/Practice Tee Equipment Rentals Food Service Greens Fees Merchandise Sales Professional Services Other Golf Revenue Operating Revenues Operating Expenditures: Salaries and Benefits Contractual Services Operations Utilities Operating Expenses Operating Expenditures Operating Expenses Operating Expenditures Operating Surplus/(Subsidy)	Shawnee 2017 35,019 61,839 35,506 189,851 18,428 23,661 10,944 375,249 221,263 929 106,192 20,518 85,674	Hills (27) 2018 32,709 90,176 41,944 180,126 23,298 23,531 22,022 413,806 228,770 1,382 151,724 23,788 127,935	Washington 2017 65,752 8,206 7,608 37,167 7,795 6,880 92,916 226,325 112,048 819 40,206 11,595 28,610	2018 65,804 8,316 7,567 31,764 9,159 29,805 75,401 227,815 115,592 359 58,818 15,869 42,950	\$eneca 2017 3,824 50,030 27,400 146,031 9,456 11,135 29,008 276,884 253,206 842 97,906 15,988 81,917	2,781 75,396 44,638 171,306 15,550 44,845 18,920 373,435 239,193 1,168 135,280 20,844 114,436	2017 9,924 - 3,475 13,399 342,728 608 39,227 1,296 37,931	2018	154,563 373,105 309,709 1,188,133 140,243 55,268 229,788 2,450,810 1,878,821 12,313 849,691 173,003 676,688	2018 149,019 497,267 368,021 1,191,131 168,199 123,791 213,500 2,710,927 1,802,604 11,608 1,047,134 170,503 876,631 2,861,346
Operating Revenues: Driving Range/Practice Tee Equipment Rentals Food Service Greens Fees Merchandise Sales Professional Services Other Golf Revenue Operating Revenues Operating Expenditures: Salaries and Benefits Contractual Services Operations Utilities Operating Expenses Operating Expenditures Operating Expenses Operating Expenses Operating Surplus/(Subsidy) Capital Expenditures:	Shawnee 2017 35,019 61,839 35,506 189,851 18,428 23,661 10,944 375,249 221,263 929 106,192 20,518 85,674 328,383 46,865	Hills (27) 2018 32,709 90,176 41,944 180,126 23,298 23,531 22,022 413,806 228,770 1,382 151,724 23,788 127,935 381,875 31,931	Washington 2017 65,752 8,206 7,608 37,167 7,795 6,880 92,916 226,325 112,048 819 40,206 11,595 28,610 153,073 73,252	2018 65,804 8,316 7,567 31,764 9,159 29,805 75,401 227,815 115,592 359 58,818 15,869 42,950 174,770	\$eneca 2017 3,824 50,030 27,400 146,031 9,456 11,135 29,008 276,884 253,206 842 97,906 15,988 81,917 351,954	2,781 75,396 44,638 171,306 15,550 44,845 18,920 373,435 239,193 1,168 135,280 20,844 114,436 375,641	2017 9,924 - 3,475 13,399 342,728 608 39,227 1,296 37,931 382,564	2018	154,563 373,105 309,709 1,188,133 140,243 55,268 229,788 2,450,810 1,878,821 12,313 849,691 173,003 676,688 2,740,825	2018 149,019 497,267 368,021 1,191,131 168,199 123,791 213,500 2,710,927 1,802,604 11,608 1,047,134 170,503 876,631 2,861,346 (150,419
Operating Revenues: Driving Range/Practice Tee Equipment Rentals Food Service Greens Fees Merchandise Sales Professional Services Other Golf Revenue Operating Revenues Operating Expenditures: Salaries and Benefits Contractual Services Operations Utilities Operating Expenses Operating Expenses Operating Expenses Operating Surplus/(Subsidy) Capital Expenditures: In-House Capital Labor	Shawnee 2017 35,019 61,839 35,506 189,851 18,428 23,661 10,944 375,249 221,263 929 106,192 20,518 85,674 328,383	Hills (27) 2018 32,709 90,176 41,944 180,126 23,298 23,531 22,022 413,806 228,770 1,382 151,724 23,788 127,935 381,875 31,931	Washington 2017 65,752 8,206 7,608 37,167 7,795 6,880 92,916 226,325 112,048 819 40,206 11,595 28,610 153,073	2018 65,804 8,316 7,567 31,764 9,159 29,805 75,401 227,815 115,592 359 58,818 15,869 42,950 174,770 53,046	\$eneca 2017 3,824 50,030 27,400 146,031 9,456 11,135 29,008 276,884 253,206 842 97,906 15,988 81,917 351,954 (75,070)	2,781 75,396 44,638 171,306 15,550 44,845 18,920 373,435 239,193 1,168 135,280 20,844 114,436 375,641	2017 9,924 - 3,475 13,399 342,728 608 39,227 1,296 37,931 382,564	2018 14,133 - 14,133 263,134 - 54,183 1,833 52,350 317,317 (303,184)	154,563 373,105 309,709 1,188,133 140,243 55,268 229,788 2,450,810 1,878,821 12,313 849,691 173,003 676,688 2,740,825 (290,015)	149,019 497,267 368,021 1,191,131 168,199 123,791 213,500 2,710,927 1,802,604 11,608 1,047,134 170,503 876,631 2,861,346 (150,419
Operating Revenues: Driving Range/Practice Tee Equipment Rentals Food Service Greens Fees Merchandise Sales Professional Services Other Golf Revenue Operating Revenues Operating Expenditures: Salaries and Benefits Contractual Services Operations Utilities Operating Expenses Operating Expenditures Operating Expenses Operating Surplus/(Subsidy) Capital Expenditures: In-House Capital Labor Capital Material	Shawnee 2017 35,019 61,839 35,506 189,851 18,428 23,661 10,944 375,249 221,263 929 106,192 20,518 85,674 328,383 46,865	Hills (27) 2018 32,709 90,176 41,944 180,126 23,298 23,531 22,022 413,806 228,770 1,382 151,724 23,788 127,935 381,875 31,931	Washington 2017 65,752 8,206 7,608 37,167 7,795 6,880 92,916 226,325 112,048 819 40,206 11,595 28,610 153,073 73,252	2018 65,804 8,316 7,567 31,764 9,159 29,805 75,401 227,815 115,592 359 58,818 15,869 42,950 174,770 53,046	\$eneca 2017 3,824 50,030 27,400 146,031 9,456 11,135 29,008 276,884 253,206 842 97,906 15,988 81,917 351,954 (75,070)	2,781 75,396 44,638 171,306 15,550 44,845 18,920 373,435 239,193 1,168 135,280 20,844 114,436 375,641	2017 9,924 - 3,475 13,399 342,728 608 39,227 1,296 37,931 382,564	2018 14,133 - 14,133 263,134 - 54,183 1,833 52,350 317,317 (303,184) 90,353 85,413	154,563 373,105 309,709 1,188,133 140,243 55,268 229,788 2,450,810 1,878,821 12,313 849,691 173,003 676,688 2,740,825 (290,015)	149,019 497,267 368,021 1,191,131 168,199 123,791 213,500 2,710,927 1,802,604 11,608 1,047,134 170,503 876,631 2,861,346 (150,419
Operating Revenues: Driving Range/Practice Tee Equipment Rentals Food Service Greens Fees Merchandise Sales Professional Services Other Golf Revenue Operating Revenues Operating Expenditures: Salaries and Benefits Contractual Services Operations Utilities Operating Expenses Operating Expenditures Operating Surplus/(Subsidy) Capital Expenditures: In-House Capital Labor Capital Material Capital Contracts	Shawnee 2017 35,019 61,839 35,506 189,851 18,428 23,661 10,944 375,249 221,263 929 106,192 20,518 85,674 328,383 46,865	Hills (27) 2018 32,709 90,176 41,944 180,126 23,298 23,531 22,022 413,806 228,770 1,382 151,724 23,788 127,935 381,875 31,931	Washington 2017 65,752 8,206 7,608 37,167 7,795 6,880 92,916 226,325 112,048 819 40,206 11,595 28,610 153,073 73,252	2018 65,804 8,316 7,567 31,764 9,159 29,805 75,401 227,815 115,592 359 58,818 15,869 42,950 174,770 53,046	\$eneca 2017 3,824 50,030 27,400 146,031 9,456 11,135 29,008 276,884 253,206 842 97,906 15,988 81,917 351,954 (75,070)	2,781 75,396 44,638 171,306 15,550 44,845 18,920 373,435 239,193 1,168 135,280 20,844 114,436 375,641	2017 9,924 - 3,475 13,399 342,728 608 39,227 1,296 37,931 382,564	2018 14,133 - 14,133 263,134 - 54,183 1,833 52,350 317,317 (303,184) 90,353 85,413 208,674	154,563 373,105 309,709 1,188,133 140,243 55,268 229,788 2,450,810 1,878,821 12,313 849,691 173,003 676,688 2,740,825 (290,015)	2018 149,019 497,267 368,021 1,191,131 168,199 123,791 213,500 2,710,927 1,802,604 11,608 1,047,134 170,503 876,631 2,861,346 (150,419
Operating Revenues: Driving Range/Practice Tee Equipment Rentals Food Service Greens Fees Merchandise Sales Professional Services Other Golf Revenue Operating Revenues Operating Expenditures: Salaries and Benefits Contractual Services Operations Utilities Operating Expenses Operating Expenses Operating Expenses Operating Surplus/(Subsidy) Capital Expenditures: In-House Capital Labor Capital Material Capital Contracts Capital Equipment	Shawnee 2017 35,019 61,839 35,506 189,851 18,428 23,661 10,944 375,249 221,263 929 106,192 20,518 85,674 328,383 46,865	Hills (27) 2018 32,709 90,176 41,944 180,126 23,298 23,531 22,022 413,806 228,770 1,382 151,724 23,788 127,935 381,875 31,931	Washington 2017 65,752 8,206 7,608 37,167 7,795 6,880 92,916 226,325 112,048 819 40,206 11,595 28,610 153,073 73,252	2018 65,804 8,316 7,567 31,764 9,159 29,805 75,401 227,815 115,592 359 58,818 15,869 42,950 174,770 53,046	\$eneca 2017 3,824 50,030 27,400 146,031 9,456 11,135 29,008 276,884 253,206 842 97,906 15,988 81,917 351,954 (75,070)	2,781 75,396 44,638 171,306 15,550 44,845 18,920 373,435 239,193 1,168 135,280 20,844 114,436 375,641 (2,206)	2017	2018	154,563 373,105 309,709 1,188,133 140,243 55,268 229,788 2,450,810 1,878,821 12,313 849,691 173,003 676,688 2,740,825 (290,015)	149,019 497,267 368,021 1,191,131 168,199 123,791 213,500 2,710,927 1,802,604 11,608 1,047,134 170,502 876,633 2,861,346 (150,419 95,408 107,345 241,329 475,874
Operating Revenues: Driving Range/Practice Tee Equipment Rentals Food Service Greens Fees Merchandise Sales Professional Services Other Golf Revenue Operating Revenues Operating Expenditures: Salaries and Benefits Contractual Services Operations Utilities Operating Expenses Operating Expenses Operating Expenses Operating Surplus/(Subsidy) Capital Expenditures: In-House Capital Labor Capital Material Capital Contracts	Shawnee 2017 35,019 61,839 35,506 189,851 18,428 23,661 10,944 375,249 221,263 929 106,192 20,518 85,674 328,383 46,865	Hills (27) 2018 32,709 90,176 41,944 180,126 23,298 23,531 22,022 413,806 228,770 1,382 151,724 23,788 127,935 381,875 31,931	Washington 2017 65,752 8,206 7,608 37,167 7,795 6,880 92,916 226,325 112,048 819 40,206 11,595 28,610 153,073 73,252	2018 65,804 8,316 7,567 31,764 9,159 29,805 75,401 227,815 115,592 359 58,818 15,869 42,950 174,770 53,046	\$eneca 2017 3,824 50,030 27,400 146,031 9,456 11,135 29,008 276,884 253,206 842 97,906 15,988 81,917 351,954 (75,070)	2,781 75,396 44,638 171,306 15,550 44,845 18,920 373,435 239,193 1,168 135,280 20,844 114,436 375,641	2017 9,924 - 3,475 13,399 342,728 608 39,227 1,296 37,931 382,564	2018 14,133 - 14,133 263,134 - 54,183 1,833 52,350 317,317 (303,184) 90,353 85,413 208,674	154,563 373,105 309,709 1,188,133 140,243 55,268 229,788 2,450,810 1,878,821 12,313 849,691 173,003 676,688 2,740,825 (290,015)	2018 149,019 497,267 368,021 1,191,131 168,199 123,791 213,500

Cleveland Metroparks Zoo Zoo Operations 6/30/2018

Poperating Revenues:	6/30/2018	2017	2017	2017	2018	2018	2018	2018
Part								YTD % of
								Budget Used
Zoo Guest Experience	Operating Revenues:		<u> </u>			<u> </u>	<u> </u>	<u> </u>
Zoo Society Attendance	1	1,579,167	4,114,800	38.4%	1,526,287	4,253,147	2,726,860	35.9%
Zoo Souvenirs/Refreshments	Zoo Guest Experience	478,989	973,363	49.2%	441,925	1,073,941	632,016	41.1%
Zoo Souvenirs/Refreshments	Zoo Society Attendance	815,808	1,982,500	41.2%	731,022	2,005,250	1,274,228	36.5%
Zoo Rental and Events	II	416,099		26.2%				20.5%
Consignment Admissions 62,205 400,000 15,6% 46,376 400,000 335,624 60ffs & Donations 21,013 200 10506.5% 2,915 200 (2,715) Miscelaneous 3,592 10,729 89.4% 229 10,488 10,259 Total Revenues 3,590,671 9,939,760 33.8% 3,561,756 10,277,457 6,715,701 Total Revenues 3,664,640 3,663,495 3,663,495 3,663,495 3,663,495 46.3% 7,227,839 16,228,527 9,000,688 46.266 46.2	Education	360,727	870,548	41.4%	289,947	396,831	106,884	73.1%
Girs Donations 1,1,013 2,00 10506.5% 2,915 2,00 (2,715) Miscellaneous 9,592 10,729 89.4% 229 10,488 10,259 10,488 10,259 10,488 10,259 10,488 10,259 10,488 10,259 10,488 10,259 10,488 10,259 10,488 10,259 10,488 10,259 10,488 10,259 10,488 10,259 10,488 10,259 10,488 10,259 10,488 10,259 10,488 10,259 10,488 10,259 10,488 10,259 10,488 10,259 10,285,279 10,285,279 10,006,688 116,654 298,316 39.1% 95,828 462,688 366,440 10,664 10	Zoo Rental and Events	217,072	-	0.0%	176,813	450,000	273,187	39.3%
Miscellaneous 9,592 10,729 89,4% 229 10,488 10,259 10 tal Revenues 3,960,671 9,939,760 39,8% 3,561,756 10,277,457 6,715,701 10 tal Revenues 3,960,671 9,939,760 39,8% 3,561,756 10,277,457 6,715,701 10 tal Revenues 10,277,457 10,277	Consignment Admissions	62,205	400,000	15.6%	46,376	400,000	353,624	11.6%
Total Revenues 3,960,671 9,939,760 39.8% 3,561,756 10,277,457 6,715,701	Gifts & Donations	21,013	200	10506.5%	2,915	200	(2,715)	1457.5%
Operating Expenditures: Salaries and Benefits	Miscellaneous	9,592	10,729	89.4%	229	10,488	10,259	2.2%
Salaries and Benefits	Total Revenues	3,960,671	9,939,760	39.8%	3,561,756	10,277,457	6,715,701	34.7%
Salaries and Benefits	Operating Evpanditures							
Contractual Services 116,654 298,316 39.1% 95,828 462,268 366,440 Operations 2,029,477 5,549,216 36.6% 2,365,724 5,570,370 3,204,647 Utilities 1,041,381 2,485,305 41.9% 1,198,461 2,482,986 1,284,525 Operating Expenses 988,096 3,063,911 32.2% 1,167,263 3,087,384 1,920,122 Total Operating Expenditures 9,110,391 20,901,027 43.6% 9,689,391 22,261,166 12,571,774 Operating Surplus/(Subsidy) (5,149,719) (10,961,267) 47.0% (6,127,635) (11,983,709) (5,856,073) Capital Revenues: ZOO Animal Revenue 1,077 - 0% Total Revenues 1,077 - 0% 28,503 - (28,503) Capital Expenditures: Capital Labor - 0.0% 28,503 - (28,503) Capital Material 125,074 812,268 15.4% 174,929 1,224,745 1,049,816 Capital Contracts 473,071 3,805,138 12.4% 944,239 6,681,068 5,736,829 Capital Contracts 93,591 418,491 22.4% 303,382 641,701 338,319 Animal Acquisition 22,228 88,467 25.1% 18,821 77,100 58,279 Total Capital Expenditures Capital Expenditures 713,965 5,124,364 13.9% 1,469,874 8,624,614 7,183,244 Capital Surplus/(Subsidy) (712,887) (5,124,364) 13.9% (1,469,874) (8,624,614) (7,183,244) Restricted Fund Revenue: Operating Capital Expenditures 28,8959 4,022,984 7.2% 3,769,524 4,444,297 674,773 Restricted Fund Revenues 28,8959 4,022,984 7.2% 3,769,524 4,444,297 674,773 Restricted Fund Expenditures: Operating Capital Expen		6 064 261	15 052 405	46.2%	7 227 920	16 229 527	0 000 600	44.5%
Operations 2,029,477 5,549,216 36.6% 2,365,724 5,70,370 3,204,647 Utilities 1,041,381 2,485,305 41.9% 1,184,661 2,482,986 1,284,525 Operating Expenses 988,096 3,063,911 32.2% 1,167,263 3,087,384 1,290,122 Total Operating Expensitures 9,110,391 20,901,027 43.6% 9,689,391 22,261,166 12,571,774 Operating Surplus/(Subsidy) (5,149,719) (10,961,267) 47.0% (6,127,635) (11,983,709) (5,856,073) Capital Revenues 1 7 0 0 - - - Total Revenues 1,077 - 0% - - - - Capital Expenditures 1,077 - 0.0% 28,503 - (28,503) Capital Labor - 0 0.0% 28,503 - (28,503) Capital Labor - 0 0.0% 28,503 - (28,503) Capital Supinditures<		· ·						20.7%
Utilities 1,041,381 2,485,305 41.9% 1,198,461 2,482,986 1,284,525 Operating Expenses 988,096 3,063,911 32.2% 1,167,263 3,087,384 1,290,122 Operating Expenses 9,113,031 20,901,027 43.6% 9,689,391 22,261,166 12,571,774 Operating Surplus/(Subsidy) (5,149,719) (10,961,267) 47.0% (6,127,635) (11,983,709) (5,856,073) Capital Revenues: Zoo Animal Revenue 1,077 - 0% - - - - Total Revenues 1,077 - 0.0% - - - - Capital Expenditures - - 0.0% 28,503 - (28,503) Capital Labor - - 0.0% 28,503 - (28,503) Capital Equipment 125,074 812,268 15,4% 174,929 1,224,745 1,049,816 Capital Equipment 93,591 418,491 22.4% 303,382 641,7		·	•		•		•	42.5%
Operating Expenses 988,096 3,063,911 32.2% 1,167,263 3,087,384 1,920,122 Total Operating Expenditures 9,110,391 20,901,027 43.6% 9,689,391 22,261,166 12,571,774 Operating Surplus/(Subsidy) (5,149,719) (10,961,267) 47.0% (6,127,635) (11,983,709) (5,856,073) Capital Revenues: Zoo Animal Revenue 1,077 - 0% -	1 .							48.3%
Total Operating Expenditures								37.8%
Capital Revenues:	I						<u> </u>	43.5%
Total Revenue								51.1%
Total Revenue		· · · · · · · · · · · · · · · · · · ·			* * * * * * * * * * * * * * * * * * * *			
Total Revenues 1,077 -	Capital Revenues:							
Capital Labor 0.0% 28,503 (28,503) Capital Material 125,074 812,268 15.4% 174,929 1,224,745 1,049,816 Capital Contracts 473,071 3,805,138 12.4% 944,239 6,681,068 5,736,829 Capital Equipment 93,591 418,491 22.4% 303,382 641,701 338,319 Animal Acquisition 22,228 88,467 25.1% 18,821 77,100 58,279 Total Capital Expenditures 713,965 5,124,364 13.9% 1,469,874 8,624,614 7,183,244 Capital Surplus/(Subsidy) (712,887) (5,124,364) 13.9% (1,469,874) (8,624,614) (7,183,244) Restricted Fund Revenue: Operating 161,888 278,200 58.2% 291,377 415,388 124,011 Capital 127,071 3,744,784 3.4% 3,478,147 4,028,909 550,762 Total Restricted Fund Revenues 288,959 4,022,984 7.2% 3,769,524 4,444,297 674,773 Restricted Fund Expenditures: Operating 422,274 1,254,148 33.7% 299,057 1,191,420 892,362	Zoo Animal Revenue	1,077	-	0%	-	-	-	0%
Capital Labor - - 0.0% 28,503 - (28,503) Capital Material 125,074 812,268 15.4% 174,929 1,224,745 1,049,816 Capital Contracts 473,071 3,805,138 12.4% 944,239 6,681,068 5,736,829 Capital Equipment 93,591 418,491 22.4% 303,382 641,701 338,319 Animal Acquisition 22,228 88,467 25.1% 18,821 77,100 58,279 Total Capital Expenditures 713,965 5,124,364 13.9% 1,469,874 8,624,614 7,183,244 Capital Surplus/(Subsidy) (712,887) (5,124,364) 13.9% (1,469,874) (8,624,614) (7,183,244) Restricted Fund Revenue: Operating 161,888 278,200 58.2% 291,377 415,388 124,011 Capital 127,071 3,744,784 3.4% 3,478,147 4,028,909 550,762 Total Restricted Fund Revenues 288,959 4,022,984 7.2% <td< td=""><td>Total Revenues</td><td>1,077</td><td>-</td><td>-</td><td>-</td><td>-</td><td>-</td><td></td></td<>	Total Revenues	1,077	-	-	-	-	-	
Capital Material 125,074 812,268 15.4% 174,929 1,224,745 1,049,816 Capital Contracts 473,071 3,805,138 12.4% 944,239 6,681,068 5,736,829 Capital Equipment 93,591 418,491 22.4% 303,382 641,701 338,319 Animal Acquisition 22,228 88,467 25.1% 18,821 77,100 58,279 Total Capital Expenditures 713,965 5,124,364 13.9% 1,469,874 8,624,614 7,183,244 Capital Surplus/(Subsidy) (712,887) (5,124,364) 13.9% (1,469,874) (8,624,614) (7,183,244) Restricted Fund Revenue: Operating 161,888 278,200 58.2% 291,377 415,388 124,011 Capital 127,071 3,744,784 3.4% 3,478,147 4,028,909 550,762 Total Restricted Fund Revenues 288,959 4,022,984 7.2% 3,769,524 4,444,297 674,773 Restricted Fund Expenditures: Operating	Capital Expenditures:							
Capital Contracts 473,071 3,805,138 12.4% 944,239 6,681,068 5,736,829 Capital Equipment 93,591 418,491 22.4% 303,382 641,701 338,319 Animal Acquisition 22,228 88,467 25.1% 18,821 77,100 58,279 Total Capital Expenditures 713,965 5,124,364 13.9% 1,469,874 8,624,614 7,183,244 Capital Surplus/(Subsidy) (712,887) (5,124,364) 13.9% (1,469,874) (8,624,614) (7,183,244) Restricted Fund Revenue: Operating 161,888 278,200 58.2% 291,377 415,388 124,011 Capital 127,071 3,744,784 3.4% 3,478,147 4,028,909 550,762 Total Restricted Fund Revenues 288,959 4,022,984 7.2% 3,769,524 4,444,297 674,773 Restricted Fund Expenditures: Operating 422,274 1,254,148 33.7% 299,057 1,191,420 892,362	Capital Labor	-	-	0.0%	28,503	-	(28,503)	0.0%
Capital Equipment 93,591 418,491 22.4% 303,382 641,701 338,319 Animal Acquisition 22,228 88,467 25.1% 18,821 77,100 58,279 Total Capital Expenditures 713,965 5,124,364 13.9% 1,469,874 8,624,614 7,183,244 Capital Surplus/(Subsidy) (712,887) (5,124,364) 13.9% (1,469,874) (8,624,614) (7,183,244) Restricted Fund Revenue: Operating 161,888 278,200 58.2% 291,377 415,388 124,011 Capital 127,071 3,744,784 3.4% 3,478,147 4,028,909 550,762 Total Restricted Fund Revenues 288,959 4,022,984 7.2% 3,769,524 4,444,297 674,773 Restricted Fund Expenditures: Operating 422,274 1,254,148 33.7% 299,057 1,191,420 892,362	Capital Material	125,074	812,268	15.4%	174,929	1,224,745	1,049,816	14.3%
Animal Acquisition 22,228 88,467 25.1% 18,821 77,100 58,279 Total Capital Expenditures 713,965 5,124,364 13.9% 1,469,874 8,624,614 7,183,244 Capital Surplus/(Subsidy) (712,887) (5,124,364) 13.9% (1,469,874) (8,624,614) (7,183,244) Restricted Fund Revenue: Operating 161,888 278,200 58.2% 291,377 415,388 124,011 Capital 217,071 3,744,784 3.4% 3,478,147 4,028,909 550,762 Total Restricted Fund Revenues 288,959 4,022,984 7.2% 3,769,524 4,444,297 674,773 Restricted Fund Expenditures: Operating 422,274 1,254,148 33.7% 299,057 1,191,420 892,362	Capital Contracts	473,071	3,805,138	12.4%	944,239	6,681,068	5,736,829	14.1%
Total Capital Expenditures 713,965 5,124,364 13.9% 1,469,874 8,624,614 7,183,244 (Capital Surplus/(Subsidy) (712,887) (5,124,364) 13.9% (1,469,874) (8,624,614) (7,183,244) (Restricted Fund Revenue: Operating 161,888 278,200 58.2% 291,377 415,388 124,011 Capital 127,071 3,744,784 3.4% 3,478,147 4,028,909 550,762 Total Restricted Fund Revenues 288,959 4,022,984 7.2% 3,769,524 4,444,297 674,773 (Restricted Fund Expenditures: Operating 422,274 1,254,148 33.7% 299,057 1,191,420 892,362	Capital Equipment	93,591	418,491	22.4%	303,382	641,701	338,319	47.3%
Capital Surplus/(Subsidy) (712,887) (5,124,364) 13.9% (1,469,874) (8,624,614) (7,183,244)	Animal Acquisition	22,228	88,467	25.1%	18,821	77,100	58,279	24.4%
Restricted Fund Revenue: Operating	Total Capital Expenditures	713,965	5,124,364	13.9%	1,469,874	8,624,614	7,183,244	17.0%
Operating 161,888 278,200 58.2% 291,377 415,388 124,011 Capital 127,071 3,744,784 3.4% 3,478,147 4,028,909 550,762 Total Restricted Fund Revenues 288,959 4,022,984 7.2% 3,769,524 4,444,297 674,773 Restricted Fund Expenditures: Operating 422,274 1,254,148 33.7% 299,057 1,191,420 892,362	Capital Surplus/(Subsidy)	(712,887)	(5,124,364)	13.9%	(1,469,874)	(8,624,614)	(7,183,244)	17.0%
Operating 161,888 278,200 58.2% 291,377 415,388 124,011 Capital 127,071 3,744,784 3.4% 3,478,147 4,028,909 550,762 Total Restricted Fund Revenues 288,959 4,022,984 7.2% 3,769,524 4,444,297 674,773 Restricted Fund Expenditures: Operating 422,274 1,254,148 33.7% 299,057 1,191,420 892,362	Restricted Fund Revenue							
Capital 127,071 3,744,784 3.4% 3,478,147 4,028,909 550,762 Total Restricted Fund Revenues 288,959 4,022,984 7.2% 3,769,524 4,444,297 674,773 Restricted Fund Expenditures: Operating 422,274 1,254,148 33.7% 299,057 1,191,420 892,362		161 888	278 200	58 2%	291 377	415 388	124 011	70.1%
Total Restricted Fund Revenues 288,959 4,022,984 7.2% 3,769,524 4,444,297 674,773 Restricted Fund Expenditures: Operating 422,274 1,254,148 33.7% 299,057 1,191,420 892,362	<u> </u>						· ·	86.3%
Restricted Fund Expenditures: Operating 422,274 1,254,148 33.7% 299,057 1,191,420 892,362	l · · ·							84.8%
Operating 422,274 1,254,148 33.7% 299,057 1,191,420 892,362			7,022,304	<i>z.</i> ≥/0	3,703,324	7,777,237	0,7,773	34.870
	•	A22 27A	1 254 148	33 7%	299.057	1 191 420	892 362	25.1%
	Capital	371,430	3,056,268	12.2%	4,124,244	4,581,401	457,158	90.0%
Total Restricted Fund Expenditures 793,705 4,310,416 18.4% 4,423,301 5,772,821 1,349,520								76.6%
Restricted Fund Surplus/(Subsidy) (504,746) (287,432) 175.6% (653,777) (1,328,524) (674,747)	·							49.2%

Cleveland Metroparks Enterprise Operations 6/30/2018

	2017	2017	2017	2018	2018	2018	2018
	YTD Actual	Annual Budget	YTD % of Budget Used	YTD Actual	Annual Budget	Remaining Budget	YTD % of Budget Used
Operating Revenues:							
Concession Sales	1,662,038	4,551,010	36.5%	1,878,677	5,161,700	3,283,023	36.4%
Dock Rentals	689,555	665,000	103.7%	716,694	695,000	(21,694)	103.1%
Chalet Operations	189,428	454,068	41.7%	177,875	425,868	247,993	41.8%
Hayrides	2,625	23,625	11.1%	983	25,000	24,018	3.9%
Aquatics	100,814	206,375	48.8%	113,246	210,450	97,204	53.8%
Damages and Fines	1,125	2,240	50.2%	870	2,240	1,370	38.8%
Total Revenues	2,645,585	5,902,318	44.8%	2,888,344	6,520,258	3,631,914	44.3%
Operating Expenditures:							
Salaries and Benefits	1,296,165	3,107,096	41.7%	1,458,907	3,759,048	2,300,141	38.8%
Contractual Services	36,378	98,267	37.0%	17,657	85,852	68,195	20.6%
Operations	806,810	2,899,247	27.8%	997,596	3,057,853	2,060,256	32.6%
Total Operating Expenditures	2,139,354	6,104,610	35.0%	2,474,161	6,902,753	4,428,593	35.8%
Operating Results - Surplus/(Subsidy)	506,231	(202,292)	350.2%	414,184	(382,495)	(796,679)	208.3%

Cleveland Metroparks Enterprise Operations by Location 6/30/2018

Operating Revenues Operating Expenditures Operating Surplus/(Subsidy)

Merwin's	Merwin's Wharf		Wallace Lake		oncessions	Edgewater Beach House		
2017	2018	2017	2018	2017	2018	2017	2018	
817,942	866,324	23,334	22,855	72,560	67,665	272,559	353,348	
820,439	900,974	21,009	15,710	51,233	57,117	154,470	209,954	
(2,497)	(34,650)	2,325	7,145	21,327	10,548	118,089	143,394	

Operating Revenues Operating Expenditures Operating Surplus/(Subsidy)

Mobile Cond	Mobile Concessions		Concessions	Edgewat	er Pier	East 55th Restaurant	
2017	2018	2017	2018	2017	2018	2017	2018
-	-	17,255	12,679	54,189	38,889	110,183	156,119
1,218	-	17,949	15,848	39,405	35,207	138,008	138,131
(1,218)	-	(694)	(3,170)	14,783	3,682	(27,825)	17,987

Operating Revenues Operating Expenditures Operating Surplus/(Subsidy)

East 55th	East 55th Marina		Emerald Necklace Restaurant		lace Marina	Parking	
2017	2018	2017	2018	2017	2018	2017	2018
602,430	653,182	76,819	105,821	192,803	238,784	112,644	80,576
135,984	103,344	91,515	138,894	79,155	107,878	6,151	9,320
466,446	549,838	(14,696)	(33,073)	113,647	130,907	106,493	71,256

Operating Revenues Operating Expenditures Operating Surplus/(Subsidy)

Chalet		Ledge Lake		Enterprise Adr	ministration	Total		
2017	2018	2017	2018	2017	2018	2017	2018	
192,053	178,857	100,814	113,246	-	-	2,645,585	2,888,344	
170,266	202,760	47,689	53,906	364,860	485,117	2,139,354	2,474,161	
21,786	(23,903)	53,124	59,340	(364,860)	(485,117)	506,231	414,184	

Cleveland Metroparks Nature Shops and Kiosk Operations 6/30/2018

	2017 YTD Actual	2017 Annual Budget	2017 YTD % of Budget Used	2018 YTD Actual	2018 Annual Budget	2018 Remaining Budget	2018 YTD % of Budget Used
Operating Revenues:							
Charges for Services	211,540	556,500	38.0%	187,646	655,000	467,355	28.6%
Total Revenues	211,540	556,500	38.0%	187,646	655,000	467,355	28.6%
Operating Expenditures:	442.654	260.205	42.40/	126.007	226.007	200 400	27.00/
Salaries and Benefits	113,654	268,205	42.4%	126,907	336,097	209,190	37.8%
Contractual Services	3,043	15,112	20.1%	8,485	17,339	8,854	48.9%
Operations	87,109	250,360	34.8%	106,489	289,603	183,114	36.8%
Total Operating Expenditures	203,805	533,677	38.2%	241,881	643,039	401,158	37.6%
Operating Results - Surplus/(Subsidy)	7,735	22,823	-66.1%	(54,236)	11,961	66,197	-553.4%

Capital Expenditures:							
Capital Material	-	-	-	-	-	-	-
Capital Equipment	3,043	3,010	101.1%	-	591	591	0.0%
Total Capital Expenditures	3,043	3,010	101.1%	-	591	591	0.0%
Net Surplus/(Subsidy)	4,692	19,813	-76.3%	(54,236)	11,370	65,606	-577.0%

Cleveland Metroparks
Kiosk/Nature Shop Operations by Location
6/30/2018

Operating Revenues
Operating Expenditures
Operating Surplus/(Subsidy)

North C	hagrin	Rocky River		West (Creek	Hinckley Lake Boat Shop		
2017	2018	2017	2018	2017	2018	2017	2018	
29,601	26,975	57,252	44,426	15,151	12,187	89,524	83,109	
16,143	15,229	35,997	39,562	10,359	9,779	68,921	90,552	
13,458	11,746	21,255	4,864	4,792	2,409	20,603	(7,443)	

Operating Revenues
Operating Expenditures
Operating Surplus/(Subsidy)

Nature Sho	p Mobile	Great Northern Kiosk		Southpar	k Kiosk	Retail Division/Admin	
2017	2018	2017	2018	2017	2018	2017	2018
20,013	8,185	-	-	-	-	-	-
513	830	1,932	4,030	1,669	-	68,272	63,743
19,499	7,355	(1,932)	(4,030)	(1,669)	-	(68,272)	(63,743)

Operating Revenues
Operating Expenditures
Operating Surplus/(Subsidy)

Nature Shop	Edgewater	Total			
2017	2018	2017	2018		
-	12,763	211,540	187,646		
-	18,156	203,805	241,881		
-	(5,393)	7,735	(54,236)		

CLEVELAND METROPARKS ACCOUNTS RECEIVABLE AND INVESTMENTS SCHEDULES FOR THE MONTH ENDED JUNE 30, 2018

ACCOUNTS RECEIVABLE

RANGER/COURT FINES RECEIVABLE

\$25,082,856

Current	30 Days	60 Days	90 Days	Total
\$670,594	\$105,855	\$36,757	\$320,523	\$1,133,729

Total
\$36,471

INVESTMENTS

Date Placed	Bank	Description		Days of Duration	Rate	Date of Maturity	Interest Earned	EOM Balance
06/01/18	PNC Bank	Money Market	(A)	29	0.99%	06/30/18	\$6,365	\$7,980,796
06/01/18	Fifth Third Securities	Money Market	(B)	29	1.53%	06/30/18	\$3,909	\$3,163,015
Various	Fifth Third Securities	Certificates of Deposit	(C)	29	Various	Various	\$886	\$1,500,000
06/01/18	STAR Ohio	State pool	(D)	29	2.02%	06/30/18	\$19,124	\$11,771,363
06/01/18	STAR Plus	State pool	(F)	29	1.97%	06/30/18	\$1,059	\$667,682

(A) Government Performance Money Market Account.

Investment balance ranged from \$11,974,431 to \$7,980,796 in June.

(B) Federated Government Money Market Account used to temporarily reinvest Brokered Certificate of Deposit interest payments. Investment balance ranged from \$2,908,221 to \$3,163,015 in June.

(C) Brokered Certificates of Deposit.

Maturities range from 6/14/18 through 10/07/19 at rates from 0.90% to 1.30%.

(D) State Treasurer's Asset Reserve (STAR Ohio).

Investment balance ranged from \$11,752,239 to \$11,771,363 in June.

(F) State Treasurer's Asset Reserve Plus Account (STAR Plus)

Investment balance ranged from \$666,622 to \$667,682 in June.

Source: William Chorba, CFO

07/12/18

CHIEF EXECUTIVE OFFICER'S REPORT

JULY 19, 2018

ACTION ITEMS.

(a) Appointment/Swearing in of Chief Ranger

(Originating Source: Brian M. Zimmerman, Chief Executive Officer)

The creation of the Cleveland Metropolitan Park District Police Department was made possible on June 14, 1920 when the Board of Park Commissioners passed Resolution #315 which called for maintaining "...general peace and order of the park." The first patrolman to be hired was Charles L. Fox. It wasn't until 1947, however, when James Hoy was hired as the department's first chief.

In the years that followed, not only have many acres of land been added to Cleveland Metroparks, the personnel for the Ranger Department has grown as well. Currently, the Park District rangers patrol more than 23,000 acres of land.

Today Katherine M. Dolan will be appointed as the Ranger Department's 11th chief. Katherine Dolan is currently serving as a Captain with the City of Cleveland Heights, Ohio. In her more than 17 years of experience in law enforcement, she has served as Patrol Officer, Detective, Drug Enforcement Administration, Sergeant, Lieutenant, and currently Captain. Katherine holds a Master of Science in Criminology from the University of Cincinnati, and a Bachelor of Science in Criminal Justice (*Cum Laude*) from the University of Toledo.

Cleveland Metroparks Rangers have a long history of dedication to the Park District and to Northeast Ohio. Chief Dolan is committed to the safety and security of our park visitors, and will continue to move the department forward, as first started by Chief Hoy.

RECOMMENDED ACTION:

That the Board appoint Katherine M. Dolan as Chief Ranger for Cleveland Metroparks, effective July 19, 2018.

ACTION ITEMS (cont.)

(b) 2018 Budget Adjustment No. 4

(Originating Sources: William Chorba, Chief Financial Officer/Brian M. Zimmerman, Chief Executive Officer)

The following amendments are requested for Board approval:

			EVELAND MI					
	Original Budget							
Object Code	Object Description	Baseline Budget	Carry Over Encumbrances	Total	Total Prior Budget Amendments	Proposed Amendment #4 7/19/2018	Total	
			OPERAT	ING				
			OPERAT	ING			1	
51 52 53 54	Salaries Employee Fringe Benefits Contractual Services Office Operations Operating Subtotal	\$ 49,001,929 18,199,468 14,597,705 25,120,411 106,919,513	\$ 18,271 1,217,528 1,162,729 2,398,528	\$ 49,001,929 18,217,739 15,815,233 26,283,140 109,318,041	\$ (14,381) (46,464) 70,080 82,988 92,223		\$ 49,001,020 18,180,266 15,881,313 26,396,630 109,459,229	
			CAPIT	AL	!	!	•	
572 572	Capital Labor Capital Materials	1,075,000 5,157,791	- 522,220	1,075,000 5,680,011	66,401	- (191,563) E	1,075,000 5,554,849	
573 574 575	Capital Contracts Capital Equipment Zoo Animals	24,848,552 2,419,599 75,000	5,933,878 368,707 2,100	30,782,430 2,788,306 77,100	3,389,798 294,867 -	335,519 F - -	34,507,747 3,083,173 77,100	
576	Land Capital Subtotal	4,196,000 37,771,942	2,181 6,829,086	4,198,181 44,601,028	3,751,066	300,000 G 443,956	4,498,181 48,796,050	
	TOTALS							
	Grand totals	\$ 144,691,455	\$ 9,227,614	\$ 153,919,069	\$ 3,843,289	\$ 492,921	\$ 158,255,279	

An explanation of the adjustments, by category, can be found on pages <u>39</u> to <u>42</u>. The net effect of all adjustments is an increase of \$492,921, all of which is provided for by increased revenue, donations, grants, or other restricted funds.

RECOMMENDED ACTION:

That the Board of Park Commissioners approve the 2018 Budget Adjustment No. 4 for a total increase of \$492,921 as delineated on pages **39** to **42**.

ACTION ITEMS (cont.)

(c) Authorization of Land Acquisition: Kucia Property, Bedford Reservation (±1.1 acres) (Originating Sources: Brian M. Zimmerman, Chief Executive Officer/Rosalina M. Fini, Chief Legal & Ethics Officer/Kyle G. Baker, Director of Real Estate & Senior Assistant Legal Counsel/Isaac D. Smith, Conservation Program Manager/Stephanie Kutsko, Land Protection Manager)

The Kucia Property is located at 15009 Schreiber Road in the City of Maple Heights and adjacent on two sides to Bedford Reservation at the entrance to Dunham Park (reference map, page <u>43</u>). Dunham Park consists of ±49.9 acres of greenspace and was acquired through a long-term lease from the City of Maple Heights, approved through Board Resolution No. 18-01-010, and officially signed into effect on June 22, 2018. Dunham Park is the first park property held within the municipal boundary of Maple Heights in Cleveland Metroparks 101-year history. Cleveland Metroparks staff are currently developing a master plan for Dunham Park which will include improvements to the park entrance, picnic area, and restrooms.

Cleveland Metroparks has the opportunity to acquire the Kucia Property in fee simple title. The acquisition of the Kucia Property will buffer the newly acquired Dunham Park and provide an opportunity to create a more visible and welcoming entrance to the park from Schreiber Road. The acquisition of this 1.1-acre property will enhance the reservation by buffering the open space and parking area of Dunham Park and providing opportunities for improved stormwater management.

RECOMMENDED ACTION:

That the Board authorize the acquisition of fee simple title of ± 1.1 acres as hereinabove described, from Gail C. Kucia and Carl M. Kucia, for a purchase price of \$75,900 subject to the approval of the environmental assessment report and evidence of title, including exceptions to title, by the Chief Legal and Ethics Officer; further, that the Board authorize the Chief Executive Officer to execute agreements, together with supplemental instruments related thereon, if any, as deemed necessary or appropriate and in form acceptable to the Chief Legal & Ethics Officer.

(d) Authorization to Enter into Grant Agreement and Commit Matching Funds (Beecher's Brook and Jackson Field)

(Originating sources: Joseph Roszak, Chief Operating Officer/Terry Robison, Director of Natural Resources/Jennifer Grieser, Senior Natural Areas Manager – Urban Watersheds/Natalie Ronayne, Chief Development Officer/Kristen Trolio, Grants Manager)

The Ohio Environmental Protection Agency offers financial assistance under Section 319(h) of the Clean Water Act to implement projects to reduce non-point source pollutants and restore streams throughout the state. Cleveland Metroparks has submitted and received two grant awards under the FFY 2018 program for two projects in the

ACTION ITEMS (cont.)

Chagrin River watershed: 1) restoration of a segment of the mainstem of the Chagrin River at Jackson Field in South Chagrin Reservation and 2) restoration of a segment of Beecher's Brook, a headwater tributary to the Chagrin River in North Chagrin Reservation.

1) The Chagrin River flows along the eastern border of South Chagrin Reservation. The streambanks along the 500-lf-reach of the Chagrin River that flows adjacent to Jackson Field are steep and severely eroding, causing increased sediment loads in the river and, in turn, pollution of high-quality water resources downstream of the project site. This stretch of the Chagrin River has also lost access to its floodplain, further destabilizing the area and resulting in increased flashiness downstream. This project will use natural channel design and bioengineering to restore ±500-lf of streambank and ±0.25 acres of floodplain along this stretch of the Chagrin River. See map on page 44 for project location.

The Section 319(h) project budget is as follows:

TOTAL	\$381,180
Cleveland Metroparks*	152,472
Section 319(h)	\$228,708

*(\$100,000 from NEORSD Stormwater Management Reimbursement Fund)

2) Along the ±350-lf reach of Beecher's Brook located adjacent to the Wilson Mills Trailhead in North Chagrin Reservation, the streambanks are also steep and severely eroding, again causing increased sediment loads in the river and pollution of high-quality water resources downstream of the project site. See map on page 45 for project location. This project will use natural channel design and bioengineering to restore ±350-lf of streambank along this stretch of stream. This project will also remove a manmade drop structure at this location and will install a fish ramp, or similar structure. This drop structure acts as a barrier to fish passage evidenced by Cleveland Metroparks past fish sampling efforts in this stretch of stream. To further contribute to the health of this stream, this project will remove the existing 12 ft box culvert at this location and replace with a 22 ft buried-bottom culvert.

The Section 319(h) project budget is as follows:

TOTAL	\$302,550
Cleveland Metroparks	121,020
Section 319(h)	\$181,530

RECOMMENDED ACTION:

That the Board authorize the Chief Executive Officer to enter into a grant agreement with the Ohio Environmental Protection Agency for ±\$410,238; to commit ±\$273,492 from Cleveland Metroparks in the form of cash and in-kind staff contributions as match dollars for the project; that the Board authorize the Chief Executive Officer to enter into agreement and execute any other documents as may be required to complete the projects; form of document(s) to be approved by Chief Legal and Ethics Officer.

ACTION ITEMS (cont.)

(e) Authorization to Enter into Grant Agreement and Commit Match Funds (Wildlife Conservation Society Climate Adaptation Fund)

(Originating Sources: Joseph Roszak, Chief Operating Officer/Terry Robison, PhD, Director of Natural Resources/Constance Hausman, PhD, Plant and Restoration Ecologist/Kristen Trolio, Grants Manager)

Chagrin River Watershed Partners, Inc. (CRWP) received an award from the Wildlife Conservation Society Climate Adaptation Fund to enhance the health of forests draining to high-quality streams in the Chagrin and lower Grand River watersheds. Funded by the Doris Duke Charitable Foundation, the goal of the Climate Adaptation Fund is to help species, ecosystems, and human communities adapt to climate change. One of 12 projects funded nationwide, the \$181,152 award will be matched with \$184,123 in cash and in-kind services to maintain and enhance the benefits that healthy forests and streams provide.

Forests in northeast Ohio provide many important values to communities including scenic beauty, recreation, stormwater management and flood control, and cleaner air and water. However, climate change may alter our forest ecosystems and interact with and intensify many other stressors including deer browse, pests, pathogens, and invasive species. These stressors are projected to continue intensifying in the future, altering forests as we know them. The project partners will develop and use forest management techniques focusing on enhancing native species regeneration and diversity, promoting structural complexity, and controlling invasive species to mitigate the effects of climate change and other stressors on forest ecosystems. Stream and forest assessments will be conducted as part of a long-term monitoring effort and the data will be used to adapt management approaches for optimal resiliency. Detailed monitoring data will be shared, and outreach efforts will include workshops, field-based training, and video explaining healthy forests and the climate threats that affect them.

Project partners and local funders include Cleveland Metroparks, Holden Forests & Gardens, Lake Metroparks, Geauga Park District, Lake County Soil and Water Conservation District, Lake County Stormwater Management Department, Western Reserve Land Conservancy Dominion watershed mini-grant program, Village of Gates Mills, Village of Moreland Hills, Think Media Studios, Old Woman Creek National Estuarine Research Reserve, Lake Erie Allegheny Partnership for Biodiversity, Cleveland Museum of Natural History Trout Club, and Ohio Central Basin Steelheaders.

Cleveland Metroparks efforts include:

- conducting forest assessment and management activities at targeted sites in North and South Chagrin reservations;
 - sharing data on field assessments prior to and post management activities;
 - participating in meetings, outreach, and project reporting requirements.

ACTION ITEMS (cont.)

Cleveland Metroparks share of the project costs are as follows:

CRWP \$30,000

Matching funds 30,000 (\$20,000 in-kind, \$10,000 cash)

Total Project: \$60,000

RECOMMENDED ACTION:

That the Board approve the authorization to enter into a grant agreement with the Chagrin River Watershed Partners for ±\$30,000; to authorize and agree to obligate funds and in-kind staff contributions in the amount ±\$30,000 required to satisfactorily complete the proposed project and become eligible for reimbursement under the terms and conditions of the program; and further, that the Board authorize the Chief Executive Officer to enter into agreement and execute any other documents as may be required to accept the grant; form of document(s) to be approved by Chief Legal and Ethics Officer.

(f) Olmsted Historical Society – Frostville Museum Lease Extension (Originating Source: Joseph V. Roszak, Chief Operating Officer)

Founded in 1953, Cleveland Metroparks affiliate Olmsted Historical Society (OHS) operates a living history museum in Rocky River Reservation. Park visitors learn about 19th century township history and enjoy special events such as a weekly farmer's market, historical reenactments and holiday celebrations. OHS has long planned a schoolhouse for their re-created village and, after raising the match money, they received an Ohio Facilities Construction Commission Community Grant for \$50,000 to complete construction of a historic one-room schoolhouse at Frostville Museum in Rocky River Reservation. Cleveland Metroparks wishes to support the grant requirements by extending the affiliate agreement to 10 years from construction completion, April 30, 2029. The schoolhouse will allow OHS to expand their curriculum and offer an authentic 19th century classroom experience to local children on field trips to the museum.

RECOMMENDED ACTION:

That the Board authorize an extension of the term of the existing license agreement with Olmsted Historical Society to April 30, 2029, in the form to be approved by the Chief Legal & Ethics Officer.

(g) Authorization to Enter into Contract for Horseback Riding Event Center Concession (Originating Sources: Brian M. Zimmerman, Chief Executive Officer/Rosalina M. Fini, Chief Legal & Ethics Officer/Joseph V. Roszak, Chief Operating Officer/Katie McVoy, Assistant Legal Counsel)

Background

The Brecksville Stables occupy a portion of Brecksville Reservation located at 11921 Parkview Road in the City of Brecksville. Between 2010 and 2016, two concessionaires – Brecksville Stables, Inc. and Slosar Properties, LLC, operated Brecksville Stables as a horse boarding facility. Cleveland Metroparks is interested in pursuing a different use of Brecksville Stables than boarding.

ACTION ITEMS (cont.)

Dressage is a type of horseback riding where horse and rider are expected to perform from memory a series of predetermined moves which require significant training and skill. Dressage events typically take place in an arena in which the horse and rider perform and judges rate the performance. At its highest level, dressage is an Olympic sport, but many dressage organizations provide opportunities for riders of all skill levels.

Classical Attraction Dressage Society ("CADS") is this type of dressage society concessionaire – a non-profit organization whose goal is to promote the advancement and sport of dressage in Northeast Ohio, as well as providing horsemanship education for riders of all ages, experience and skill levels.

Proposed CADS Concession/Management Agreement

Cleveland Metroparks would like to enter into an agreement with CADS for a pilot concession/management program to operate Brecksville Stables as a horseback riding event center, with a focus on dressage.

Under the agreement, CADS will occupy the Brecksville Stables, including using two of the stable barns, offices and arena, two fenced outdoor paddocks, outside arena, and equipment barn. Cleveland Metroparks and CADS will have shared use of certain overflow parking and a paved turn-around located around the stables. Cleveland Metroparks will maintain control of the paved parking area near the stables and all bridle trails in the area. CADS welcomes continued use of all areas surrounding Brecksville Stables by Cleveland Metroparks visitors, including horseback riders.

No boarding will take place at Brecksville Stables. Instead, under the agreement, CADS will hold between thirty-six to forty-two events per year, including summer and winter dressage shows, dressage clinics, organized trail rides, extreme trail challenges (which will take place inside either the indoor or outdoor arena), and youth summer camps. The public will be welcome to participate in all CADS programs, whether as participants or spectators.

The term of the agreement shall be from August 1, 2018 through July 31, 2021. CADS shall pay to Cleveland Metroparks a fee of Seven Thousand Five Hundred Dollars (\$7,500) per year for each of the three years of the agreement.

RECOMMENDED ACTION:

That the Board authorize the Chief Executive Officer to enter into an agreement with Classical Attraction Dressage Society for a pilot concession/management agreement from August 1, 2018 through July 31, 2021 for the operation of a horseback riding event center with an annual fee payable by CADS to Cleveland Metroparks of Seven Thousand Five Hundred Dollars (\$7,500) per year. The agreement will be entered into a form approved by Cleveland Metroparks Chief Legal and Ethics Officer.

ACTION ITEMS (cont.)

(h) Professional Services Agreement – RFQ No. 6357: RainForest Facility Improvement Assessment – Cleveland Metroparks Zoo

(Originating Sources: Sean E. McDermott, P.E., Chief Planning and Design Officer/Christopher W. Kuhar, Ph.D., Zoo Executive Director/Christopher Widdowson, Architect)

Background:

On June 1, 2018 Cleveland Metroparks issued a Request for Qualifications (RFQ No. 6357) for professional design services and invited qualified design professionals to submit their qualifications relative to the performance of a facility improvement assessment for the Cleveland Metroparks Zoo RainForest. The RainForest remains one of the most popular exhibits among those at the Zoo and houses over 10,000 plants and 600 animals. Opened to much acclaim in 1992, the RainForest has proven a destination for families and tourists in its unique two-acre, two-level habitat. The operation and use of the RainForest relies upon a unique and complex HVAC system that is responsible for maintaining high minimum temperatures with high relative humidity. Furthermore, the second level features nose to nose views of Bornean Orangutans in an expansive space capped with a landmark geodesic dome.

In order to properly plan for future needs, staff has prepared the RFQ for a qualified firm to perform a holistic condition assessment of the RainForest. The assessment will analyze the condition of all major building systems and components, with a concentration on the HVAC system and geodesic dome. Once complete, the assessment can inform decisions on the needs and priorities related to maintenance and upgrades at the RainForest.

RFQ Response and Analysis:

Eight (8) firms interested in providing such services responded to RFQ No. 6357. Qualifications were reviewed by a review panel of Cleveland Metroparks staff, including Sean McDermott, Andy Simons, Christopher Widdowson and Christopher Lowe.

Pursuant to Ohio Revised Code section 153.69 the top three (3) firms were ranked in order of most qualified. Wiss, Janey, Elstner Associates, Inc. ("Wiss Janey") has been identified as the most qualified. Wiss Janey's team includes Van Auken Akins (architect), Scheeser Buckley Mayfield (mechanical engineers), Lerch Bates (elevator consultant), Regency Construction (cost estimating), EA Group (environmental). Wiss Janey's history of work includes extensive

RainForest Facility Improvement Assessment Firm Respondents RFQu No. 6357

Firm	Ranking
Bialosky Cleveland	3
Cannon Design	2
Emerald Built Environments	
HWH Arrchitects, Engineers, and Planners	
Peninsula Architects	
TEC inc. Engineering & Design	
Terracon Consultants, Inc.	
Wiss, Janney, Elstner Associates, Inc.	1

ACTION ITEMS (cont.)

experience with building envelope and infrastructure evaluation and their team meets the needs for all other components of the assessment. Following the top ranking of Wiss Janey, a proposal for the desired services was requested.

Proposal Analysis:

A proposal was requested from Wiss Janey to conduct a facility condition assessment to evaluate the physical condition and anticipated life expectancy of building systems and assemblies, and develop a list of proposed renovation and replacement items for the building exterior, building interiors, life safety and health standards, barrier-free accessibility, building upgrades and improvements, MEP, fire protection systems, and security systems within the RainForest. The facility assessment will consist of document reviews, interviews with Cleveland Metroparks Zoo personnel, field investigations, a report of findings with an opinion of probable construction cost. The tasks associated with the current scope, which are to be performed for a lump sum fee of \$141,600, are as follows:

- Document Review and Interviews
- Facility Assessment and Review
 - o Exterior Building Assessment
 - o Interior Building Assessment
 - House Boiler Assessment
 - o Building Utility and Operations Systems Assessment
 - o Building Security Assessment
 - o Building Life Safety Review and Health Hazards
 - o Building Energy Evaluation
 - o Building Upgrade Analysis
 - o Construction Cost Estimating
 - o Water Infiltration Testing
 - o Infrared Thermographic Survey of Low-Slope Roofing
 - o Temperature and Relative Humidity Monitoring
 - o Close-Range Assessment at Atrium Areas
- Progress and Final Scoping Meetings
- Report of Findings

During the performance of the scope of work additional supplemental services may be identified including but not limited to intensive building envelope testing, intensive leak detection testing, temperature and humidity monitoring, exploratory openings, material, geotechnical or environmental testing, close-up inspections utilizing ropes or scaffolding, intensive electrical systems analysis and/or physical MEP equipment testing. If these, or other, additional services are necessary they will be added to the contract following the Cleveland Metroparks procurement procedures.

RECOMMENDED ACTION:

That the Board authorize the Chief Executive Officer to enter into a contract with Wiss, Janey, Elstner Associates Inc. as the most qualified firm for RFQ #6357 – RainForest Facility Improvement Assessment, Cleveland Metroparks Zoo, for the lump sum amount of \$141,600 for the performance of a facility assessment as outlined above in a form acceptable to the Chief Legal and Ethics Officer, pursuant a proposal dated July 13, 2018.

ACTION ITEMS (cont.)

(i) RFP #5968: Authorization for Camel Ride Operation Contract Extension at Cleveland Metroparks Zoo

(Originating Source: Christopher Kuhar, Executive Director, Cleveland Metroparks Zoo)

Background

The Australian Adventure area of Cleveland Metroparks Zoo contains an arena that allows for camel rides. These rides not only provide a revenue opportunity, netting approximately \$60,000 for Cleveland Metroparks on an annual basis, but they are an opportunity for guests to get close to animals to make an inspiring connection. A three-year contract for camel ride operations was awarded to JK Animal Adventures in 2014 with the opportunity for the Board to renew the contract for three additional years (RFP#5968). In this contract, JK Animal Adventures operates the ride and receives 60% of the revenue while Cleveland Metroparks receives 40% of the revenue. This contract was extended for one year on March 13, 2018 and will expire March 12, 2019.

Proposal

Cleveland Metroparks Zoo requests to extend this contract for one additional year through March 12, 2020. This would be the third year of the three-year extension authorized in the original Action Item. The terms of the contract would remain consistent with the 2018 contract extension.

RECOMMENDED ACTION:

That the Board authorize the Chief Executive Officer to enter into a contract amendment with *JK Animal Adventures* for one additional year from March 13, 2019 through March 12, 2020 and ratify the current contract. This contract will be entered in a form approved by Cleveland Metroparks Chief Legal and Ethics Officer.

(j) Amendment of Resolution #17-09-131 Management Services for Body Art, Caricature, and Digital Photo Services at Cleveland Metroparks Zoo

(Originating Source: Christopher W. Kuhar, Executive Director, Cleveland Metroparks Zoo/Tim Savona, Director of Revenue Development)

On September 7, 2017, by Board Resolution #17-09-131, the Board of Park Commissioners approved a Management Services Agreement with Images Everywhere Specialty Services ("Images Everywhere") for Body Art, Caricature, and Digital Photo Services at Cleveland Metroparks Zoo. The original contract obligates Images Everywhere to pay an annual commission of \$100,000 or 25% of sales, whichever is greater. Upon implementation of the Action Item, contract and construction delays have prevented a full season of operation in Year 1. The parties conferred and determined that a minimum remittance of \$70,000 in 2018 is warranted. Upon Board Approval, Images Everywhere will be responsible for a commission of \$70,000 or 25% of sales, whichever is greater, in 2018 and a commission of \$100,000 or 25% of sales, which is greater, in the remaining years of the contract.

ACTION ITEMS (cont.)

RECOMMENDED ACTION:

That the Board authorize the Chief Executive Officer to enter into an amended Agreement with Images Everywhere Specialty Services, as summarized above, for Body Art, Caricature, and Digital Photo Services at the Zoo. Images Everywhere Specialty Services will be responsible for a commission of \$70,000 or 25% of sales, whichever is greater, in 2018. The remaining terms of the agreement shall remain. This contract will be entered into a form approved by Cleveland Metroparks Chief Legal and Ethics Officer.

AWARD OF BIDS:

RECOMMENDED ACTION:

THAT THE BOARD AUTHORIZE THE FOLLOWING BID AWARDS:

(a) Ohio Co-Op #6351: Fuel and Heat Oil (Amendment to Resolution No. 18-06-086

from June 19, 2018 Board Meeting) (see page 22);

(b) <u>Bid #6354</u>: 2018 Trail Asphalt Improvements: Acacia and Rocky River

Reservations (see page <u>23</u>);

(c) <u>Bid #6355</u>: 2018 Pavement Markings (see page <u>25</u>);

(d) <u>Bid #6356</u>: Various Paper Products and Trash Can Liners (see page <u>26</u>);

(e) Sole Source #6362: Yellow Dog Software Solutions, LLC Inventory Management

System (see page <u>28</u>); and

(f) Sole Source #6365: Various Meats (see page 30).

AWARD OF BIDS (cont.):

AMENDMENT TO OHIO CO-OP #6351 SUMMARY:

(Originally approved at the June 19, 2018 Board Meeting by Resolution No. 18-06-086):

FUEL and HEAT OIL to be supplied on an "as needed" basis to various locations throughout Cleveland Metroparks for a one (1) year period beginning July 1, 2018 through June 30, 2019

HIGHLIGHTS AT A GLANCE
07/01/2017 - 06/30/2018
Expenditure = \$800,000
07/01/2018 - 06/30/2019
Estimate = \$850,000

Cleveland Metroparks purchased fuel and heat oil for various vehicles and equipment throughout the Park District from July 1, 2017 through June 30, 2018 from Ports Petroleum Company Inc., through the State of Ohio Cooperative Purchasing Program, contract renewal number RS903113. Cleveland Metroparks staff recommends leveraging the State of Ohio cooperative once again for the time period of July 1, 2018 through June 30, 2019. Usage of the State Cooperative pricing last year proved to be a valid choice as the static differential that is added to the index-driven per gallon price kept costs at or below market in most cases. The table below indicates the fuel types the Park District intends to utilize.

- FUEL TYPE -
87 Unleaded Transport
87 Unleaded Tank wagon
Premium Diesel Clear and Dyed Tank wagon
#2 Heat Oil Tank wagon

Note: At the time of the June agenda's publication the State of Ohio had yet to select/award Ohio Contract Number RS900619 which went into effect beginning July 1, 2018. Cleveland Metroparks next Board meeting was scheduled for July 19, 2018 which would have left the Park District without a fuel supplier for 19 days. It was the recommendation of the Procurement Director and Chief Financial Officer that the Board accept State Contract Number RS900619 from the designated bidder who turned out to be **Great Lakes Petroleum**-conditionally (until the awarded vendor is declared by the state) so that the flow of goods/services is uninterrupted to Cleveland Metroparks and the patrons served.

No. 18-06-086:

It was moved by Vice President Berry, seconded by Vice President Rinker and carried, to authorize the award for Ohio Co-Op #6351 to Great Lakes Petroleum, -a supplier to be announced and confirmed at the Board meeting of July 19, 2018 for the purchase of fuels and heat oil on an "as needed" basis for a one-year period to various locations throughout Cleveland Metroparks beginning July 1, 2018 through June 30, 2019, at the unit prices noted in the Daily OPIS Summary for a total cost **not to** exceed \$850,000, in full cooperation with State of Ohio Contract Number RS900619. In the event the log of consumption approaches 90% of the estimate, an action item will be presented to the Board requesting an increase.

Vote on the motion was as follows:

Ayes: Ms. Berry, Messrs. Moore and Rinker.

Nays: None.

AWARD OF BIDS (cont.):

<u>BID #6354 SUMMARY</u>: 2018 TRAIL ASPHALT IMPROVEMENTS ACACIA AND ROCKY RIVER RESERVATIONS

(Originating Sources: Joseph V. Roszak, Chief Operating Officer/Jim Rodstrom, Director of Construction)

Cleveland Metroparks Park Operations Department has taken inventory and condition assessments of degraded asphalt all-purpose trail throughout the Park District. Based on those assessments, two sections of trail were identified that warrant a new 1-1/2" thick asphalt surface course. This site improvement project includes the resurfacing and paving of approximately 49,394 square yards (8.80 miles) total of existing asphalt all-purpose trail throughout Acacia and Rocky River Reservations.

The scope of work includes the resurfacing of the following asphalt all-purpose trails:

1. Acacia Trail Resurfacing - Acacia Reservation

1-1/2" asphalt overlay of approximately 17,786 square yards (3.40 miles) of existing all-purpose trail pavement throughout Acacia Reservation. Asphalt transition grinding of 360 square yards and 1,790 square yards of full depth asphalt pavement trail construction prior to the asphalt overlay. In addition, 150 square yards of existing pavement removal with topsoil, seeding, and mulching restoration.

2. Rocky River Trail Resurfacing - Rocky River Reservation

1-1/2" asphalt overlay of approximately 31,609 square yards (5.40 miles) of existing all-purpose trail pavement on the northern half of Rocky River Reservation from Detroit Road to Puritas Avenue. Asphalt transition grinding of 651 square yards and 56 square yards of full depth asphalt pavement trail removal and replacement prior to the asphalt overlay. In addition, 2 manhole castings adjusted to grade and trail pavement markings replaced in-kind.

Bids were received on July 11, 2018 and are tabulated below:

Bidder	Total Lump Sum Bid	
Barbicas Construction Co.	\$467,466	
Chagrin Valley Paving	\$495,400	
Karvo Companies	\$488,000	
Engineer's Estimate	\$500,000	

2018 Budget Code: 4015001-572002-PA10005

Staff recommends awarding the **Lump Sum Base Bid** to the lowest and best bidder, **Barbicas Construction Co.** Barbicas has successfully completed Cleveland Metroparks 2016 and 2017 Asphalt Parking Lot Improvements, and the 2017 Parkway Asphalt Pavement Improvements. In addition, they have successfully completed similar projects for other northeast Ohio public agencies. They have been in business for 28 years and are ODOT prequalified for asphalt paving work specializing in county, municipal, and commercial paving as well as ODOT projects.

AWARD OF BIDS (cont.):

RECOMMENDED ACTION:

That the Board authorize the Chief Executive Officer to enter into a contract with **Barbicas**Construction Co. as the lowest and best bidder for Bid #6354, 2018 Trail Asphalt
Improvements for the lump sum base bid amount of \$467,466. In the event that the
bidder cannot satisfy their bid, the award will be given to the next successive bidder who
the Board, in its discretion, has reflected in the minutes as being the next lowest and best
bidder who can satisfy the bid. The difference in cost and all related costs to the
difference will be assumed by the original bidder and/or surety. Form of contract to be
approved by the Chief Legal and Ethics Officer.

AWARD OF BIDS (cont.):

BID #6355 SUMMARY: 2018 PAVEMENT MARKINGS

(Originating Sources: Joseph V. Roszak, Chief Operating Officer/ Jim Rodstrom, Director of Construction)

Each year, the Park District allocates capital funds for renewing roadway striping, stop bars, crosswalks, and other directional and safety symbols throughout various Reservations. The purpose of renewing the striping is to maximize vehicular and pedestrian safety and provide clear information to patrons.

The 2018 pavement marking bid scope of work includes centerline, edgeline, crosswalk, stop bar, turn arrow markings, and bicycle sharrows on 37.5 miles of various sections of parkway in Big Creek, Bradley Woods, Brecksville, Brookside, Garfield Park, Hinckley, Mill Stream Run, North Chagrin, Rocky River, and South Chagrin Reservations.

Bids were received on July 11, 2018 and are tabulated below:

BID #6355 - 2018 PAVEMENT MARKINGS				
Bidder Name Base Bid				
J.D. Striping and Services, Inc.	\$120,937.82			
American Roadway Logistics (ARL)	\$109,500.00			
Oglesby Construction Inc.	\$155,983.00			
Engineer's Estimate \$120,000.00				

Staff recommends awarding the **lump sum bid** to the lowest and best bidder, **American Roadway Logistics** (ARL). American Roadway Logistics (ARL) has successfully completed the pavement markings contract for Cleveland Metroparks in 2014 and has also performed satisfactorily as the striping subcontractor on the 2011, 2012 and 2013 Asphalt Paving contracts. They have been in business for over 12 years and are pre-qualified to perform numerous ODOT work types including ODOT Work Type 45-Pavement Markings. They specialize in county, municipal, and commercial pavement markings as well as ODOT projects.

2018 Budget Code: 4015001-573001-PA97109

RECOMMENDED ACTION:

That the Board authorize the Chief Executive Officer to enter into a contract with **American Roadway Logistics (ARL)** as the lowest and best bidder for Bid #6355, 2018 Pavement Markings for **the lump sum amount of \$109,500.** In the event that the bidder cannot satisfy the bid, the award will be given to the next successive bidder who the Board, in its discretion, has reflected in the minutes as being the next lowest and best bidder who can satisfy the bid. The difference in cost and all related costs to the difference will be assumed by the original bidder and/or surety. Form of contract to be approved by the Chief Legal and Ethics Officer.

AWARD OF BIDS (cont.):

BID #6356 SUMMARY:

VARIOUS PAPER PRODUCTS AND TRASH CAN LINERS

to be supplied on an "as needed" basis to Cleveland Metroparks Zoo, for a 14-month period, beginning August 1, 2018 through October 31, 2019, with an option to renew for one (1) additional year.

HIGHLIGHTS AT A GLANCE		
2017-2018 Expenditure = \$75,000		
2018-2019 Estimate = \$90,000		

Background

The Procurement Division issued a combined bid for paper products and trash can liners to leverage the spend for both commodities. The bid included thirty-one (31) paper products and fourteen (14) different trash can liners. Currently, Joshen Paper & Packaging and W.B. Mason are suppliers of paper products and trash can liners throughout Cleveland Metroparks for the contract period of August 1, 2017 through July 31, 2018. The new contract term is for a 14-month period beginning August 1, 2018 through October 31, 2019, with an option to renew for one additional year. Bids were received from ten (10) vendors.

Vendors responding to the bid were:

- AVM Enterprises, Inc.
- All American
- Interboro Packaging
- Joshen Paper & Packaging
- Independence Office and Business Supply Co. Inc.
- Tera Office Solutions
- Pyramid Paper Company
- Janton Company/G and L Supply
- W.B. Mason
- Unipak Corp.

The following companies provided partial bids:

- 1. Interboro Packaging, All American, and Unipak Corp. bid only the trash can liners.
- 2. Pyramid Paper Company only bid on four paper products.
- 3. Janton Comp./G and L Supply only bid on 3 paper products and 13 trash can liners.

The following vendors bid on all products:

1. AVM Enterprises, Inc., Tera Consulting Inc., Joshen Paper & Packaging, Independence Office and Business Supply Co. Inc., and WB Mason.

AWARD OF BIDS (cont.):

The entire spreadsheet recording all bids and alternatives submitted is on file in the Procurement Office. Due to efficiency of a single award, staff recommends making one award to Joshen Paper & Packaging for supply of all products as they provided the overall lowest and best bid.

RECOMMENDED ACTION:

That the Board authorize the purchase of various paper products and trash can liners, as specified in the above summary for Bid #6356 to the lowest and best bidder; Joshen Paper & Packaging to be supplied on an "as needed" basis for a 14-month period beginning August 1, 2018 through October 31, 2019, for a total cost not to exceed \$90,000, with a one-year renewal option. In the event the log of consumption approaches 90 percent of the estimate, an action item will be presented to the Board requesting an increase. In the event a vendor cannot satisfy the bid, the award will be given to the bidder who the Board, in its discretion, has reflected in the minutes as being the next lowest and best bidder who can satisfy the bid. The difference in cost and all related costs to the difference will be assumed by the original bidder and/or surety.

AWARD OF BIDS (cont.):

SOLE SOURCE #6362 SUMMARY: YELLOW DOG SOFTWARE SOLUTIONS, LLC INVENTORY MANAGEMENT SYSTEM for a five

(5) year period beginning July 19, 2018 through July 18, 2023

Background

Cleveland Metroparks implemented Yellow Dog software in 2015. Yellow Dog provides an inventory management software system for hospitability and retail markets. Yellow Dog's software system assists Cleveland Metroparks staff by providing a successful inventory management system to achieve operational and established protocols when operating both Food and Beverage ("F&B") and/or Retail.

Yellow Dog is the only provider of inventory management software designed to work with Cleveland Metroparks' Oracle/Micros point of sale terminals. The Oracle/Micros point of sale terminals are used by all retail and F&B locations (under Park Operations) throughout Cleveland Metroparks.

Currently, the Yellow Dog system is approximately ±\$19,000 per year. This cost may fluctuate year to year depending on several factors which include:

- 1. Contractual terms: monthly costs are reduced after 36 months of service per location;
- 2. Adding and removing services in various locations;
- 3. Locations may be augmented with new inventory selections or technologies. Cleveland Metroparks staff evaluates each location on a semi-annual basis which may cause a change in monthly charges.

Cleveland Metroparks recommends adding a yearly **allowance of \$6,000** due to the potential fluctuations as indicated above. Ultimately, bringing the total estimated **spend per year at** \pm **\$25,000** (5 years x \$25,000 = \$125,000).

Cleveland Metroparks utilizes Yellow Dog in the following locations each with varying needs and capacities for inventory management:

Location	Type
North Chagrin Nature Center	Retail
Watershed Stewardship Center	Retail
Rocky River Nature Center	Retail
Hinckley Boathouse	Retail
Emerald Necklace Marina (Marina	Food and Beverage
only)	_
East 55 th (Marina only)	Food and Beverage
Edgewater Beach House	Retail
Webstore for	Retail / Other
www.clevelandmetroparks.com	

AWARD OF BIDS (cont.):

RECOMMENDED ACTION:

That the Board authorize the Chief Executive Officer to enter into a sole source agreement, in a form approved by the Chief Legal & Ethics Officer, between Cleveland Metroparks and **Yellow Dog Software Solutions, LLC in an amount not to exceed \$125,000**, as summarized above and maintained on file for Sole Source #6362, for the Yellow Dog Inventory Management System for a five (5) year period beginning July 19, 2018 through July 18, 2023, with an option to renew at Cleveland Metroparks' sole discretion for additional terms as deemed necessary.

AWARD OF BIDS (cont.):

SOLE SOURCE #6365 SUMMARY: VARIOUS MEATS for animals at Cleveland

Metroparks Zoo, to be supplied "as needed" for a one-year period beginning August 11, 2018 through August 31, 2019.

HIGHLIGHTS AT A GLANCE
2017/2018 Expenditures = \$57,860.00
2018/2019 Estimate = \$78,000.00

A comparison between 2018/2019 and 2017/2018 reflects an increase in cost as follows:

Description	Estimated	2018/2019	2017/2018	Price
	Quantity			Increase
Horsemeat	7,500 lbs.	\$2.72/lb.	\$2.44/LB	11%
Feline Diet	15,290 lbs.	\$2.20/lb.	\$2.125/LB	4%
Canine Diet	6,000 lbs.	\$2.23/lb.	\$2.15/LB	4%
Raptor Diet	1,000 lbs.	\$1.55/lb.	\$1.50/LB	3%
Horse Shank Bones	2,235 lbs.	\$1.72/lb.	\$1.53/LB	12%
Horse Rib Bones	1,000 lbs.	\$1.57/lb.	\$1.07/LB	47%
Beef Femur Bones	2,235 lbs.	\$1.14/lb.	\$1.07/LB	7%
			Total Average	13%
			Percentage Increase	13%

The Director of Procurement has designated Central Nebraska Packing as a sole source for zoo meat supply due to product consistency in both nutritional guarantees and textures. As well, Central Nebraska provides more reliable scheduling and ordering efficiency. Although different companies may have similar base ingredients there are differences in composition. These differences would require an extensive transition time for many species with no guarantees of success. Experimental usage from alternate companies in the past consistently delivered an inferior product with greater amounts of sinew due to the differences in the way Central Nebraska processes their meats. In short, testing of competitive product consistently produced the Central Nebraska product as consistent and superior, according to zoo veterinarian staff.

Central Nebraska Packing also has a proven track record of product availability. Most of Cleveland Metroparks Zoo's needs are horse meat-based products. A couple of the other potential vendors have processing plants outside of the United States where regulations are not as strict. Central Nebraska's facilities are in the United States meaning the regulations on processing horse meat are substantial and heavily enforced to insure health and safety standards are being met.

AWARD OF BIDS (cont.):

Estimated expenditures are based on current animal population and consumption. Animal population may vary throughout the contract period.

RECOMMENDED ACTION:

That the Board authorize a sole source award for the purchase of various meats as specified in Sole Source #6365 from **Central Nebraska Packing, Inc.** to be supplied on an "asneeded" basis for a one-year period, beginning August 11, 2018 and extending through August 31, 2019, **for a total cost not to exceed \$78,000**, at the unit prices maintained in the bid file. In the event the log of consumption approaches 90 percent of the total estimate, an action item will be presented to the Board requesting an increase.

SERVICES (\$10,000 - \$50,000) ACQUIRED SINCE LAST BOARD MEETING (Presented 07/19/18)

Cleveland Metroparks By-Laws, Article 5 (Procurement), Section 4 (a), as revised and approved by the Board of Park Commissioners on January 10, 2013, "The CEO is authorized to enter into contracts and contract amendments for construction, change orders, and to purchase equipment, goods and services, and real estate, without prior approval of the Board in each instance, if the cost of the contract or contract amendment, for any single project, or the amount of the purchase, does not exceed \$50,000. Any contracts where the cost exceeds \$10,000 or any purchase where the amount exceeds \$10,000, and approved by the CEO, shall be reported to the Board at its next regularly scheduled meeting following the execution of said contract or said purchase," the following is provided:

REF. NO. / ITEM – SERVICE	<u>VENDOR</u>	COST	PROCEDURE
Audio/Visual supply for "Taste on the Lake" event.	Rock the House	\$36,646.00	(7)
Tent rental for "Taste on the Lake" event.	AAble Rental Co.	\$17,879.85	(7)
2018 printer maintenance agreement.	COMCOC, Inc.	\$14,434.92	(7)
2018 copier maintenance agreement.	COMDOC, Inc.	\$35,548.73	(7)
Pickup of bio-hazard waste.	Stericycle, Inc.	\$13,629.22	(7)
Various desktop units with monitors as well as multiple lap top units authorized by IT and centralized for volume discounts.		\$29,545.66	(2)
Equipment needed for "Taste on the Lake" event.	Event Source	\$21,648.19 <u>1,633.70</u> \$23,281.89	(7)
Survey and utility services for Red Line Greenway as per RFQ #6288.	Michael Baker International, Inc.	\$13,393.00	(5)
Security staffing for Edgewater events.	Tenable	\$20,000.00	(7)
RainForest humidity control repair.	Johnson Controls	\$14,650.00	(7)

SERVICES (\$10,000 - \$50,000) ACQUIRED (cont.)

REF. NO. / ITEM – SERVICE	<u>VENDOR</u>	COST	PROCEDURE
Ranger assessments.	PRADCO	\$18,335.00	(5)
Fiber Optic Network at Erieview.	SBC	\$39,844.52	(3)
2018 NORIS Services.	Criminal Justice Coordinating Council	\$18,189.75	(7)
=======================================	== KEY TO TERMS =====		====

[&]quot;BID" - Formal bid invitations sent and advertised in The Plain Dealer 15 days preceding the bid opening. (1)

⁽²⁾

⁽³⁾

[&]quot;COOPERATIVE" – Purchased through cooperative purchasing programs i.e. – State of Ohio, US Communities, etc.

"SOLE SOURCE" – Purchased from one source as competitive alternatives are not available.

"PROPRIETARY" – Merchandise purchased for resale directly from the brand's manufacturer.

"PROFESSIONAL SERVICE" – Services of an accountant, architect, attorney at law, physician, professional engineer, construction project manager, consultant, surveyor or appraiser as outlined under Article 5, Sections 1-4 of the Board By Laws and defined by ORC 307.86.

[&]quot;COMPETITIVE QUOTE (up to \$10,000)" – Originally estimated \$10,000 or less, quoted by three vendors. (6)

[&]quot;COMPETITIVE QUOTE (over \$10,000 to \$50,000)" – Chosen through the accumulation of three written quotes.

CONSTRUCTION CHANGE ORDERS OR AMENDMENTS TO PROFESSIONAL SERVICE CONTRACTS (07/19/18)

Pursuant to Cleveland Metroparks By-Laws, Article 5 (Procurement), Section 4 (b) and (c), as revised and approved by the Board of Park Commissioners on January 10, 2013, "...the CEO is not authorized to enter into any change orders to construction contracts, without prior approval of the Board in each instance, except that the CEO is authorized to enter into change orders to construction contracts, without prior approval of the Board in each instance, where the additional cost is less than THE LESSER OF: (i) \$50,000, or (ii) ten percent (10%) of the cost of the contract. Each change order by the CEO under this Article shall be reported to the Board at the next meeting of the Board following the execution of said change order."

(c). "Amendment to Professional Service Contract. For professional service contracts greater than \$50,000, the CEO is not authorized to enter into any amendment to professional services or other special services agreement, without prior approval of the Board in each instance, except that the CEO is authorized to enter into amendments to professional services and other special services agreements for additional fees, without prior approval by the Board in each instance, where the additional fees for the agreement by the CEO pursuant to this Section, aggregate less than THE LESSER OF: (i) \$50,000, or (ii) ten percent (10%) of the cost of the agreement. Each amendment by the CEO under this Section shall be reported to the Board at the next meeting of the Board following the execution of said amendment.", the following is provided:

<u>Contract</u>	<u>Item/Service</u>	<u>Vendor</u>	Change Order or Amendment
Whiskey Island Marina \$477,000.00	Adjust access gates and fencing to comply with ADA standards.	Nerone and Sons	Change Order No. 3
Revised Contract Amount: Change orders #1 and #2 revise total to \$441,226.77.			
Change order #3 adds \$3,945.11 and revises total to \$445,171.88			

RESOLUTION NO. 18-07-089

The following vouchers have	 	 C :4 :4k - 4k - ^	h: - D: C -

Attest:	
	CI : (E: O(C.
	Chief Financial Officer

BE IT RESOLVED, that the payment of the following items, which may include Then and Now Certificates, are ratified by the Board of Park Commissioners. All expenditures have been reviewed and approved for payment by the Chief Financial Officer and Chief Executive Officer in accordance with the by-laws of the Board of Park Commissioners.

Checks dated June 15, 2018 in the amount of \$1,771,720.24

Checks dated June 22, 2018 in the amount of \$1,023,128.99

Checks dated June 29, 2018 in the amount of \$3,185,922.87

Checks dated July 6, 2018 in the amount of \$1,736,721.10

Net Payroll dated May 13, 2018 to May 26, 2018 in the amount of \$1,420,642.94

Withholding Taxes in the amount of \$317,599.09

Net Payroll dated May 27, 2018 to June 9, 2018 in the amount of \$1,558,655.68

Withholding Taxes in the amount of \$339,371.13

Net Payroll dated June 10, 2018 to June 23, 2018 in the amount of \$1,629,046.82

Withholding Taxes in the amount of \$361,844.45

Bank Fees/ADP Fees in the amount of \$52,844.94

ACH Debits (First Energy; Sales Tax) in the amount of \$335,000.86

Visa/Travel Purchasing Card dated June 10, 2018 to July 7, 2018 in the amount of \$391,516.07

Total amount: \$14,124,015.18

Attest:	<u> </u>				-
Presido	ent of T	he Board	of Park	Commi	ssioners
-					_

Chief Executive Officer

RECOMMENDED ACTION:

That the Board of Park Commissioners approves Resolution No. 18-07-089 listed above.

INFORMATION/BRIEFING ITEMS/POLICY.

a. Chief Executive Officer's Employee Guests

(Originating Source: Brian M. Zimmerman, Chief Executive Officer)

Jeffrey S. Tolman, External Communications Coordinator

Jeffrey Tolman began his career at Cleveland Metroparks in August 2017. Jeff previously served as a spokesperson and media contact for the Chicago Transit Authority (CTA), the nation's second largest transit agency. While at CTA he gained significant experience and skills in marketing and communications including crisis communications, speechwriting, event planning and social media strategy. Jeff was responsible for developing marketing and communications packages for campaigns, initiatives, and major capital projects, including the \$203 million-dollar Wilson Station Reconstruction Project. Jeff also helped manage marketing initiatives and assisted with crisis communications on social media that included a Twitter account with nearly 200,000 followers. Prior to working for CTA, Jeff worked under former Illinois Governor Pat Quinn assisting with media relations, media events, social media accounts, and writing and editing press releases. Jeff holds a Master of Arts, *magna cum laude* from DePaul University in Chicago, Illinois, and a Bachelor of Science in Communications, *cum laude* from Ohio University.

b. Bonnie Park Ecological Restoration and Site Improvement Project – Mill Stream Run Reservation

(Originating Sources, Sean E. McDermott, P.E., Chief Planning and Design Officer/Tammy Oliver, Director of Project Development/Terry Robison, Director of Natural Resources)

Cleveland Metroparks has received funding from the Ohio Environmental Protection Agency Water Resource Restoration Sponsor Program for restoration at Bonnie Park to improve water quality in East Branch Rocky River and to restore adjacent areas within the park. The conceptual designs, performed by Cleveland Metroparks and EnviroScience, call for partial or complete removal of the Bonnie Park dam and associated floodplain and stream restoration. This project will reverse stream impairments and establish a foundation for ecological recovery, including removal of impervious surfaces, modification of existing stormwater infrastructure, wetland restoration and reforestation. Cleveland Metroparks will also seek to provide a natural surface walking trail, overlook structure to enhance guest experience and fishing opportunities at Bonnie Park. Cleveland Metroparks staff is acting as the criteria architect on the project.

Requests for Qualifications and Proposals have been issued to Design-Build firms to design and construct these improvements. Staff will provide a background of the project to the Board and then return subsequently to provide a recommendation of a Design-Builder for the Bonnie Park Ecological Restoration and Site Improvement Project and correlating Guaranteed Maximum Price in the coming months.

INFORMATION/BRIEFING ITEMS/POLICY (cont.)

c. Conservation Planning - West Virginia White Butterfly – Hinckley Reservation (Originating Sources: Sean E. McDermott, P.E., Chief Planning and Design Officer, Nidia Arguedas, PhD, Conservation Planner)

A species of concern for the Lake Erie-Allegheny Partnership for Biodiversity (LEAP) and found in Cleveland Metroparks only in the Hinckley Reservation, the West Virginia White butterfly flies the rich woodlands the few warm, sunny days of early spring. Following its short awakening, it then "disappears" into the undergrowth.

A flagstone species of vulnerability for the highest quality beech maple forests, protection of this little butterfly in Cleveland Metroparks requires many partners including observations by Outdoor Experiences, hours of work by Watershed Stewardship Center volunteers, carefully executed invasive plant control by Natural Resources, and mapping and tracking of the butterfly by Planning and Design GIS (Geographic Information Systems) staff for regional coordination of these efforts with LEAP.

d. Notice of Bidding – Scenic Park Bridge Deck Overlay – Rocky River Reservation (Originating Sources: Sean E. McDermott, P.E., Chief Planning and Design Officer, John C. Kilgore, P.E., Manager of Facilities Engineering)

The Scenic Park Bridge (RRBRG005) was originally constructed in 1959 and underwent a major rehabilitation in 1997. The bridge, which is one of the forty-six (46) ODOT rated vehicular bridges in the Park District, is critical to Valley Parkway and the Emerald Necklace system as it sits at the northern gateway to the Rocky River Reservation. The bridge, which crosses the Rocky River, also serves as the only access point for the City of Lakewood to access their Wastewater Treatment Plant.

Annual bridge inspections have demonstrated the need for the replacement of the bridge deck overlay, which consists of a 1-1/4" thick micro-silica concrete material. Staff will provide a background on the bridge and the proposed work to take place.

e. Cleveland Metroparks Pilot Health Intervention Overview

(Originating Sources: Trishna Desai, Info Tech Business Analyst/Anthony Joy, Chief Information Officer)

In partnership with Kent State University, a pilot research intervention assessing the health benefits of exercising in green vs. urban spaces launches in late June of 2018. Individuals enrolled in the MetroHealth STRIDES weight-loss program will participate in 8 weekly walking sessions in reservations and urban sidewalks in the Broadway and Strongsville areas. Blood pressure, mood, heart rate, salivary cortisol, and self-esteem will be measured before and after each session and compared between the groups to determine any significant health impacts.

INFORMATION/BRIEFING ITEMS/POLICY (cont.)

f. Virtual Reality

(Anthony Joy, Joy, Chief Information Officer/Brandon Miller, Interpretive Technology Technician)

To continue its mission of conservation, education, and recreation, Cleveland Metroparks seeks to provide virtual and mixed reality experiences to people who are unable to visit our parks or to provide additional educational opportunities to its guests. To accomplish this goal, Cleveland Metroparks has identified specific technology to enable instructor-guided and self-guided virtual reality experiences.

CLEVELAND METROPARKS Appropriation Summary - 2018

			Original Budget				
					Total Prior	Proposed	
Object		Baseline	Carry Over		Budget	Amendment #4	
Code	Object Description	Budget	Encumbrances	Total	Amendments	7/19/2018	Total
51	Salaries	\$ 49,001,929	\$ -	\$ 49,001,929	\$ (14,381)	\$ 13,472 A	\$ 49,001,020
52	Employee Fringe Benefits	18,199,468	18,271	18,217,739	(46,464)	8,991 B	18,180,266
53	Contractual Services	14,597,705	1,217,528	15,815,233	70,080	(4,000) C	15,881,313
54	Office Operations	25,120,411	1,162,729	26,283,140	82,988	30,502 D	26,396,630
	Operating Subtotal	106,919,513	2,398,528	109,318,041	92,223	48,965	109,459,229
					<u> </u>		
	1	1	CAPIT	AL	1	I	
572	Capital Labor	1,075,000	_	1,075,000	_	_	1,075,000
572	Capital Materials	5,157,791	522,220	5,680,011	66,401	(191,563) E	5,554,849
573	Capital Contracts	24,848,552	5,933,878	30,782,430	3,389,798	335,519 F	34,507,747
574	Capital Equipment	2,419,599	368,707	2,788,306	294,867	-	3,083,173
575	Zoo Animals	75,000	2,100	77,100	-	-	77,100
576	Land	4,196,000	2,181	4,198,181	-	300,000 G	4,498,181
	Capital Subtotal	37,771,942	6,829,086	44,601,028	3,751,066	443,956	48,796,050
			I				
			тота	LS			
	Grand totals	\$ 144,691,455	\$ 9,227,614	\$ 153,919,069	\$ 3,843,289	\$ 492,921	\$ 158,255,279
							_

CLEVELAND METROPARKS

Appropriations 2018 - Legend - Amendment #4

OPERATING

51 SALARIES

- \$ 17,472 Increase of appropriations for full time position related to Beech Leaf Disease grant. Appropriation increase covered by Division of Forest Service Grant.
 - (2,000) Transfer of appropriations to Toilet Rental to provide necessary facilities at Huntington Beach. Net budget effect is zero.
 - (2,000) Transfer of appropriations to Uniforms to provide uniforms for auxiliary officers. Net budget effect is zero.
- A \$ 13,472 Total increase (decrease) to Fringe Benefits

52 FRINGE BENEFITS

- \$ 8,991 Increase of appropriations for benefits for full time position related to Beech Leaf Disease grant. Appropriation increase covered by Division of Forest Service Grant.
- **B** \$ 8,991 Total increase (decrease) to Fringe Benefits

53 CONTRACTUAL SERVICES

- \$ (1,000) Transfer of appropriations to Toilet Rental to provide necessary facilities at Huntington Beach.

 Net budget effect is zero.
 - (3,000) Transfer of appropriations to Internet Services to provide Internet & public WiFi at Ledge Facility Net budget effect is zero.
- C \$ (4,000) Total increase (decrease) to Contractual Services

54 OFFICE OPERATIONS

- \$ 2,116 Increase of appropriations for training and conference expenses related to Beech Leaf Disease grant. Appropriation increase covered by Division of Forest Service Grant.
 - 3,200 Increase of appropriations for donations to be made received from boxes on zoo ground. Appropriation increase is covered by donations collected.
 - 4,000 Transfer of appropriations from Capital Materials for interior painting. Net budget effect is zero.
 - 291 Increase in appropriations for program scholarships.Appropriation increase covered by Restricted Fund balance.
 - 1,395 Increase in appropriations for conference and training travel.

 Appropriation increase covered by reimbursement from International Center for Free & Open Source Software.
 - 3,000 Transfer of appropriations from Tuition & Misc. Services to provide necessary facilities at Huntington Beach. Net budget effect is zero.
 - 3,000 Transfer of appropriations from Misc. Contracts to provide Internet & public WiFi at Ledge Facility Net budget effect is zero.

CLEVELAND METROPARKS

Appropriations 2018 - Legend - Amendment #4

10,000 Increase in appropriations for CanalWay Tours.

Appropriation increase to be covered by user fees. If registration will not cover expenses, program will be cancelled.

2,000 Transfer of appropriations from Salaries-Full Time to provide uniforms for auxiliary officers. Net budget effect is zero.

1,500 Increase in appropriations for expanded revenue-generating program offerings in 2018. Appropriation increase to be covered by user fees.

D \$ 30,502 Total increase (decrease) to Office Operations

\$ 35,493 TOTAL INCREASE (DECREASE) TO OPERATIONS

CAPITAL

572 CAPITAL MATERIALS

- \$ (237,563) Transfer of appropriations to Capital Contracts for Seneca Phase III expenses. Net budget effect is zero.
 - 50,000 Transfer of appropriations from Capital Contracts for Seneca Phase III materials. Net budget effect is zero.
 - (4,000) Transfer of appropriations to Office Operations to cover the cost of interior painting. Net budget effect is zero.
- **E** \$ (191,563) Total increase (decrease) to Capital Materials

573 CAPITAL CONTRACTS

- \$ 237,563 Transfer of appropriations from Capital Materials for the Seneca Phase III expenses. Net budget effect is zero.
 - (300,000) Transfer of appropriations to Land. Net budget effect is zero.
 - (50,000) Transfer of appropriations to Capital Materials for Seneca Phase III materials. Appropriation increase is covered by new McGregor Foundation grant.
 - 444,956 Increase in appropriations for Wendy Park Bridge.

 Appropriation increase is covered by new grant money from TPL.
 - 3,000 Increase in appropriations for Whiskey Island Docks. Appropriation increase is covered by new grant money from FDL.
- F \$ 335,519 Total increase (decrease) to Capital Contracts

CLEVELAND METROPARKS

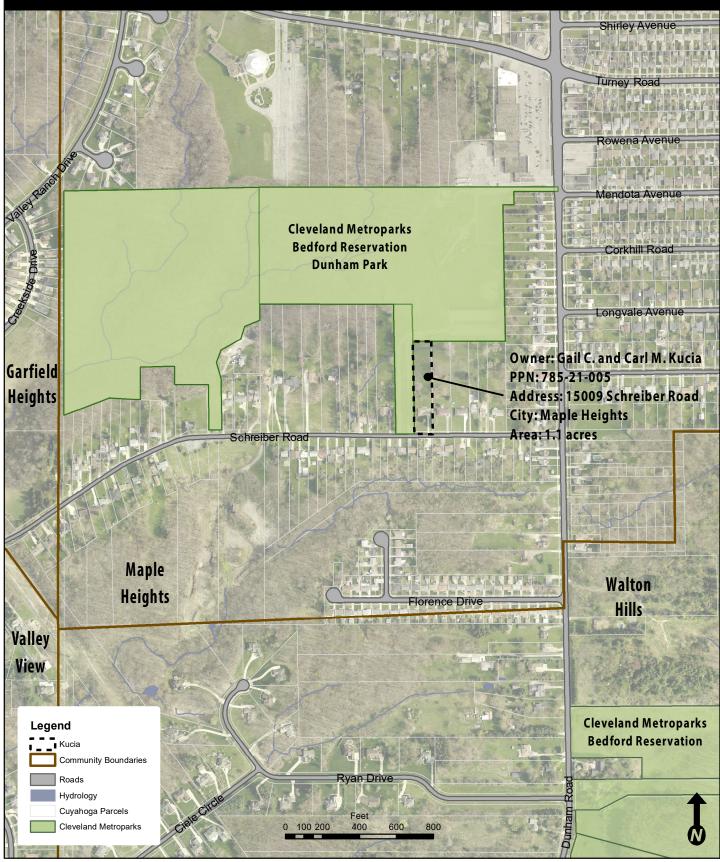
Appropriations 2018 - Legend - Amendment #4

<u>57</u>	6 <u>LA</u> \$	ND 300,000	Transfer of appropriations from Capital Contracts. Net budget effect is zero.
G	\$	300,000	Total increase (decrease) to Land
	\$	143,956	TOTAL INCREASE (DECREASE) TO CAPITAL
	\$	492,921	GRAND TOTAL - INCREASE (DECREASE) FOR AMENDMENT

Bedford Reservation - Dunham Park

Kucia Property





South Chagrin Reservation

Chagrin River Restoration at Jackson Field





North Chagrin Reservation **Beecher's Brook Restoration** Gates Mayfield Mills **Cleveland Metroparks North Chagrin Reservation** Highland Road **Project** Area Cleveland Metroparks Facility Footprints Hydrology All Purpose Trail 0 250 500 1,000

G:\Administration\SKUTSKO\Maps\North Chagrin\NC-319 Beechers Brook Restoration 03-18.mxd | Map Made: 3/12/2018 SKutsko



 06/15/2018 10:04
 Cleveland Metroparks

 ask
 A/P CASH DISBURSEMENTS

CASH ACCOUNT: 0000000 10000 CHECK NO CHK DATE TYPE VENI		VOUCHER	INVOICE	INV DATE	PO	CHECK RUN	NET
				INVOICE DTL DESC			
257719 06/15/2018 PRTD 73 Invoice: 12989200812	135 ABARTA COCA COLA BEV		12989200812	05/17/2018 E.55TH MARINA RFP#5		06/15/18	223.98
Invoice: 12955200368			12955200368	05/31/2018 EN MARINA RFP#5516	20181960	06/15/18	494.83
Invoice: 12981200727			12981200727	06/06/2018 SHAWNEE CONCESSION		06/15/18	1,498.05
Invoice: 12983200985			12983200985	06/04/2018 HUNTINGTON CONCESSI			468.06
Invoice: 12999200965			12999200965	06/07/2018 BIG MET CONCESSION		06/15/18	470.82
Invoice: 13000200880			13000200880	06/05/2018 SENECA CONCESSION R		06/15/18	603.41
Invoice: 13000200881			13000200881	06/05/2018 SENECA CONCESSION R		06/15/18	1,507.47
Invoice: 13000200884			13000200884	06/06/2018 SLEEPY CONCESSION R		06/15/18	1,224.70
Invoice: 12955200351			12955200351	05/30/2018 EBH RFP#5516	20181624	06/15/18	3,448.25
Invoice: 12983200901			12983200901	05/24/2018 ENM RESTAURANT RFP#		06/15/18	515.01
Invoice: 12954200926			12954200926	06/07/2018 NATURE SHOPS-NCNC R		06/15/18	188.17
Invoice: 13228200808			13228200808	06/07/2018 NATURE SHOPS-NCNC R		06/15/18	63.84
Invoice: 12998200962			12998200962	05/31/2018 EDGEWATER PIER CONC			1,036.35
Invoice: 12999200991			12999200991	06/11/2018 HUNTINGTON CONCESSI			309.45
				CHEC	K 2577	'19 TOTAL:	12,052.39
257720 06/15/2018 PRTD Invoice: P 131102	17 ABC FIRE INC		P 131102	06/07/2018 FIRE EXTINGUISHER I			168.10
Invoice: P 131100			P 131100	06/07/2018 ANNUAL FIRE EXTINGU			79.85 MARINA



06/15/2018 10:04 Cleveland Metroparks
ask A/P CASH DISBURSEMENTS

P 2 apcshdsb

UN NET	CHECK RU	PO	INV DATE	ER INVOICE	ash VOUCE) 100000 PE VENDO	CASH ACCOUNT: 0000000 : ECK NO CHK DATE TYPE
			INVOICE DTL DESC					
: 247.95	257720 TOTAL:	CK	CHE					
869.53	82398 06/15/18	3 2018	05/15/2018 MDSE. FOR RESALE	N09558	A	086 ACE	RTD 1086	257721 06/15/2018 PRTD Invoice: N09558
405.57	82398 06/15/18	3 2018	05/17/2018 MDSE. FOR RESALE	N09739				Invoice: N09739
: 1,275.10	257721 TOTAL:	CK	CHE					
	81868 06/15/18 CURITY MONITOR		06/10/2018 GARFIELD MGMT.CTR	401433312	CURITY SERVICE	100 ADT		257722 06/15/2018 PRTD Invoice: 401433312
: 42.99	257722 TOTAL:	CK	CHE					
183.04	81363 06/15/18	3 2018	06/08/2018 LEGAL NOTICES	0008664151	E OHIO	102 ADV		257723 06/15/2018 PRTD Invoice: 000866415
424.32	81363 06/15/18	3 2018	06/08/2018 BID LEGAL NOTICES	0008664181			1181	Invoice: 000866418
: 607.36	257723 TOTAL:	CK	CHE					
164.50	81129 06/15/18		06/01/2018 ENM FRYER MGMT SERV	161035429	ED FRYER SOLUT	32 ADVA		257724 06/15/2018 PRTD Invoice: 161035429
280.50	81129 06/15/18 GMT.SERVICE		06/06/2018 MERWIN'S WHARF FRYI	161038205			205	Invoice: 161038205
72.00	81129 06/15/18 ICE		06/08/2018 E.55TH FRYER MGMT :	161032592			592	Invoice: 161032592
72.00	81129 06/15/18		06/08/2018 EBH FRYER MGMT SERV	161032594			594	Invoice: 161032594
158.40	81129 06/15/18		06/08/2018 ENM FRYER MGMT SERV	161032595			595	Invoice: 161032595
: 747.40	257724 TOTAL:	CK	СНЕС					
275.00	82606 06/15/18		05/01/2018 MEMBERSHIP DUES-SKU	101438299		119 AICI		257725 06/15/2018 PRTD Invoice: 101438299
: 275.00	257725 TOTAL:	CK	CHE					



 06/15/2018 10:04
 Cleveland Metroparks

 ask
 A/P CASH DISBURSEMENTS

 P 3

 apcshdsb

CASH ACCOUNT: 0000000 100000 CHECK NO CHK DATE TYPE VENDO		VOUCHER	INVOICE	INV DATE	PO	CHECK RUN	NET
				INVOICE DTL DESC			
257726 06/15/2018 PRTD 11: Invoice: 7445966	24 STERLING TALENT SOLU	J	7445966	04/30/2018 BACKGROUND INVESTIC		06/15/18	1,479.76
Invoice: 7466894			7466894	05/31/2018 BACKGROUND INVESTIG		06/15/18	289.04
				CHEC	CK 2577	726 TOTAL:	1,768.80
257727 06/15/2018 PRTD 11' Invoice: 803850397	70 AMERIGAS PROPANE LP		803850397	06/06/2018 HEATING PROPANE/LEI		06/15/18	235.43
Invoice: 803852875			803852875	06/07/2018 CYLINDER PROPANE/ZO		06/15/18	46.01
				CHEC	CK 257	727 TOTAL:	281.44
257728 06/15/2018 PRTD Invoice: AIN-0524435	70 ANTIGUA GROUP, INC.		AIN-0524435	06/01/2018 GOLF MDSE. FOR RESA		06/15/18	1,144.50
				CHEC	CK 2577	728 TOTAL:	1,144.50
257729 06/15/2018 PRTD 119 Invoice: 995963139	99 ARAMARK UNIFORM SERV	<i>I</i>	995963139	05/29/2018 ENM/RESTAURANT MAT		06/15/18	30.30
Invoice: 995965947			995965947	06/06/2018 WILDWOOD MAT SERVIO		06/15/18	9.80
Invoice: 995965948			995965948	06/06/2018 EUCLID MAT SERVICE	20172513	06/15/18	17.50
Invoice: 995966020			995966020	06/06/2018 MERWIN'S MAT SERVIO		06/15/18	8.08
Invoice: 995966048			995966048	06/06/2018 BEDFORD MAT SERVICE		06/15/18	9.70
Invoice: 995966115			995966115	06/06/2018 R.RIVER FRONT MAT S		06/15/18	124.25
Invoice: 995966116			995966116	06/06/2018 R.RIVER BACK MAT SE		06/15/18	179.50
Invoice: 995966555			995966555	06/07/2018 CWC MAT SERVICE	20172936	06/15/18	14.75
Invoice: 995966614			995966614	06/07/2018 LEDGE MAT SERVICE	20181884	06/15/18	9.70



06/15/2018 10:04 | Cleveland Metroparks | P 4 | ask | A/P CASH DISBURSEMENTS | apcshdsb

CASH ACCOUNT: 0000000 100000 CHECK NO CHK DATE TYPE VENDOR	Cash NAME	VOUCHER	INVOICE		INV D	ATE	PO	CHECK RUN	NET
				INVOI	CE DTL DE	SC			
						CHECK	257	729 TOTAL:	403.58
257730 06/15/2018 PRTD 82 Invoice: 816643	RESCUE ROOTER		816643	BACKFI	04/13/ LOW TESTII			06/15/18	485.00
Invoice: 816643*			816643*	BACKFI	04/13/ LOW TESTII			06/15/18	210.00
						CHECK	257	730 TOTAL:	695.00
257731 06/15/2018 PRTD 1225 Invoice: 440 526-0043 421			440 526-0043		06/04/ HONE 5/5-0			06/15/18	400.16
Invoice: 440 232-7184 184	2		440 232-7184		06/04/ HONE 5/5-0			06/15/18	535.98
Invoice: 216 267-5626 878	9		216 267-5626		06/04/ HONE 5/5-0			06/15/18	196.55
Invoice: 440 526-8300 100	0		440 526-8300		06/04/ HONE 5/5-0			06/15/18	803.12
Invoice: 440 684-0079 360	3		440 684-0079		06/04/ HONE 5/5-0			06/15/18	165.65
Invoice: 440 684-9275 062	8		440 684-9275		06/04/ HONE 5/5-0			06/15/18	40.86
Invoice: 440 473-3370 384	1		440 473-3370		06/04/ HONE 5/5-0			06/15/18	236.46
Invoice: 216 226-3030 772	5		216 226-3030		06/01/ HONE 5/2-0			06/15/18	108.45
Invoice: 216 521-1525 939	0		216 521-1525		06/01/ HONE 5/2-0			06/15/18	128.01
Invoice: 216 583-0684 431	7		216 583-0684		06/01/ HONE 5/2-0			06/15/18	40.86
Invoice: 440 R01-0303 526	5		440 R01-0303		06/01/: HONE 5/2-0			06/15/18	579.55
						CHECK	257	731 TOTAL:	3,235.65
257732 06/15/2018 PRTD 1228 Invoice: SB075598	AT&T		SB075598	BIG M				06/15/18 /16-7/15/18	41.57
			SB075621		06/04/	2018 2	20181157	06/15/18	111.33



06/15/2018 10:04 ask

Cleveland Metroparks A/P CASH DISBURSEMENTS

P 5 apcshdsb

CASH ACCOUNT: 0000000 10 ECK NO CHK DATE TYPE V	00000 Cash /ENDOR NAME	VOUCHER	INVOICE	INV DATE PO CHECK RUN NET
				INVOICE DTL DESC
Invoice: SB075621				VISCOM TELE MTCE SERVICE 6/17-7/16/18
Invoice: SB075904			SB075904	06/05/2018 20181157 06/15/18 55.40 NCNC TELE MTCE SERVICE 6/19-7/18/18
				CHECK 257732 TOTAL: 208.30
257733 06/15/2018 PRTD Invoice: 28702172881			287021728813	05/27/2018 20160639 06/15/18 1,650.88 MONTHYLY DATA WIRELESS SERVICE 4/28-5/27/18
				CHECK 257733 TOTAL: 1,650.88
257734 06/15/2018 PRTD Invoice: 15329	1238 AUDUBON INTERNATIONA		15329	03/19/2018 20182591 06/15/18 300.00 AUDUBON INTERNATIONAL MEMBERSHIP-DOUGLAS
Invoice: 15330			15330	03/19/2018 20182591 06/15/18 300.00 AUDUBON INTERNATIONAL MEMBERSHIP-PUCKY
Invoice: 15331			15331	03/19/2018 20182591 06/15/18 300.00 AUDUBON INTERNATIONAL MEMBERSHIP-LEWANSKI
Invoice: 15332			15332	03/19/2018 20182591 06/15/18 300.00 AUDUBON INTERNATIONAL MEMBERSHIP-ROEDER
Invoice: 15369			15369	03/25/2018 20182591 06/15/18 300.00 AUDUBON INTERNATIONAL MEMBERSHIP-DONNER
Invoice: 15680			15680	05/18/2018 20182591 06/15/18 500.00 AUDUBON INTERNATIONAL MEMBERSHIP-VECCHIO
				CHECK 257734 TOTAL: 2,000.00
257735 06/15/2018 PRTD Invoice: 1962	1240 AUSTRALIAN OUTBACK P)	1962	05/14/2018 20172345 06/15/18 802.00 EUCALYPTUS BROWSE SS#6294
				CHECK 257735 TOTAL: 802.00
257736 06/15/2018 PRTD Invoice: 276266	3520 BARCO SONS, INC		276266	05/15/2018 20181560 06/15/18 927.60 ZOO PLANT MATERIAL
Invoice: 276267			276267	05/15/2018 20181560 06/15/18 90.00 ZOO PLANT MATERIAL
				CHECK 257736 TOTAL: 1,017.60



 06/15/2018 10:04
 Cleveland Metroparks
 P 6

 ask
 A/P CASH DISBURSEMENTS
 apcshdsb

CASH ACCOUNT: 0000000 100000 CHECK NO CHK DATE TYPE VENDO		VOUCHER	INVOICE	INV D	DATE	PO	CHECK RUN	NET
				INVOICE DTL DE	SC			
257737 06/15/2018 PRTD 10 Invoice: PAYROLL 6/9/18	3 BAYCRAFTERS		PAYROLL 6/9/18	06/09/ EMPLOYEE DEDUC			06/15/18	19.58
					CHEC	к 25	57737 TOTAL:	19.58
257738 06/15/2018 PRTD 418 Invoice: 1007032-00	6 BFG SUPPLY CO		1007032-00	05/30/ PRO-MIX POTTIN			75 06/15/18	2,284.65
					CHEC	K 25	57738 TOTAL:	2,284.65
257739 06/15/2018 PRTD 12 Invoice: 008111	1 BILL MAXWELL HAY & S		008111	05/27/ ZOO HAY	2018	2018253	39 06/15/18	5,776.00
					CHEC	K 25	57739 TOTAL:	5,776.00
257740 06/15/2018 PRTD 12 Invoice: APPL.#9 RFP 611			APPL.#9 RFP 611	.4 10/31/ ACACIA RESTORA				189,956.01
					CHEC	K 25	57740 TOTAL:	189,956.01
257741 06/15/2018 PRTD 133 Invoice: 858412	7 BLUE TECHNOLOGIES, I		858412	05/25/ VISCOM COPIER			07 06/15/18 1/20-5/20/18	209.55
					CHEC	K 25	57741 TOTAL:	209.55
257742 06/15/2018 PRTD 135 Invoice: 3991	6 CHRISTOPHER'S CLOTHI		3991	05/30/ UNIFORM BID 63		2018197	71 06/15/18	234.00
Invoice: 3993			3993	05/31/ UNIFORM BID 63		2018203	39 06/15/18	50.00
Invoice: 3995			3995	05/31/ UNIFORM BID 63		2018221	14 06/15/18	112.00
Invoice: 3996			3996	05/31/ UNIFORM BID 63		2018197	71 06/15/18	280.00
Invoice: 3987			3987	05/30/ UNIFORM BID 63		2018245	54 06/15/18	140.00
Invoice: 3989			3989	05/30/ UNIFORM BID 63		2018197	71 06/15/18	399.00
Invoice: 3990			3990	05/30/ UNIFORM BID 63		2018221	14 06/15/18	152.75



06/15/2018 10:04 | Cleveland Metroparks | P 7 | ask | A/P CASH DISBURSEMENTS | apcshdsb

NET	CHECK RUN	PO	INV DATE		HER INVOICE	VOUCHER	ENDOR NAME	TE TYPE V	CK NO CHK DA
			DTL DESC	INVOI					
913.00	06/15/18	20181808	05/30/2018 BID 6309	UNIFO	3992			3992	Invoice:
53.00	06/15/18	20182214	06/06/2018 BID 6309	UNIFO	4058			4058	Invoice:
62.25	06/15/18	20181971	06/06/2018 BID 6309	UNIFO	4059			4059	Invoice:
367.75	06/15/18	20181974	05/14/2018 BID 6309	UNIFO	3971			3971	Invoice:
2,763.75	42 TOTAL:	к 2577	CHEC						
89.00	06/15/18		06/05/2018 FON OFFICE C	IITNUH	4764	OWN SERVICES I	1375 BREA		257743 06/15, Invoice:
89.00	43 TOTAL:	К 2577	CHEC						
55.00			05/25/2018 NE MTCE.SERV	BEER I	18315	E DRAFT BEER S	145 BUCK		57744 06/15, Invoice:
102.00			06/01/2018 NE MTCE.SERV	BEER I	2505773			2505773	Invoice:
40.00			05/25/2018 NE MTCE.SERV	BEER I	6502767			6502767	Invoice:
30.00			06/07/2018 CONCESSION E	SLEEP	4504402			4504402	Invoice:
30.00			06/04/2018 CONCESSION	SHAWNI	5503226			5503226	Invoice:
257.00	44 TOTAL:	к 2577	CHEC						
566.64	06/15/18	20181889	05/31/2018 RCHANDISE	GOLF 1	929240623	АY	1412 CALL	2018 PRTD 929240623	257745 06/15, Invoice:
104.37	06/15/18		06/01/2018 SE FOR RESAI	GOLF 1	929247507			929247507	Invoice:
948.24	06/15/18		06/01/2018 SE FOR RESAI	GOLF 1	929247539			929247539	Invoice:
103.62	06/15/18		06/01/2018 SE FOR RESAI	GOLF 1	929251308			929251308	Invoice:
526.68	06/15/18	20181889	06/04/2018		929254113				



 06/15/2018 10:04
 Cleveland Metroparks

 ask
 A/P CASH DISBURSEMENTS

CASH ACCOUNT: 0000000 100000 CHECK NO CHK DATE TYPE VENDOR	Cash NAME	VOUCHER	INVOICE	INV DATE	PO	CHECK RUN	NET
				INVOICE DTL DESC			
Invoice: 929254113				GOLF MDSE FOR RESA	LE		
Invoice: 929254116			929254116	06/04/2018 GOLF MDSE FOR RESA		06/15/18	621.72
Invoice: 929261150			929261150	06/05/2018 GOLF MDSE FOR RESA		06/15/18	103.62
				CHE	CK 2577	745 TOTAL:	2,974.89
257746 06/15/2018 PRTD 1417 Invoice: PAYROLL 6/9/18	CAMP CHEERFUL		PAYROLL 6/9/18	06/09/2018 EMPLOYEE DEDUCTION		06/15/18	279.23
				CHE	CK 2577	746 TOTAL:	279.23
257747 06/15/2018 PRTD 1418 Invoice: PAYROLL 6/9/18	CANINE COMPANIONS FO		PAYROLL 6/9/18	06/09/2018 EMPLOYEE DEDUCTION		06/15/18	250.68
				CHE	CK 2577	747 TOTAL:	250.68
257748 06/15/2018 PRTD 164 Invoice: 6595 /4	CASA VERDE GROWERS		6595 /4	06/12/2018 ZOO PLANT MATERIAL		06/15/18	5,795.35
				CHE	CK 2577	748 TOTAL:	5,795.35
257749 06/15/2018 PRTD 168 Invoice: 384690	CATANESE CLASSIC SEA		384690	05/16/2018 MERWIN'S WHARF SS#		06/15/18	144.60
Invoice: 386427			386427	05/24/2018 MERWIN'S WHARF SS#		06/15/18	280.72
Invoice: 386791			386791	05/25/2018 MERWIN'S WHARF SS#		06/15/18	539.64
Invoice: 387279			387279	05/29/2018 MERWIN'S WHARF SS#		06/15/18	254.60
Invoice: 387387			387387	05/30/2018 MERWIN'S WHARF SS#		06/15/18	630.46
Invoice: 387827			387827	05/31/2018 MERWIN'S WHARF SS#		06/15/18	222.00
				CHE	CK 2577	749 TOTAL:	2,072.02



 06/15/2018 10:04
 Cleveland Metroparks

 ask
 A/P CASH DISBURSEMENTS

 apcshdsb

CASH ACCOUNT: 0000000 100000 CHECK NO CHK DATE TYPE VENDOR	Cash NAME VOUCHER	INVOICE	INV DATE	PO	CHECK R	UN NET
			INVOICE DTL DESC			
257750 06/15/2018 PRTD 1440 Invoice: 7/20/18	COH TONE RECORDS	7/20/18	05/03/2018 EMERALD NECKLACE MA			500.00
			CHEC	к 2577	50 TOTAL	500.00
257751 06/15/2018 PRTD 1445 Invoice: MWC7008	CDW GOVERNMENT	MWC7008	05/29/2018 MS SURFACE PROS W/C			7,953.33 H MOUSE
			CHEC	K 2577	51 TOTAL	7,953.33
257752 06/15/2018 PRTD 4428 Invoice: 00279007	CENTERRA CO-OP	00279007	05/23/2018 ZOO ANIMAL BEDDING	20182394	06/15/18	6,425.10
Invoice: 00278140		00278140	05/16/2018 ZOO GRAIN BID 6259	20171464	06/15/18	1,448.53
Invoice: 00278140*		00278140*	05/16/2018 ZOO GRAIN NON-BID	20181049	06/15/18	19.99
Invoice: 00278712		00278712	05/21/2018 ZOO GRAIN NON-BID	20181049	06/15/18	49.77
Invoice: 00278712*		00278712*	05/21/2018 ZOO GRAIN BID 6259	20171464	06/15/18	1,110.90
			CHEC	к 2577	52 TOTAL	9,054.29
257753 06/15/2018 PRTD 1453 Invoice: 680436	CENTRAL EXTERMINATIN	680436	04/02/2018 PEST CONTROL SERVIC		06/15/18	41.00
			CHEC	к 2577	53 TOTAL	41.00
257754 06/15/2018 PRTD 1461 Invoice: APPL.#1F BID 633		APPL.#1F BID 63	32 05/19/2018 2018 ASPHALT PARKIN			
			CHEC	к 2577	54 TOTAL	344,495.00
257755 06/15/2018 PRTD 6859 Invoice: 102987	CITY APPAREL, INC	102987	06/06/2018 UNIFORM BID 6309	20181970	06/15/18	73.50
Invoice: 102988		102988	06/06/2018 UNIFORM BID 6309	20182225	06/15/18	115.76
Invoice: 102989		102989	06/06/2018 UNIFORM BID 6309	20181970	06/15/18	147.00



06/15/2018 10:04 | Cleveland Metroparks | P 10 | ask | A/P CASH DISBURSEMENTS | apcshdsb

CASH ACCOUNT: 0000000 100000 CHECK NO CHK DATE TYPE VENDOR	Cash NAME	VOUCHER	INVOICE	INV DATE	PO	CHECK RUN	NET
				INVOICE DTL DESC			
				CHEC	K 25'	7755 TOTAL:	336.26
257756 06/15/2018 PRTD 6859 Invoice: 102140	CITY APPAREL, INC		102140	05/16/2018 UNIFORM BID 6309	2018197	5 06/15/18	441.00
				CHEC	К 25'	7756 TOTAL:	441.00
257757 06/15/2018 PRTD 1521 Invoice: PAYROLL 6/9/18	CLEVELAND FOUNDATION		PAYROLL 6/9/18	06/09/2018 EMPLOYEE DEDUCTIONS		06/15/18	136.65
				CHEC	К 25'	7757 TOTAL:	136.65
257758 06/15/2018 PRTD 1530 Invoice: PAYROLL 6/9/18	CLEVELAND METROPARKS		PAYROLL 6/9/18	06/09/2018 EMPLOYEE DEDUCTIONS		06/15/18	16,264.68
				CHEC	К 25'	7758 TOTAL:	16,264.68
257759 06/15/2018 PRTD 1552 Invoice: 736266	CLEVELAND VICON		736266	06/06/2018 BRECKSVILLE RESTROO		5 06/15/18	14,538.00
				CHEC	К 25'	7759 TOTAL:	14,538.00
257760 06/15/2018 PRTD 212 Invoice: PAYROLL 6/9/18	CLEVELAND ZOOLOGICAL		PAYROLL 6/9/18	06/09/2018 EMPLOYEE DEDUCTIONS		06/15/18	347.23
				CHEC	K 25'	7760 TOTAL:	347.23
257761 06/15/2018 PRTD 193 Invoice: 13-18-00-3705*	TREASURER, CITY OF C		13-18-00-3705*	06/01/2018 AIR CONTAMINANT SOU		5 06/15/18	300.00
				CHEC	K 25'	7761 TOTAL:	300.00
257762 06/15/2018 PRTD 1557 Invoice: 3557510000	CITY OF CLEVELAND		3557510000	06/06/2018 WATER 5/7-6/4/18	2018119	9 06/15/18	449.48
Invoice: 4762535021			4762535021	06/06/2018 WATER 5/4-6/5/18	2018119	9 06/15/18	55.42
Invoice: 9367510000			9367510000	06/06/2018 WATER 5/4-6/4/18	2018119	9 06/15/18	18.17
Invoice: 9526540727			9526540727	06/05/2018 WATER 5/2-6/1/18	2018119	9 06/15/18	35.12
			8453940000	06/05/2018	2018119	9 06/15/18	31.32



 06/15/2018 10:04
 Cleveland Metroparks

 ask
 A/P CASH DISBURSEMENTS

 P 11

 apcshdsb

CASH ACCOUNT: 0000000 100000 Cash CHECK NO CHK DATE TYPE VENDOR NAME	VOUCHER	INVOICE	INV DATE	PO	CHECK RUN	NET
			INVOICE DTL DESC			
Invoice: 8453940000			WATER 5/3-6/4/18			
Invoice: 1642177266		1642177266	06/05/2018 WATER 5/2-6/1/18	20181199	06/15/18	42.24
Invoice: 1250437646		1250437646	06/05/2018 WATER 5/2-6/4/18	20181199	06/15/18	141.43
Invoice: 0823810000		0823810000	06/04/2018 WATER 5/3-6/4/18	20181199	06/15/18	118.50
Invoice: 0893740000		0893740000	06/04/2018 WATER 5/3-6/4/18	20181199	06/15/18	66.35
Invoice: 2276130000		2276130000	06/04/2018 WATER 5/3-6/4/18	20181199	06/15/18	66.35
Invoice: 2286622408		2286622408	06/07/2018 WATER 5/7-6/6/18	20181199	06/15/18	71.40
Invoice: 2461239331		2461239331	06/07/2018 WATER 5/7-6/6/18	20181199	06/15/18	319.29
Invoice: 2893740000		2893740000	06/04/2018 WATER 5/3-6/4/18	20181199	06/15/18	66.35
Invoice: 4236610000		4236610000	06/08/2018 WATER 5/8-6/7/18	20181199	06/15/18	18.27
Invoice: 4669263329		4669263329	06/04/2018 WATER 5/3-6/4/18		06/15/18	66.35
Invoice: 5195470143		5195470143	06/04/2018 WATER 5/2-6/1/18	20181199	06/15/18	154.45
Invoice: 5528813910		5528813910	06/04/2018 WATER 5/3-6/4/18	20181199	06/15/18	66.35
Invoice: 5698219853		5698219853	06/04/2018 WATER 5/3-6/4/18	20181199	06/15/18	66.35
Invoice: 6403067688		6403067688	06/04/2018 WATER 5/3-6/4/18	20181199	06/15/18	66.35
Invoice: 7031020000		7031020000	06/08/2018 WATER 5/8-6/7/18	20181199	06/15/18	65.22
Invoice: 7406510000		7406510000	06/04/2018 WATER 5/3-6/4/18	20181199	06/15/18	118.50
Invoice: 7911050000		7911050000	06/04/2018 WATER 5/3-6/4/18	20181199	06/15/18	118.50



06/15/2018 10:04 | Cleveland Metroparks | P 12 | A/P CASH DISBURSEMENTS | apcshdsb

CASH ACCOUNT: 0000000 100000 Cash CHECK NO CHK DATE TYPE VENDOR NAME	VOUCHER	INVOICE	INV	DATE	PO	CHECK RUN	NET
			INVOICE DTL	DESC			
Invoice: 7942710000		7942710000	06/0- WATER 5/3-6/4		20181199	06/15/18	118.50
Invoice: 8384213822		8384213822	06/0° WATER 5/7-6/0		20181199	06/15/18	272.71
Invoice: 9360440000		9360440000	06/0 WATER 5/3-6/		20181199	06/15/18	66.35
				CHEC	2K 257	762 TOTAL:	2,679.32
257763 06/15/2018 PRTD 1557 CITY OF CLEVELAND Invoice: 3547610000		3547610000	06/0 WATER 6/4-6/		20181199	06/15/18	6,593.99
Invoice: 5557510000		5557510000	06/0 WATER 5/4-6/		20181199	06/15/18	1,441.99
Invoice: 4206841306		4206841306	06/09 WATER 5/3-6/4		20181199	06/15/18	715.80
Invoice: 1195616858		1195616858	06/0 WATER 5/2-6/1		20181199	06/15/18	1,515.06
Invoice: 6031020000		6031020000	06/09 WATER 5/8-6/		20181199	06/15/18	1,286.48
				CHEC	CK 257	763 TOTAL:	11,553.32
257764 06/15/2018 PRTD 214 CLUB METRO Invoice: PAYROLL 6/9/18		PAYROLL 6/9/18	06/09 EMPLOYEE DEDI	9/2018 UCTIONS	S	06/15/18	246.85
				CHEC	CK 257'	764 TOTAL:	246.85
257765 06/15/2018 PRTD 4903 COCA-COLA BOTTLING C Invoice: 8995203313	2	8995203313	05/2- LEDGE CONCES			06/15/18	747.78
				CHEC	CK 257	765 TOTAL:	747.78
257766 06/15/2018 PRTD 218 COLLINS EQUIPMENT CO Invoice: 51990)	51990				06/15/18 RLY INSPECTION	495.00
				CHEC	2K 257	766 TOTAL:	495.00
257767 06/15/2018 PRTD 1571 COLUMBIA GAS OF OHIC Invoice: 18998496 001 000 8)	18998496 001 0	00 8 06/13 GAS 5/9-6/8/3		20181174	06/15/18	28.06



 06/15/2018 10:04
 Cleveland Metroparks

 ask
 A/P CASH DISBURSEMENTS

 P 13

 apcshdsb

CASH ACCOUNT: 0000000 100000 CHECK NO CHK DATE TYPE VENDOR	Cash NAME	VOUCHER	INVOICE	INV DATE	PO	CHECK RUN	NET
				INVOICE DTL DESC			
Invoice: 18991464 001 000	2		18991464 001 00	0 2 06/11/201 GAS 5/9-6/8/18	3 2018117	4 06/15/18	32.80
				CH	ECK 25'	7767 TOTAL:	60.86
257768 06/15/2018 PRTD 1575 Invoice: IN2544682	COMDOC, INC		IN2544682	04/11/201 NETWORK/NON-NETWO		0 06/15/18 R AGMT.(MARCH 2018	968.31
				CH	ECK 25'	7768 TOTAL:	968.31
257769 06/15/2018 PRTD 1577 Invoice: PAYROLL 6/9/18	COMMITTEE FOR OUR CM		PAYROLL 6/9/18	06/09/201 EMPLOYEE DEDUCTION		06/15/18	173.90
				CH	ECK 25'	7769 TOTAL:	173.90
257770 06/15/2018 PRTD 6887 Invoice: PAYROLL 6/9/18	COMMUNITY WEST FOUND		PAYROLL 6/9/18	06/09/201 EMPLOYEE DEDUCTION		06/15/18	7.85
				CH	ECK 25'	7770 TOTAL:	7.85
257771 06/15/2018 PRTD 1613 Invoice: 001 6011 0232133			001 6011 023213	301 06/01/201 BIG MET CABLE SER		5 06/15/18 6/30/18	116.29
				CH	ECK 25'	7771 TOTAL:	116.29
257772 06/15/2018 PRTD 1613 Invoice: 001 6011 0252628			001 6011 025262	801 06/08/201 SENECA CABLE/INTE		5 06/15/18 ICE 6/8-7/7/18	319.52
				CH	ECK 25'	7772 TOTAL:	319.52
257773 06/15/2018 PRTD 1624 Invoice: 35918148	CROP PRODUCTION SERV		35918148	05/12/201 GRASS SEED BID 63		6 06/15/18	347.97
Invoice: 35918149			35918149	05/12/201 FERTILIZER BID 63		0 06/15/18	1,039.20
Invoice: 35918153			35918153	05/12/201 FERTILIZER/INSECT		0 06/15/18 6315	7,539.60
Invoice: 35918154			35918154	05/12/201 HERBICIDE BID 631		0 06/15/18	580.00
Invoice: 35918150			35918150	05/12/201 MISC.TURF SUPPLY		7 06/15/18	619.00
			35918151	05/12/201	3 2018163	7 06/15/18	935.00



 06/15/2018 10:04
 Cleveland Metroparks

 ask
 A/P CASH DISBURSEMENTS

 P 14

 apcshdsb

CASH ACCOUNT: 0000000 100000 Cash CHECK NO CHK DATE TYPE VENDOR NAME	VOUCHER INVOICE	INV DATE E	PO CHECK RUN	NET
		INVOICE DTL DESC		
Invoice: 35918151		HERBICIDE BID 6315		
Invoice: 35918152	35918152	05/12/2018 20 FUNGICIDE BID 6315	0181637 06/15/18	1,018.00
Invoice: 36004450	36004450	05/17/2018 20 FERTILIZER BID 6315	0181637 06/15/18	1,179.60
Invoice: 36406956	36406956	06/08/2018 20 FERTILIZER/MISC.TURF	0181637 06/15/18 SUPPLY BID 6315	4,069.20
		CHECK	257773 TOTAL:	17,327.57
257774 06/15/2018 PRTD 1739 DOMINION ENERGY Invoice: 8 5000 1296 0787	8 5000 1296	0787 06/05/2018 20 GAS 5/4-6/5/18	0181204 06/15/18	37.98
Invoice: 1 4403 0013 3802	1 4403 0013	3802 06/08/2018 20 GAS 5/9-6/8/18	0181204 06/15/18	82.74
Invoice: 1 4403 0013 3817	1 4403 0013	3817 06/08/2018 20 GAS 5/9-6/8/18	0181204 06/15/18	37.24
Invoice: 8 4400 0013 3785	8 4400 0013	3785 06/08/2018 20 GAS 5/9-6/8/18	0181204 06/15/18	31.97
		CHECK	257774 TOTAL:	189.93
257775 06/15/2018 PRTD 999998 CHORBA, BILL Invoice: REIMBURSEMENT	REIMBURSEMEN	T 06/07/2018 AICPA ANNUAL MEMBERSE		605.00
		CHECK	257775 TOTAL:	605.00
257776 06/15/2018 PRTD 999998 FETZER, VALERIE Invoice: REIMBURSEMENT	REIMBURSEMEN	T 06/07/2018 FITNESS PROGRAM-FETZE	06/15/18 :R	150.00
		CHECK	257776 TOTAL:	150.00
257777 06/15/2018 PRTD 999998 VANCE, LORI Invoice: REIMBURSEMENT	REIMBURSEMEN	T 06/06/2018 FITNESS PROGRAM-VANCE	06/15/18	250.00
		CHECK	257777 TOTAL:	250.00
257778 06/15/2018 PRTD 999998 WALKER, MARGARET Invoice: REIMBURSEMENT	REIMBURSEMEN	T 06/06/2018 FITNESS PROGRAM-WALKE	06/15/18 CR	100.20



 06/15/2018 10:04
 Cleveland Metroparks

 ask
 A/P CASH DISBURSEMENTS

 P 15

 apcshdsb

CASH ACCOUNT: 0000000 100000 Cast CHECK NO CHK DATE TYPE VENDOR NAME		INVOICE	INV DATE	PO	CHECK RUN	NET
			INVOICE DTL DESC			
			СНЕС	ĽK 257	778 TOTAL:	100.20
257779 06/15/2018 PRTD 314 EARTHSHAI Invoice: PAYROLL 6/9/18	RE OHIO	PAYROLL 6/9/18	06/09/2018 EMPLOYEE DEDUCTIONS	}	06/15/18	33.46
			CHEC	K 257	779 TOTAL:	33.46
257780 06/15/2018 PRTD 319 ERIE MATE Invoice: 4851	ERIALS INC	4851	05/31/2018 AGGREGATE BID 6273	20171905	06/15/18	2,990.64
Invoice: 4855		4855	05/31/2018 AGGREGATE BID 6273	20181251	06/15/18	2,161.21
			CHEC	K 257	780 TOTAL:	5,151.85
257781 06/15/2018 PRTD 3354 EXPEDIENT Invoice: B1-377706	T / CONTINEN	B1-377706	05/12/2018 WEBSITE HOSTING FEE			1,439.00
			CHEC	K 257	781 TOTAL:	1,439.00
257782 06/15/2018 PRTD 1834 FIRST COL Invoice: 2163516300	MMUNICATIONS	2163516300	06/01/2018 TELEPHONE 5/1-5/31/		06/15/18	23.95
Invoice: 2163516300		2163516300	06/01/2018 TELEPHONE 5/1-5/31/		06/15/18	10.77
			CHEC	2K 257	782 TOTAL:	34.72
257783 06/15/2018 PRTD 4683 MIKE FLET Invoice: PERFORMER 7/13/18	TCHER	PERFORMER 7/13/	18 06/07/2018 ENM CONCERT	20182253	06/15/18	400.00
			CHEC	2K 257	783 TOTAL:	400.00
257784 06/15/2018 PRTD 4683 MIKE FLET Invoice: PERFORMER 6/2/18	TCHER	PERFORMER 6/2/1	.8 05/29/2018 E 55TH CONCERT	20182253	06/15/18	400.00
			CHEC	K 257	784 TOTAL:	400.00
257785 06/15/2018 PRTD 7567 FOREVER 1 Invoice: 115246	REDWOOD	115246	05/01/2018 ASIAN HIGHLANDS LUT			3,301.14
			CHEC	K 257	785 TOTAL:	3,301.14



 06/15/2018 10:04
 Cleveland Metroparks

 ask
 A/P CASH DISBURSEMENTS

 P 16

 apcshdsb

CASH ACCOUNT: 0000000 100000 Cash CHECK NO CHK DATE TYPE VENDOR NAME	VOUCHER INVOICE	INV DATE	PO CHECK RUN	NET
		INVOICE DTL DESC		
257786 06/15/2018 PRTD 351 FOUR O CORPORATION Invoice: W200518-IN	W200518-IN	05/23/2018 VEHICLE/EQUIPMENT F	20182391 06/15/18 LUIDS	548.65
Invoice: W201330-IN	W201330-IN	05/30/2018 VEHICLE/EQUIPMENT F	20182577 06/15/18 LUIDS	81.25
Invoice: W201421-IN	W201421-IN	05/30/2018 VEHICLE/EQUIPMENT F	20182478 06/15/18 LUIDS	327.35
Invoice: M038822-IN	M038822-IN	06/06/2018 VEHICLE/EQUIPMENT F	20182206 06/15/18 LUIDS	980.50
Invoice: M038823-IN	M038823-IN	06/06/2018 VEHICLE/EQUIPMENT F	20182206 06/15/18 LUIDS	16.63
Invoice: W201377-IN	W201377-IN	05/30/2018 VEHICLE/EQUIPMENT F	20182206 06/15/18 LUIDS	442.83
Invoice: W201735-IN	W201735-IN	05/30/2018 VEHICLE/EQUIPMENT F	20182206 06/15/18 LUIDS	550.86
Invoice: W201790-IN	W201790-IN	06/06/2018 VEHICLE/EQUIPMENT F	20182576 06/15/18 LUIDS	21.75
Invoice: W201875-IN	W201875-IN	06/06/2018 VEHICLE/EQUIPMENT F	20182206 06/15/18 LUIDS	31.80
Invoice: W202037-IN	W202037-IN	06/06/2018 VEHICLE/EQUIPMENT F	20182540 06/15/18 LUIDS	706.55
		CHEC	K 257786 TOTAL:	3,708.17
257787 06/15/2018 PRTD 1864 FRESH FORK MARKET Invoice: 060118A	060118A	06/01/2018 ZOO ANIMAL PRODUCE	20181040 06/15/18	182.00
		CHEC	K 257787 TOTAL:	182.00
257788 06/15/2018 PRTD 1868 FRONTIER Invoice: 330-239-4140-0603115	330-239-4140-0	0603115 06/01/2018 TELEPHONE 6/1-6/30/	20181159 06/15/18 18	63.92
		CHEC	K 257788 TOTAL:	63.92
257789 06/15/2018 PRTD 1888 GCSAA Invoice: 710102	710102		20182607 06/15/18 /31/19 (VECCHIO #232	380.00
Invoice: 716359	716359		20182607 06/15/18 /30/19 (DOUGLAS #132	380.00



P 17 apcshdsb

06/15/2018 10:04 Cleveland Metroparks
ask A/P CASH DISBURSEMENTS

CASH ACCOUNT: 0000000 100000 Cash ECK NO CHK DATE TYPE VENDOR NAME	VOUCHER	INVOICE	INV DATE PO CHECK RUN	NET
			INVOICE DTL DESC	
Invoice: 717105		717105	04/24/2018 20182607 06/15/18 MEMBERSHIP 7/1/18-6/30/19 (PUCKY #157986)	380.00
Invoice: 717535		717535	06/06/2018 20182607 06/15/18 MEMBERSHIP 7/1/18-6/30/19 (DONNER #237376)	380.00
Invoice: 718417		718417	06/06/2018 20182607 06/15/18 MEMBERSHIP 7/1/18-6/30/19 (MCHUGH #14466)	380.00
Invoice: 720417		720417	05/08/2018 20182607 06/15/18 MEMBERSHIP 7/1/18-6/30/19 (ROEDER #17614)	380.00
			CHECK 257789 TOTAL:	2,280.00
257790 06/15/2018 PRTD 1902 GORDON FOOD SERVICE, Invoice: 959032069	,	959032069	05/16/2018 20172297 06/15/18 ENM RESTAURANT COOP#6279	50.27
Invoice: 959032099		959032099	05/27/2018 20172297 06/15/18 ENM RESTAURANT COOP#6279	50.04
Invoice: 959032099*		959032099*	05/27/2018 20170573 06/15/18 ENM RESTAURANT NON-BID ITEM	7.99
Invoice: 959032165		959032165	05/30/2018 20172297 06/15/18 ENM RESTAURANT COOP#6279	7.99
Invoice: 959032254		959032254	06/03/2018 20172297 06/15/18 ENM RESTAURANT COOP#6279	14.97
Invoice: 642637		642637	05/16/2018 20170937 06/15/18 BIG MET CONCESSION REBATE CREDIT	-9.87
Invoice: 910124331		910124331	06/01/2018 20172087 06/15/18 L.MET CLUBHOUSE COOP#6279	6.00
Invoice: 910124388		910124388	06/03/2018 20172087 06/15/18 L.MET CLUBHOUSE COOP#6279	52.80
Invoice: 959031933		959031933	05/21/2018 20170573 06/15/18 ENM RESTAURANT NON-BID ITEM	70.06
Invoice: 959032017		959032017	05/24/2018 20170573 06/15/18 ENM RESTAURANT NON-BID ITEM	58.07
Invoice: 186399749*		186399749*	06/05/2018 20170937 06/15/18 SLEEPY CONCESSION NON-BID ITEM	69.27
Invoice: 186427857		186427857	06/06/2018 20170937 06/15/18 SLEEPY CONCESSION NON-BID ITEM	197.31
		186405004	06/05/2018 20170937 06/15/18	83.54



06/15/2018 10:04 ask

Cleveland Metroparks A/P CASH DISBURSEMENTS

P 18 apcshdsb

ASH ACCOUNT: 0000000 100000 Cash CK NO CHK DATE TYPE VENDOR NAME	VOUCHER	INVOICE	INV DATE PO CHECK RUN	NET
			INVOICE DTL DESC	
Invoice: 186405004			BIG MET CONCESSION NON-BID ITEM	
Invoice: 186431459*		186431459*	06/06/2018 20170937 06/15/18 SENECA CONCESSION NON-BID ITEM	146.16
Invoice: 759156601		759156601	06/07/2018 20170937 06/15/18 SLEEPY CONCESSION NON-BID ITEM	7.96
Invoice: 759156601*		759156601*	06/07/2018 20172225 06/15/18 SLEEPY CONCESSION COOP#6279	222.03
Invoice: 910124595		910124595	06/09/2018 20172087 06/15/18 L.MET CLUBHOUSE COOP#6279	67.28
Invoice: 959032295		959032295	06/05/2018 20172225 06/15/18 SLEEPY CONCESSION COOP#6279	26.46
Invoice: 959032339		959032339	06/06/2018 20172225 06/15/18 SLEEPY CONCESSION COOP#6279	15.37
Invoice: 959032367		959032367	06/06/2018 20172225 06/15/18 SLEEPY CONCESSION COOP#6279	186.59
Invoice: 965022587		965022587	06/04/2018 20172225 06/15/18 SENECA CONCESSION COOP#6279	170.91
Invoice: 959031674		959031674	05/09/2018 20172297 06/15/18 ENM COOP#6279	11.17
Invoice: 959031674*		959031674*	05/09/2018 20170573 06/15/18 ENM NON-BID ITEM	40.78
Invoice: 959031770		959031770	05/12/2018 20170573 06/15/18 ENM NON-BID ITEM	87.98
Invoice: 959031770*		959031770*	05/12/2018 20172297 06/15/18 ENM COOP#6279	7.95
			CHECK 257790 TOTAL: 1,	649.08
57791 06/15/2018 PRTD 1902 GORDON FOOD SERVICE Invoice: 186399749	Ξ,	186399749	06/05/2018 20172225 06/15/18 2, SLEEPY CONCESSION COOP#6279	146.19
Invoice: 186427857*		186427857*	06/06/2018 20172225 06/15/18 SLEEPY CONCESSION COOP#6279	734.29
Invoice: 186403850		186403850	06/05/2018 20172225 06/15/18 SHAWNEE CONCESSION COOP#6279	599.31
Invoice: 186403850*		186403850*	06/05/2018 20170937 06/15/18 SHAWNEE CONCESSION NON-BID ITEM	320.00



 06/15/2018 10:04
 Cleveland Metroparks

 ask
 A/P CASH DISBURSEMENTS

 P 19

 apcshdsb

CASH ACCOUNT: 0000000 100000 CHECK NO CHK DATE TYPE VENDOR	Cash NAME	VOUCHER	INVOICE	INV DA	re po	CHECK RUN	NET
				INVOICE DTL DESC	2		
Invoice: 186405004*			186405004*	06/05/20 BIG MET CONCESSI		2225 06/15/18 #6279	612.49
Invoice: 186431459			186431459	06/06/20 SENECA CONCESSIO		2225 06/15/18 6279	406.40
Invoice: 959032006			959032006	05/24/20 ENM COOP#6279	018 2017	2297 06/15/18	357.29
				C	CHECK	257791 TOTAL:	5,175.97
257792 06/15/2018 PRTD 7261 (Invoice: 1123	GILL FARMS LLC		1123	06/06/20 ZOO HAY - BID #6		2545 06/15/18	2,849.92
				C	CHECK	257792 TOTAL:	2,849.92
257793 06/15/2018 PRTD 1910 (Invoice: PAYROLL 6/9/18	GIRL SCOUTS OF NORTH		PAYROLL 6/9/18	06/09/20 EMPLOYEE DEDUCT		06/15/18	32.35
				C	CHECK	257793 TOTAL:	32.35
257794 06/15/2018 PRTD 4822 (Invoice: 403	GIRL SCOUT TROOP #71		403	05/19/20 CWC KIDS FISHING	018 2018 G DERBY 1	2651 06/15/18 EVENT STAFF LUNCE	176.00
				C	CHECK	257794 TOTAL:	176.00
257795 06/15/2018 PRTD 373 (Invoice: 535107	GOOD NATURE ORGANIC		535107	06/12/20 ZOO BIO TURF LAW		2365 06/15/18 SERVICE	798.44
Invoice: 535108			535108	06/12/20 ZOO BIO TURF LAW		2365 06/15/18 SERVICE	1,596.88
Invoice: 536824			536824	06/12/20 ZOO BIO TURF LAW		2365 06/15/18 SERVICE	798.44
				C	CHECK	257795 TOTAL:	3,193.76
257796 06/15/2018 PRTD 1969 (Invoice: 73	GOSOL LLC		73	05/07/20 ELECTRICITY 4/1-		0134 06/15/18	304.11
				C	CHECK	257796 TOTAL:	304.11
257797 06/15/2018 PRTD 382 0 Invoice: 7291	GREAT LAKES CONSTRUC		7291	04/10/20 HINCKLEY LAKE DA		1304 06/15/18 CT	22,050.00



06/15/2018 10:04 ask

Cleveland Metroparks A/P CASH DISBURSEMENTS

P 20 apcshdsb

CASH ACCOUNT: 0000000 100000 CHECK NO CHK DATE TYPE VENDOR NAME	Cash VOUCHER	INVOICE	INV DATE	PO CHECK RUN	NET
			INVOICE DTL DESC		
			СНЕСК	257797 TOTAL:	22,050.00
257798 06/15/2018 PRTD 1942 GREA Invoice: PAYROLL 6/9/18	AT LAKES HIGHER E	PAYROLL 6/9/18	06/09/2018 EMPLOYEE DEDUCTIONS	06/15/18	98.18
			CHECK	257798 TOTAL:	98.18
257799 06/15/2018 PRTD 1944 GREA Invoice: 1243512-IN	AT LAKES PETROLEU	1243512-IN	05/23/2018 2 E.55TH MARINA FUEL F	0181590 06/15/18 OR RESALE SS#6330	2,702.81
Invoice: 1245788-IN		1245788-IN	05/28/2018 2 E.55TH MARINA FUEL F	0181590 06/15/18 OR RESALE SS #6330	5,779.29
Invoice: 1247107-IN		1247107-IN	05/31/2018 2 E.55TH MARINA FUEL F	0181590 06/15/18 OR RESALE SS #6330	12,729.31
			CHECK	257799 TOTAL:	21,211.41
257800 06/15/2018 PRTD 385 GREA Invoice: PAYROLL 6/9/18	ATER CLEVELAND CO	PAYROLL 6/9/18	06/09/2018 EMPLOYEE DEDUCTIONS	06/15/18	250.12
			CHECK	257800 TOTAL:	250.12
257801 06/15/2018 PRTD 425 HONE Invoice: 3325	EY HUT ICE CREAM	3325	05/30/2018 2 ENM RESTAURANT SS#63	0182330 06/15/18 29	539.25
Invoice: 3329		3329	06/01/2018 2 ENM RESTAURANT SS#63	0182330 06/15/18 29	283.00
Invoice: 3283		3283	05/30/2018 2 LEDGE CONCESSION SS#	0182550 06/15/18 6329	105.00
Invoice: 3282		3282	05/30/2018 2 HINCKLEY SPILLWAY CO	0182158 06/15/18 NCESSION SS#6329	1,201.00
Invoice: 3286		3286	06/09/2018 2 LEDGE CONCESSION SS#	0182550 06/15/18 6329	45.00
			СНЕСК	257801 TOTAL:	2,173.25
257802 06/15/2018 PRTD 432 HULI Invoice: 94387	L & ASSOCIATES IN	94387	05/25/2018 2 ESA PHASE I-FERGUSON	0182284 06/15/18 PROPERTY	1,850.00
			CHECK	257802 TOTAL:	1,850.00



 06/15/2018 10:04
 Cleveland Metroparks

 ask
 A/P CASH DISBURSEMENTS

 P 21

 apcshdsb

CASH ACCOUNT: 0000000 100000 Cash CHECK NO CHK DATE TYPE VENDOR NAME	VOUCHER INVOICE	INV DATE	PO	CHECK RUN	NET
		INVOICE DTL DESC			
257803 06/15/2018 PRTD 436 HYDROCHEM Invoice: YOH1800207	YOH1800207	05/31/2018 ROMTEC CLEAN OUT BI		06/15/18	525.00
Invoice: YOH1800226	YOH1800226	05/31/2018 SEWER CLEANING BID		06/15/18	304.95
		CHEC	K 2578	803 TOTAL:	829.95
257804 06/15/2018 PRTD 2030 ICE CREAM Invoice: 537445	SPECIALTIE 537445	05/16/2018 E. 55TH MARINA	20182034	06/15/18	136.04
		CHEC	K 2578	804 TOTAL:	136.04
257805 06/15/2018 PRTD 2039 IHEARTMEDI Invoice: 4712496358	A 4712496358	05/27/2018 ADVERTISING #6322	20181578	06/15/18	2,620.00
Invoice: 4712496477	4712496477	05/27/2018 ADVERTISING #6322	20181578	06/15/18	3,070.00
Invoice: 4712518011	4712518011	05/27/2018 ADVERTISING #6322	20181578	06/15/18	2,720.00
Invoice: 4712546826	4712546826	05/27/2018 ADVERTISING #6322	20181578	06/15/18	2,620.00
Invoice: 4712547028	4712547028	05/27/2018 ADVERTISING #6322	20181578	06/15/18	3,062.00
Invoice: 4712547530	4712547530	05/27/2018 ADVERTISING #6322	20181578	06/15/18	2,720.00
		CHEC	K 2578	805 TOTAL:	16,812.00
257806 06/15/2018 PRTD 2041 ILLUMINATI Invoice: 110 023 784 686	ING COMPANY 110 023 784 686	06/11/2018 ELECTRICITY 5/8-6/7		06/15/18	72.31
Invoice: 110 025 770 634	110 025 770 634	06/11/2018 ELECTRICITY 5/3-6/2		06/15/18	152.99
Invoice: 110 025 808 632	110 025 808 632	06/11/2018 ELECTRICITY 5/2-6/2		06/15/18	648.69
Invoice: 110 025 808 723	110 025 808 723	06/11/2018 ELECTRICITY 5/2-6/2		06/15/18	375.30
Invoice: 110 025 981 850	110 025 981 850	06/11/2018 ELECTRICITY 5/3-6/2		06/15/18	64.66



 06/15/2018 10:04
 Cleveland Metroparks

 ask
 A/P CASH DISBURSEMENTS

 P 22

 apcshdsb

CASH ACCOUNT: 0000000 100000 Cash CHECK NO CHK DATE TYPE VENDOR NAME	VOUCHER INVOICE	INV DATE	PO	CHECK RUN	NET
		INVOICE DTL DESC			
Invoice: 110 027 457 453	110 027 457 453	06/11/2018 ELECTRICITY 5/2-6/1		06/15/18	552.88
Invoice: 110 058 480 952	110 058 480 952	06/11/2018 ELECTRICITY 5/2-6/1		06/15/18	1,049.10
Invoice: 110 107 409 614	110 107 409 614	06/08/2018 ELECTRICITY 5/4-6/6		06/15/18	88.23
Invoice: 110 097 123 340	110 097 123 340	06/08/2018 ELECTRICITY 5/4-6/5	20181176 0 /18	06/15/18	171.42
Invoice: 110 027 472 502	110 027 472 502	06/11/2018 ELECTRICITY 5/5-6/5		06/15/18	168.05
Invoice: 110 027 646 436	110 027 646 436	06/11/2018 ELECTRICITY 5/5-6/5		06/15/18	147.54
Invoice: 110 026 852 217	110 026 852 217	06/11/2018 ELECTRICITY 5/5-6/5		06/15/18	476.78
Invoice: 110 064 475 293	110 064 475 293	06/11/2018 ELECTRICITY 5/3-6/4		06/15/18	71.78
Invoice: 110 052 359 558	110 052 359 558	06/13/2018 ELECTRICITY 5/9-6/1		06/15/18	85.98
Invoice: 110 020 676 836	110 020 676 836	06/13/2018 ELECTRICITY 5/9-6/1		06/15/18	65.90
Invoice: 110 021 372 492	110 021 372 492	06/13/2018 ELECTRICITY 5/9-6/1		06/15/18	75.57
Invoice: 110 024 359 884	110 024 359 884	06/12/2018 ELECTRICITY 5/8-6/7		06/15/18	528.48
Invoice: 110 054 116 410	110 054 116 410	06/12/2018 ELECTRICITY 5/4-6/6		06/15/18	2,035.27
Invoice: 110 023 780 809	110 023 780 809	06/12/2018 ELECTRICITY 5/8-6/7		06/15/18	103.40
		CHEC		6 TOTAL:	6,934.33
257807 06/15/2018 PRTD 6174 AQUATIC EQUIPMENT & Invoice: 4424	4424	05/29/2018 AEC OZONE GENERATOR		06/15/18	6,230.00
		CHEC	K 25780	7 TOTAL:	6,230.00



 06/15/2018 10:04
 Cleveland Metroparks

 ask
 A/P CASH DISBURSEMENTS

 P 23

 apcshdsb

CASH ACCOUNT: 0000000 100000 CHECK NO CHK DATE TYPE VENDO	Cash R NAME	VOUCHER	INVOICE	INV DATE	PO	CHECK RUN	NET
				INVOICE DTL DESC			
257808 06/15/2018 PRTD 207 Invoice: 301800-5	O INTERFINISH, LLC		301800-5			81468 06/15/18 PET CLEANING SERVICE	250.00
				CH	ECK	257808 TOTAL:	250.00
257809 06/15/2018 PRTD 209 Invoice: 5/27/18-6/9/18	5 J K ANIMAL ADVENTURE	3	5/27/18-6/9/18	06/09/201 CAMEL RIDE REIMBU		06/15/18 NT	12,924.20
				CH	IECK	257809 TOTAL:	12,924.20
257810 06/15/2018 PRTD 699 Invoice: 6/30/18	3 JOHN KATZBACH JR		6/30/18	06/12/201 E.55TH MARINA PER		82617 06/15/18 R	500.00
				CH	IECK	257810 TOTAL:	500.00
257811 06/15/2018 PRTD 48 Invoice: 4236606	3 JOSHEN PAPER & PACK	A	4236606	05/22/201 ENM RESTAURANT NO		71302 06/15/18 ITEMS	133.24
Invoice: 4236606*			4236606*			72509 06/15/18 AN LINERS BID 6287	24.88
Invoice: 4235807			4235807			82480 06/15/18 AN LINERS BID 6287	12.44
Invoice: 4242278			4242278	05/31/201 PAPER PRODUCTS NO		71302 06/15/18	94.70
Invoice: 4242278*			4242278*	05/31/201 PAPER PRODUCTS/TR		72509 06/15/18 AN LINERS-#6287	110.75
Invoice: 4243975			4243975	06/01/201 PAPER PRODUCTS NO		71302 06/15/18	177.26
Invoice: 4246938			4246938			81252 06/15/18 AN LINERS BID 6287	60.00
Invoice: 4243760			4243760			70951 06/15/18 AN LINERS BID 6287	225.70
Invoice: 4248132			4248132			81107 06/15/18 AN LINERS BID 6287	621.75
Invoice: 4247404			4247404			82600 06/15/18 AN LINERS-NON BID	143.94
Invoice: 4247404*			4247404*			72335 06/15/18 AN LINERS BID 6287	257.55



 06/15/2018 10:04
 Cleveland Metroparks
 P 24

 ask
 A/P CASH DISBURSEMENTS
 apcshdsb

CASH ACCOUNT: 0000000 10 ECK NO CHK DATE TYPE	00000 Cash VENDOR NAME	VOUCHER	INVOICE	INV DATE	PO	CHECK RUN	NET
				INVOICE DTL DESC			
Invoice: 4247404**			4247404**	06/07/2018 2 PAPER PRODUCTS/TRASH			112.45
Invoice: 4250028			4250028	06/12/2018 2 PAPER PRODUCTS/TRASE			376.25
				CHECK	2578	11 TOTAL:	2,350.91
257812 06/15/2018 PRTD Invoice: 14176755	2149 PING		14176755	04/25/2018 2 MDSE FOR RESALE	20182288	06/15/18	587.89
				CHECK	2578	12 TOTAL:	587.89
257813 06/15/2018 PRTD Invoice: 162124	2176 KLYN NURSERIES, I	NC	162124	06/11/2018 2 NON BID PLANT MATERI		06/15/18	2,374.50
Invoice: 160312			160312	04/30/2018 2 LAKEFRONT PLANT MATE		06/15/18	990.00
				CHECK	2578	13 TOTAL:	3,364.50
257814 06/15/2018 PRTD Invoice: PERFORMER	503 PAUL KOVAC 7/8/18		PERFORMER 7/8/1	.8 04/11/2018 2 LOOK ABOUT LODGE CON		06/15/18	650.00
				CHECK	2578	14 TOTAL:	650.00
257815 06/15/2018 PRTD Invoice: 86113	532 L'NIQUE RENTAL CO	MPA	86113	06/08/2018 2 EDGEWATER LIVE LINEN		06/15/18	266.50
				CHECK	2578	15 TOTAL:	266.50
257816 06/15/2018 PRTD Invoice: MAY 2018	507 LAKE ERIE GOLF CA	RS	MAY 2018	05/31/2018 GOLF CAR RENTAL RFP‡		06/15/18	31,635.94
				CHECK	2578	16 TOTAL:	31,635.94
257817 06/15/2018 PRTD Invoice: VG24339	2208 LAKE ERIE GRAPHIC	:S	VG24339	05/31/2018 2 SUV GRAPHICS	20182058	06/15/18	3,265.00
				CHECK	2578	17 TOTAL:	3,265.00
257818 06/15/2018 PRTD Invoice: PAYROLL 6/9	508 LAKE ERIE NATURE 9/18	& S	PAYROLL 6/9/18	06/09/2018 EMPLOYEE DEDUCTIONS		06/15/18	118.31



CASH ACCOUNT: 0000000 1 HECK NO CHK DATE TYPE	.00000 Cash VENDOR NAME	VOUCHER	INVOICE	INV D	ATE	PO	CHECK RUN	NET
				INVOICE DTL DE	SC			
					CHECK	257	818 TOTAL:	118.31
257819 06/15/2018 PRTD Invoice: 57929	526 LINDSAY PRECAST PROD)	57929	05/30/ 16X6' BOX CULV			06/15/18	4,451.07
Invoice: 57930			57930	05/30/ 16x6' BOX CULV			06/15/18	4,451.07
Invoice: 57931			57931	05/30/ 16X6' BOX CULV			06/15/18	4,451.08
					CHECK	257	819 TOTAL:	13,353.22
257820 06/15/2018 PRTD Invoice: 49717	533 LODI LUMBER, INC		49717	05/02/ CEDAR LUMBER	2018 2	0182178	06/15/18	13,443.60
					CHECK	257	820 TOTAL:	13,443.60
257821 06/15/2018 PRTD Invoice: 4/30/18	7475 MARBLE BUILDER DIREC	!	4/30/18	04/30/ CALACATTA QUAR			06/15/18	2,453.95
					CHECK	257	821 TOTAL:	2,453.95
257822 06/15/2018 PRTD Invoice: 1894735	2336 MEDINA SUPPLY CO		1894735	06/04/ CONCRETE BID 6		0182514	06/15/18	365.00
					CHECK	257	822 TOTAL:	365.00
257823 06/15/2018 PRTD Invoice: PERFORMER			PERFORMER	7/6/18 06/04/ ENM CONCERT	2018 2	0182251	06/15/18	275.00
					CHECK	257	823 TOTAL:	275.00
257824 06/15/2018 PRTD Invoice: 0268308	574 MERSANT INT'L LIMITE	1	0268308	05/09/ BROKER SERVICE			06/15/18	608.00
					CHECK	257	824 TOTAL:	608.00
257825 06/15/2018 PRTD Invoice: 42095	2362 MIDWEST EQUIPMENT		42095	06/04/ CRANE RENTAL	2018 2	0182499	06/15/18	2,550.00
					CHECK	257	825 TOTAL:	2,550.00



CASH ACCOUNT: 0000000 1000 CHECK NO CHK DATE TYPE VEN	000 Cash DOR NAME	VOUCHER	INVOICE	INV DATE	PO	CHECK RUN	NET
				INVOICE DTL DESC			
257826 06/15/2018 PRTD 7 Invoice: 7/7/18	823 BRUCE A. MILES		7/7/18	06/12/2018 E.55TH MARINA PERFO		06/15/18	450.00
				CHEC	к 2578	326 TOTAL:	450.00
257827 06/15/2018 PRTD 2 Invoice: 5655936 RI	2377 MIZUNO USA INC - NDC		5655936 RI	06/12/2018 MDSE FOR RESALE	20181220	06/15/18	202.81
				CHEC	к 2578	327 TOTAL:	202.81
257828 06/15/2018 PRTD Invoice: 1028998	597 MORGAN LINEN		1028998	06/06/2018 TOWELS/LINENS-E 55T		06/15/18	77.12
Invoice: 1027558			1027558	06/04/2018 TOWELS/LINENS-ENM	20181342	06/15/18	246.19
Invoice: 1023526			1023526	05/28/2018 TOWELS/LINENS-EW BE		06/15/18	118.83
Invoice: 1025428			1025428	05/30/2018 TOWELS/LINENS-E 55T		06/15/18	77.12
Invoice: 1027102			1027102	06/04/2018 TOWELS/LINENS-EW BE		06/15/18	118.83
				CHEC	K 2578	328 TOTAL:	638.09
257829 06/15/2018 PRTD 2 Invoice: 4352	2411 N.A.S. INC		4352	05/11/2018 BAIT FOR RESALE	20181698	06/15/18	70.00
Invoice: 5405			5405	05/18/2018 LIVE BAIT-E 55TH	20181698	06/15/18	19.00
Invoice: 5482			5482	05/29/2018 LIVE BAIT-E 55TH	20181698	06/15/18	90.00
Invoice: 4569			4569	06/08/2018 LIVE BAIT-EW PIER	20182148	06/15/18	160.00
				CHEC	к 2578	329 TOTAL:	339.00
257830 06/15/2018 PRTD 2 Invoice: 6906450000	2443 NORTHEAST OHIO REGIO		6906450000	06/01/2018 SEWER 4/27-5/30/18	20181205	06/15/18	157.27
Invoice: 2178000002			2178000002	06/05/2018 SEWER 5/2-6/4/18	20181205	06/15/18	225.95



 06/15/2018 10:04
 Cleveland Metroparks
 P 27

 ask
 A/P CASH DISBURSEMENTS
 apcshdsb

CASH ACCOUNT: 0000000 100000 Cash CHECK NO CHK DATE TYPE VENDOR NAME	VOUCHER INVOICE	INV DATE	PO	CHECK RUN	NET
		INVOICE DTL DESC			
Invoice: 2284460003	2284460003	06/05/2018 SEWER 5/2-6/1/18	20181205	06/15/18	4.95
Invoice: 3143670004	3143670004	06/04/2018 SEWER 5/2-6/1/18	20181205	06/15/18	119.87
Invoice: 6873850000	6873850000	06/05/2018 SEWER 5/2-6/1/18	20181205	06/15/18	31.47
Invoice: 8411082489	8411082489	05/30/2018 SEWER 4/27-5/29/18	20181205	06/15/18	264.79
Invoice: 9275090222	9275090222	06/05/2018 SEWER 5/3-6/4/18	20181205	06/15/18	1,216.03
		CHEC	rk 2578	330 TOTAL:	2,020.33
257831 06/15/2018 PRTD 632 NORTH COAST PERENT Invoice: 18-447	NIA 18-447	05/09/2018 PLANT MATERIAL	20181984	06/15/18	1,203.63
		CHEC	K 2578	331 TOTAL:	1,203.63
257832 06/15/2018 PRTD 2479 BRANDT MEAT COMPAI Invoice: 284572	NY 284572	05/22/2018 MERWIN'S SS#6307	20181139	06/15/18	724.35
Invoice: 286279	286279	05/23/2018 ENM RESTAURANT SS#6		06/15/18	743.38
Invoice: 288235	288235	05/24/2018 E.55TH RESTAURANT S		06/15/18	1,175.05
Invoice: 290560	290560	05/25/2018 ENM RESTAURANT SS#6		06/15/18	40.75
Invoice: 290569	290569	05/25/2018 E.55TH RESTAURANT S		06/15/18	209.30
Invoice: 290575	290575	05/25/2018 MERWIN'S SS#6307	20181139	06/15/18	212.99
Invoice: 290577	290577	05/25/2018 MERWIN'S SS#6307	20181139	06/15/18	1,581.60
Invoice: 292105	292105	05/29/2018 ENM RESTAURANT SS#6		06/15/18	313.77
Invoice: 294809	294809	05/30/2018 E.55TH RESTAURANT S		06/15/18	511.22
	294818	05/30/2018	20181139	06/15/18	592.92



 06/15/2018 10:04
 Cleveland Metroparks
 P 28

 ask
 A/P CASH DISBURSEMENTS
 apcshdsb

CASH ACCOUNT: 0000000 100000 Cash CHECK NO CHK DATE TYPE VENDOR NAME	VOUCHER	INVOICE	INV DATE	PO	CHECK RUN	NET
			INVOICE DTL DESC			
Invoice: 294818			MERWIN'S SS#6307			
Invoice: 296813		296813	05/31/2018 EBH RESTAURANT SS#6		06/15/18	2,308.59
Invoice: 299212		299212	06/01/2018 ENM RESTAURANT SS#6		06/15/18	246.98
Invoice: 299217		299217	06/01/2018 E55TH RESTAURANT SS		06/15/18	873.89
Invoice: 299234		299234	06/01/2018 MERWIN'S SS#6307	20181139	06/15/18	3,022.22
			CHEC	K 2578	332 TOTAL:	12,557.01
257833 06/15/2018 PRTD 2499 OCCUPATIONAL HEALTH Invoice: 902737195	I	902737195	06/06/2018 EMPLOYMENT EXPENSE			252.00
Invoice: 902737209		902737209	06/06/2018 CONCESSION SS 6307-		06/15/18	36.00
			CHEC	!K 2578	333 TOTAL:	288.00
257834 06/15/2018 PRTD 2523 ODJFS Invoice: 0805937-00-00		0805937-00-00	06/07/2018 UNEMPLOYMENT COMPEN		06/15/18	11,665.94
			CHEC	K 2578	334 TOTAL:	11,665.94
257835 06/15/2018 PRTD 659 OHIO DEFERRED COMPE Invoice: PAYROLL 6/9/18	'n	PAYROLL 6/9/18	06/09/2018 EMPLOYEE DEDUCTIONS	}	06/15/18	85,606.04
			CHEC	K 2578	335 TOTAL:	85,606.04
257836 06/15/2018 PRTD 672 O.P. AQUATICS Invoice: 1142128-001		1142128-001	06/07/2018 POOL CHEMICALS-LEDG		06/15/18	202.50
Invoice: 1142128-000		1142128-000	06/08/2018 POOL CHEMICALS-LEDG		06/15/18	155.00
			CHEC	K 2578	336 TOTAL:	357.50
257837 06/15/2018 PRTD 2560 OHIO TEAMSTERS CR U Invoice: PAYROLL 6/9/18	N	PAYROLL 6/9/18	06/09/2018 EMPLOYEE DEDUCTIONS	3	06/15/18	700.00



06/15/2018 10:04 ask

Cleveland Metroparks A/P CASH DISBURSEMENTS

P 29 apcshdsb

CASH ACCOUNT: 0000000 100000 CHECK NO CHK DATE TYPE VENDOR	Cash NAME	VOUCHER	INVOICE	INV DATE	PO CHECK RUN	NET
				INVOICE DTL DESC		
				CHECK	257837 TOTAL:	700.00
257838 06/15/2018 PRTD 682 Invoice: PAYROLL 6/9/18	OHIO'S FIRST CLASS C		PAYROLL 6/9/18	06/09/2018 EMPLOYEE DEDUCTIONS	06/15/18	2,512.00
				CHECK	257838 TOTAL:	2,512.00
257839 06/15/2018 PRTD 685 Invoice: PAYROLL 6/9/18	OLMSTED HISTORICAL S		PAYROLL 6/9/18	06/09/2018 EMPLOYEE DEDUCTIONS	06/15/18	2.00
				CHECK	257839 TOTAL:	2.00
257840 06/15/2018 PRTD 4704 Invoice: 20800847	OLMSTED ICE		20800847	05/03/2018 2 ICE FOR RESALE	20182356 06/15/18	145.40
				CHECK	257840 TOTAL:	145.40
257841 06/15/2018 PRTD 689 Invoice: 293347	ONTARIO STONE		293347	05/07/2018 2 AGGREGATE BID 6273	20171885 06/15/18	418.72
				CHECK	257841 TOTAL:	418.72
257842 06/15/2018 PRTD 2585 Invoice: PAYROLL 6/9/18	OPERS-EMPLOYER CONTR		PAYROLL 6/9/18	06/09/2018 EMPLOYEE PICKUP	06/15/18	193,106.81
Invoice: PAYROLL 6/9/18			PAYROLL 6/9/18	06/09/2018 EMPLOYEE RANGER PICK	06/15/18 CUP	33,590.60
Invoice: PAYROLL 6/9/18			PAYROLL 6/9/18	06/09/2018 EMPLOYER PICKUP	06/15/18	270,349.53
Invoice: PAYROLL 6/9/18			PAYROLL 6/9/18	06/09/2018 EMPLOYER RANGER PICK	06/15/18 CUP	46,768.45
Invoice: PAYROLL 6/9/18			PAYROLL 6/9/18	06/09/2018 EMPLOYEE PICKUP	06/15/18	273.10
Invoice: PAYROLL 6/9/18			PAYROLL 6/9/18	06/09/2018 EMPLOYER PICKUP	06/15/18	382.34
				CHECK	257842 TOTAL:	544,470.83
257843 06/15/2018 PRTD 2591 Invoice: 8115935	ORACLE AMERICA, INC		8115935	05/22/2018 2 CLOUD ACCOUNT-SPILLW	20171854 06/15/18 JAY	150.00



06/15/2018 10:04 ask

Cleveland Metroparks A/P CASH DISBURSEMENTS

P 30 apcshdsb

CASH ACCOUNT: 0000000 100000 Cash CHECK NO CHK DATE TYPE VENDOR NAME	VOUCHER	INVOICE	INV DATE	PO	CHECK RUN	NET
			INVOICE DTL DESC			
			CHEC	CK 257	843 TOTAL:	150.00
257844 06/15/2018 PRTD 2593 ORLANDO BAKING CO Invoice: 180601252050		180601252050	06/01/2018 CONCESSION SS 6307-		06/15/18	81.72
Invoice: 180607299032		180607299032	06/07/2018 CONCESSION SS 6307-		06/15/18	101.65
Invoice: 180607317041		180607317041	06/07/2018 CONCESSION SS 6307-		06/15/18	14.30
Invoice: 180607125029		180607125029	06/07/2018 CONCESSION SS 6307-		06/15/18	22.79
			CHEC	CK 257	844 TOTAL:	220.46
257845 06/15/2018 PRTD 2595 OSBORN ENGINEERING C Invoice: 28935		28935	05/29/2018 ZOO WELCOME PAVILIO		06/15/18	4,390.47
Invoice: 28933		28933	05/29/2018 ZOO WELCOME PAVILIO		06/15/18	28.75
			CHEC	2K 257	845 TOTAL:	4,419.22
257846 06/15/2018 PRTD 7164 PIONEER CREDIT RECOV Invoice: PAYROLL 6/9/18	7	PAYROLL 6/9/18	06/09/2018 EMPLOYEE DEDUCTIONS	S	06/15/18	68.40
			CHEC	CK 257	846 TOTAL:	68.40
257847 06/15/2018 PRTD 728 PORTS PETROLEUM CO I Invoice: 244383	Ī	244383	05/30/2018 GASOLINE/DIESEL COO		06/15/18	3,768.25
Invoice: 245544		245544	06/01/2018 GASOLINE/DIESEL COO		06/15/18	16,926.46
Invoice: 243680		243680	05/24/2018 GASOLINE COOP 6275	20172193	06/15/18	2,484.83
Invoice: 245895		245895	05/23/2018 DIESEL COOP 6275	20172193	06/15/18	1,441.81
Invoice: 244337		244337	05/25/2018 GASOLINE/DIESEL COO		06/15/18	1,770.11
Invoice: 244119		244119	05/24/2018 DIESEL COOP 6275	20172416	06/15/18	2,746.54
		246617	06/07/2018	20182275	06/15/18	2,825.65



 06/15/2018 10:04
 Cleveland Metroparks

 ask
 A/P CASH DISBURSEMENTS

 P 31

 apcshdsb

CASH ACCOUNT: 0000000 100000 Cash CHECK NO CHK DATE TYPE VENDOR NAME	VOUCHER	INVOICE	INV DATE	PO	CHECK RUN	NET
			INVOICE DTL DESC			
Invoice: 246617			GASOLINE/DIESEL CO	OP 6275		
Invoice: 246641		246641	06/07/2018 DIESEL COOP 6275	3 2018105	8 06/15/18	1,619.67
Invoice: 245440		245440	05/31/2018 GASOLINE/DIESEL CO		3 06/15/18	2,171.70
			СНІ	CK 25	7847 TOTAL:	35,755.02
257848 06/15/2018 PRTD 2701 PRODUCTION PLUS PROD Invoice: PERFORMER 7/27/18)	PERFORMER 7/27/	18 04/26/2018 EUCLID BEACH LIVE		2 06/15/18 LE ROSS	125.00
			СНІ	CK 25'	7848 TOTAL:	125.00
257849 06/15/2018 PRTD 2750 RAINBOW TREECARE SCI Invoice: INV0050555		INV0050555	05/24/2018 FUNGICIDE	3 2018245	9 06/15/18	10,628.71
			СНІ	CK 25'	7849 TOTAL:	10,628.71
257850 06/15/2018 PRTD 763 READY FIELD SOLUTION Invoice: 54021	Ī	54021	05/07/2018 MULCH BLOWING-ZOO	3 2018143	3 06/15/18	20,343.75
			СНІ	ICK 25'	7850 TOTAL:	20,343.75
257851 06/15/2018 PRTD 2774 REPUBLIC SERVICES -E Invoice: 0224-007706222		0224-007706222	05/15/2018 TRASH HAULING BID		9 06/15/18	7,495.77
			СНІ	CK 25	7851 TOTAL:	7,495.77
257852 06/15/2018 PRTD 2774 REPUBLIC SERVICES #2 Invoice: 0224-007706222		0224-007706222	05/15/2018 TRASH HAULING BID		5 06/15/18	42.00
Invoice: 0224-007706222		0224-007706222	05/15/2018 TRASH HAULING BID		3 06/15/18	602.86
Invoice: 0224-007706222		0224-007706222	05/15/2018 TRASH HAULING BID		4 06/15/18	16.00
Invoice: 0224-007706222		0224-007706222	05/15/2018 TRASH HAULING BID		5 06/15/18	46.00
Invoice: 0224-00706222		0224-00706222	05/15/2018 TRASH HAULING BID		3 06/15/18	80.00
Invoice: 0224-007706222		0224-007706222	05/15/2018 TRASH HAULING BID		3 06/15/18	361.03



 06/15/2018 10:04
 Cleveland Metroparks

 ask
 A/P CASH DISBURSEMENTS

 P 32

 apcshdsb

CASH ACCOUNT: 0000000 100000 Cash CHECK NO CHK DATE TYPE VENDOR NAME	VOUCHER	INVOICE	INV DATE	PO	CHECK RUN	NET
			INVOICE DTL DESC			
Invoice: 0224-007706222		0224-007706222	05/15/2018 TRASH HAULING BID		06/15/18	728.97
Invoice: 0224-007706222		0224-007706222	05/15/2018 TRASH HAULING BID		06/15/18	615.94
Invoice: 0224-007706222		0224-007706222	05/15/2018 TRASH HAULING	20172204	06/15/18	4.00
Invoice: 0224-007706222		0224-007706222	05/15/2018 TRASH HAULING BID		06/15/18	536.46
Invoice: 0224-007706222		0224-007706222	05/15/2018 TRASH HAULING BID		06/15/18	182.00
Invoice: 0224-007706222		0224-007706222	05/15/2018 TRASH HAULING BID		06/15/18	32.00
Invoice: 0224-007706222		0224-007706222	05/15/2018 TRASH HAULING BID		06/15/18	28.00
Invoice: 0224-007706222		0224-007706222	05/15/2018 TRASH HAULING BID		06/15/18	112.00
Invoice: 0224-007706222		0224-007706222	05/15/2018 TRASH HAULING BID		06/15/18	3,097.52
Invoice: 0224-007706222		0224-007706222	05/15/2018 TRASH HAULING BID		06/15/18	16.00
Invoice: 0224-007706222		0224-007706222	05/15/2018 TRASH HAULING BID		06/15/18	12.00
Invoice: 0224-007706222		0224-007706222	05/15/2018 TRASH HAULING BID		06/15/18	18.00
Invoice: 0224-007706222		0224-007706222	05/15/2018 TRASH HAULING BID		06/15/18	12.00
Invoice: 0224-007706222		0224-007706222	05/15/2018 TRASH HAULING BID		06/15/18	30.00
Invoice: 0224-007706222		0224-007706222	05/15/2018 TRASH HAULING BID		06/15/18	30.00
			CHE		352 TOTAL:	6,602.78
257853 06/15/2018 PRTD 6860 RIDDELL/ALL AMERICAN Invoice: 60346751	1	60346751	05/10/2018 UNIFORMS BID 6309	20182262	06/15/18	576.10



06/15/2018 10:04 | Cleveland Me ask | A/P CASH DIS

Cleveland Metroparks A/P CASH DISBURSEMENTS

P 33 apcshdsb

CASH ACCOUNT: 0000000 100000 Cash HECK NO CHK DATE TYPE VENDOR NAME	VOUCHER	INVOICE	INV DATE	PO	CHECK RUN	NET
			INVOICE DTL DESC			
Invoice: 60348151		60348151	05/22/2018 UNIFORMS BID 6309	20182262	06/15/18	82.70
			CHEC	CK 257	853 TOTAL:	658.80
257854 06/15/2018 PRTD 7515 ROCK ROLL AND REMEMB Invoice: PERFORMER 7/27/18	3	PERFORMER 7/27	7/18 04/26/2018 EUCLID BEACH LIVE	20182243	06/15/18	575.00
			CHEC	CK 257	854 TOTAL:	575.00
257855 06/15/2018 PRTD 2840 AT&T Invoice: SOH-ASE-CMP		SOH-ASE-CMP	06/01/2018 FIBER OPTIC NETWORK		06/15/18	2,630.52
Invoice: SOH-ASE-CMP		SOH-ASE-CMP	06/01/2018 FIBER OPTIC NETWORK	ξ	06/15/18	3,291.48
			CHEC	CK 257	855 TOTAL:	5,922.00
257856 06/15/2018 PRTD 832 JEFFERSON MATERIALS Invoice: 450866		450866	06/06/2018 MASON SAND-BID #627		06/15/18	741.36
			CHEC	CK 257	356 TOTAL:	741.36
257857 06/15/2018 PRTD 834 SHERWIN WILLIAMS Invoice: 0440-0		0440-0	06/05/2018 TRAFFIC PAINT	20182023	06/15/18	168.00
Invoice: 8911-1		8911-1	06/04/2018 TRAFFIC PAINT	20182023	06/15/18	672.00
			CHEC	CK 257	357 TOTAL:	840.00
257858 06/15/2018 PRTD 5988 SIMEX IWERKS ENTERTA Invoice: 5/11-5/31/18	7	5/11-5/31/18	06/07/2018 4D THEATER		06/15/18	25,510.10
			CHEC	2K 257	858 TOTAL:	25,510.10
257859 06/15/2018 PRTD 2882 SMITH & NEJEDLIK, IN Invoice: 18-053	1	18-053	05/24/2018 APPRAISAL SERVICES	20182370	06/15/18	2,150.00
			CHEC	CK 257	859 TOTAL:	2,150.00
257860 06/15/2018 PRTD 2909 SOUTHWEST SYNTHETIC Invoice: 00006404		00006404	06/04/2018 TRAINING MAT	20181746	06/15/18	2,586.80



06/15/2018 10:04 | Cleveland Metroparks | P 34 | A/P CASH DISBURSEMENTS | apcshdsb

CASH ACCOUNT: 0000000 10 CHECK NO CHK DATE TYPE V	0000 Cash ENDOR NAME	VOUCHER	INVOICE	INV DATE	PO CHECK RU	N NET
				INVOICE DTL DESC		
				CHECI	X 257860 TOTAL:	2,586.80
257861 06/15/2018 PRTD Invoice: INV-02057	877 STANDARD LAW ENFORCE	:	INV-02057	05/11/2018 UNIFORMS BID 6309	20181927 06/15/18	45.52
				CHEC	X 257861 TOTAL:	45.52
257862 06/15/2018 PRTD Invoice: 467452	2949 AQUA DOC LAKE & POND)	467452	06/11/2018 E.55TH MARINA MGMT	20181948 06/15/18 PROGRAM-MAY 2018	3,200.00
				CHECI	X 257862 TOTAL:	3,200.00
257863 06/15/2018 PRTD Invoice: 13-NOV-24	2952 STATE WINDOW SHADE &	1	13-NOV-24	05/18/2018 WINDOW TREATMENTS	20181559 06/15/18	685.00
				CHECI	X 257863 TOTAL:	685.00
257864 06/15/2018 PRTD Invoice: 6/16/18	2967 CHRIS STOVICEK		6/16/18	06/12/2018 E.55TH MARINA PERFO	20182610 06/15/18 RMER	550.00
				CHECI	X 257864 TOTAL:	550.00
257865 06/15/2018 PRTD Invoice: 18-102C	895 SURETY TITLE AGENCY,		18-102C	06/13/2018 LAND ACQUISITION-MA	20182666 06/15/18 YER PROPERTY	86,772.44
				CHECI	X 257865 TOTAL:	86,772.44
257866 06/15/2018 PRTD Invoice: 247525	900 SYLVESTER TRUCK & TI		247525	06/01/2018 : TIRES BID 6317	20181454 06/15/18	638.00
Invoice: 247535			247535	06/04/2018 : TIRES BID 6317	20181454 06/15/18	544.00
				CHECI	X 257866 TOTAL:	1,182.00
257867 06/15/2018 PRTD Invoice: INV971029	773 RESIDEX LLC		INV971029	05/23/2018 : HERBICIDE BID 6315	20182426 06/15/18	65.00
Invoice: INV978420			INV978420	06/08/2018 HERBICIDE BID 6315	20182586 06/15/18	570.00
Invoice: INV979327			INV979327	06/11/2018 HERBICIDE BID 6315	20182498 06/15/18	190.00
			INV979891	06/12/2018	20182604 06/15/18	65.00



NO CHK DATE TYPE VENDOR N	IAME	VOUCHER	INVOICE	INV DATE	PO	CHECK RUN	NET
				INVOICE DTL DESC			
Invoice: INV979891				HERBICIDE BID 6315			
				CHE	CK	257867 TOTAL:	890.00
57868 06/15/2018 PRTD 3428 T Invoice: TA53379	TERRACON CONSULTANTS		TA53379	05/17/2018 ASIAN HIGHLANDS	2017	3017 06/15/18	1,161.50
Invoice: TA55408			TA55408	05/21/2018 GORILLA YARD REHAB		1572 06/15/18	747.00
				CHE	CK	257868 TOTAL:	1,908.50
7869 06/15/2018 PRTD 921 T Invoice: PAYROLL 6/9/18	THE FIRST TEE OF CLE		PAYROLL 6/9/18	06/09/2018 EMPLOYEE DEDUCTION		06/15/18	60.40
				CHE	CK	257869 TOTAL:	60.40
7870 06/15/2018 PRTD 3266 G Invoice: 070-11147868	GOODYEAR TIRE & RUBB		070-11147868	06/08/2018 TIRE BID 6317	2018	1509 06/15/18	320.88
				CHE	CK	257870 TOTAL:	320.88
7871 06/15/2018 PRTD 936 T Invoice: 0193553-IN	CHREE-Z-INC		0193553-IN	05/31/2018 MULCH BID 6274	2017	3134 06/15/18	830.28
Invoice: 0194803-IN			0194803-IN	06/07/2018 MULCH BID 6274	2018	2483 06/15/18	754.80
Invoice: 0194802-IN			0194802-IN	06/07/2018 MULCH BID 6274	2018	2598 06/15/18	471.75
				CHE	CK	257871 TOTAL:	2,056.83
7872 06/15/2018 PRTD 3061 T Invoice: 01042-321486501-50			01042-321486501	-5001 06/02/2018 INTERNET-EUCLID	2018	1143 06/15/18	144.95
				CHE	CK	257872 TOTAL:	144.95
57873 06/15/2018 PRTD 3061 T Invoice: 01042-321928401-40			01042-321928401	-4001 06/04/2018 CABLE/INTERNET-ACA		1143 06/15/18	192.46
				CHE	CK	257873 TOTAL:	192.46



CASH ACCOUNT: 0000000 100000 CHECK NO CHK DATE TYPE VENDOR	Cash NAME VOUCH	IER INVOICE	INV DATE	PO CHECK RUN	NET
			INVOICE DTL DESC		
257874 06/15/2018 PRTD 948 Invoice: 6/1-6/7/18	TOWER OPTICAL CO., I	6/1-6/7/18	06/09/2018 TELESCOPE RENTAL	06/15/18	65.78
			CHEC	K 257874 TOTAL:	65.78
257875 06/15/2018 PRTD 3101 Invoice: PAYROLL 6/9/18	TRUSTMARK VOLUNTARY	PAYROLL 6/9/18	06/09/2018 EMPLOYEE DEDUCTIONS	06/15/18	1,081.60
			CHEC	K 257875 TOTAL:	1,081.60
257876 06/15/2018 PRTD 3101 Invoice: PAYROLL 6/9/18	TRUSTMARK VOLUNTARY	PAYROLL 6/9/18	06/09/2018 EMPLOYEE DEDUCTIONS	06/15/18	1,757.29
			CHEC	K 257876 TOTAL:	1,757.29
257877 06/15/2018 PRTD 3130 Invoice: PAYROLL 6/9/18	UNITED NEGRO COLLEGE	PAYROLL 6/9/18	06/09/2018 EMPLOYEE DEDUCTIONS	06/15/18	43.69
			CHEC	K 257877 TOTAL:	43.69
257878 06/15/2018 PRTD 5665 Invoice: 152088470-009	UNITED RENTALS (NORT	152088470-009	05/23/2018 TOILET RENTAL BID 6	20173347 06/15/18 076-WILDWOOD	110.00
Invoice: 156741197-002		156741197-002	05/29/2018 TOILET RENTAL BID 6	20173368 06/15/18 076-TYLER	110.00
Invoice: 156741159-002		156741159-002	05/29/2018 TOILET RENTAL BID 6	20173368 06/15/18 076-FROSTVILLE	110.00
Invoice: 156741134-002		156741134-002	05/29/2018 TOILET RENTAL BID 6	20173368 06/15/18 076-LEWIS RD	70.00
Invoice: 156789645-002		156789645-002	05/30/2018 TOILET RENTAL BID 6	20173270 06/15/18 076-ALEXANDER RD	110.00
Invoice: 156789679-002		156789679-002	05/30/2018 TOILET RENTAL BID 6	20173270 06/15/18 076-VIADUCT	110.00
Invoice: 152088363-009		152088363-009	06/02/2018 TOILET RENTAL BID 6	20173270 06/15/18 076-BROADWAY	110.00
Invoice: 152088312-009		152088312-009	06/02/2018 TOILET RENTAL BID 6	20173309 06/15/18 076-SLEDDING HILL	110.00
Invoice: 152088253-009		152088253-009	06/02/2018 TOILET RENTAL BID 6	20173309 06/15/18 076-CHIPPEWA	110.00



06/15/2018 10:04 ask

Cleveland Metroparks A/P CASH DISBURSEMENTS

P 37 apcshdsb

EH ACCOUNT: 0000000 100000 Cash NO CHK DATE TYPE VENDOR NAME	VOUCHER INVOICE	INV DATE PO CHECK RUN	NET
		INVOICE DTL DESC	
Invoice: 152088240-009	152088240-009	06/02/2018 20173366 06/15/18 TOILET RENTAL BID 6076-STUHR WOODS	110.00
Invoice: 152088547-009	152088547-009	06/02/2018 20173366 06/15/18 TOILET RENTAL BID 6076-PLATEAU	110.00
Invoice: 155908561-003	155908561-003	05/30/2018 20181024 06/15/18 TOILET RENTAL BID 6076-OLD BIRCH	110.00
Invoice: 155908601-003	155908601-003	05/30/2018 20181024 06/15/18 TOILET RENTAL BID 6076-TROLLEY TURN	110.00
Invoice: 155908633-003	155908633-003	05/30/2018 20181024 06/15/18 TOILET RENTAL BID 6076-WINDY RIDGE	110.00
Invoice: 152089469-009	152089469-009	06/02/2018 20181024 06/15/18 TOILET RENTAL BID 6076-OLD BIRCH	110.00
Invoice: 152088348-010	152088348-010	06/02/2018 20173367 06/15/18 TOILET RENTAL BID 6076-PAW PAW	70.00
Invoice: 152088451-009	152088451-009	06/02/2018 20173367 06/15/18 TOILET RENTAL BID 6076-ALBION	110.00
Invoice: 156830364-002	156830364-002	05/31/2018 20173367 06/15/18 TOILET RENTAL BID 6076-ROYALVIEW	110.00
Invoice: 156789762-002	156789762-002	05/30/2018 20173348 06/15/18 TOILET RENTAL BID 6076-HORSE LOT	110.00
Invoice: 152088342-010	152088342-010	06/02/2018 20173348 06/15/18 TOILET RENTAL BID 6076-WILSON MILLS	70.00
Invoice: 152088408-010	152088408-010	06/02/2018 20173348 06/15/18 TOILET RENTAL BID 6076-WHISPERING WOODS	70.00
Invoice: 152088587-010	152088587-010	06/02/2018 20173308 06/15/18 TOILET RENTAL BID 6076-POLO FIELD	70.00
Invoice: 156789235-002	156789235-002	05/30/2018 20173308 06/15/18 TOILET RENTAL BID 6076-SULPHUR SPRINGS	110.00
Invoice: 156789506-002	156789506-002	05/30/2018 20173308 06/15/18 TOILET RENTAL BID 6076-ARBORETUM	70.00
Invoice: 152088634-010	152088634-010	06/02/2018 20173308 06/15/18 TOILET RENTAL BID 6076-JACKSON FIELD	70.00
10100 10100001 010		CHECK 257878 TOTAL:	2,470.00



06/15/2018 10:04 ask

Cleveland Metroparks A/P CASH DISBURSEMENTS

P 38 apcshdsb

ASH ACCOUNT: 0000000 100000 Cash CK NO CHK DATE TYPE VENDOR NAME V	OUCHER	INVOICE	INV DATE	PO	CHECK RUN	NET
			INVOICE DTL DESC			
257879 06/15/2018 PRTD 5665 UNITED RENTALS (NORT Invoice: 156741228-002		156741228-002	05/29/2018 TOILET RENTAL BID			180.00
Invoice: 157797544-001		157797544-001	06/02/2018 TOILET RENTAL BID			279.00
Invoice: 156830330-002		156830330-002	05/31/2018 TOILET RENTAL BID			180.00
Invoice: 152088606-009		152088606-009	06/02/2018 TOILET RENTAL BID			110.00
Invoice: 152088613-009		152088613-009	06/02/2018 TOILET RENTAL BID			110.00
Invoice: 152088326-009		152088326-009	06/02/2018 TOILET RENTAL BID			110.00
Invoice: 156830296-002		156830296-002	05/31/2018 TOILET RENTAL BID			110.00
Invoice: 156634674-002		156634674-002	05/30/2018 TOILET RENTAL BID			180.00
Invoice: 152088528-010		152088528-010	06/02/2018 TOILET RENTAL BID			180.00
Invoice: 152088605-009		152088605-009	06/02/2018 TOILET RENTAL BID			110.00
Invoice: 152088622-009		152088622-009	06/02/2018 TOILET RENTAL BID			110.00
Invoice: 155947337-003		155947337-003	05/31/2018 TOILET RENTAL BID			180.00
Invoice: 152088550-009		152088550-009	06/02/2018 TOILET RENTAL BID			110.00
Invoice: 152088495-009		152088495-009	06/02/2018 TOILET RENTAL BID			110.00
Invoice: 157337034-001		157337034-001	05/18/2018 TOILET RENTAL BID	20182642	06/15/18	259.00
			CHE		879 TOTAL:	2,318.00
57880 06/15/2018 PRTD 971 UNITED WAY OF GREATE Invoice: PAYROLL 6/9/18		PAYROLL 6/9/18	06/09/2018 EMPLOYEE DEDUCTION		06/15/18	299.59



 06/15/2018 10:04
 Cleveland Metroparks
 P 39

 ask
 A/P CASH DISBURSEMENTS
 apcshdsb

CASH ACCOUNT: 0000000 10 CHECK NO CHK DATE TYPE V		Cash NAME	VOUCHER	INVOICE	INV D	ATE	PO	CHECK RUN	NET
					INVOICE DTL DE	sc			
						CHEC	CK 25	7880 TOTAL:	299.59
257881 06/15/2018 PRTD Invoice: 104309454	977	UTZ QUALITY FOODS, I		104309454	06/08/ CONCESSION SS			0 06/15/18	41.44
Invoice: 103809842				103809842	06/05/ CONCESSION SS			8 06/15/18	175.72
Invoice: 102911939				102911939	06/07/ CONCESSION SS			3 06/15/18	112.20
Invoice: 103809831				103809831	06/05/ CONCESSION SS			3 06/15/18	85.74
						CHEC	CK 25	7881 TOTAL:	415.10
257882 06/15/2018 PRTD Invoice: 386113048-0		VERIZON WIRELESS		386113048-00006	05/23/ TELEPHONE 4/24			1 06/15/18	749.60
						CHEC	CK 25	7882 TOTAL:	749.60
257883 06/15/2018 PRTD Invoice: 208192	3591	WALKER SUPPLY		208192	06/06/ HERBICIDE BID		2018236	3 06/15/18	1,265.72
						CHEC	CK 25	7883 TOTAL:	1,265.72
257884 06/15/2018 PRTD Invoice: INV0115162	1025	WILLOWAY NURSERIES I		INV0115162	05/14/ PLANT MATERIAL		2018157	1 06/15/18	2,985.15
						CHEC	CK 25	7884 TOTAL:	2,985.15
257885 06/15/2018 PRTD Invoice: 12935	1025	PREMIER PLANT SOLUTI		12935	04/26/ PLANT MATERIAL		2018198	5 06/15/18	1,769.25
						CHEC	CK 25	7885 TOTAL:	1,769.25
257886 06/15/2018 PRTD Invoice: 4525306610	3263	WILSON SPORTING GOOD)	4525306610	06/01/ MDSE FOR RESAL		2018234	9 06/15/18	81.43
						CHEC	CK 25	7886 TOTAL:	81.43
257887 06/15/2018 PRTD Invoice: 19855	3294	YELLOW DOG SOFTWARE		19855	06/01/ INVENTORY SYST			5 06/15/18	133.95



06/15/2018 10:04 ask

Cleveland Metroparks A/P CASH DISBURSEMENTS

P 40 apcshdsb

CASH ACCOUNT: 0000000 100000 Cash CHECK NO CHK DATE TYPE VENDOR NAME	VOUCHER INVOICE		INV DATE	PO	CHECK RUN	NET
		INVOI	CE DTL DESC			
			CHEC	CK 2	57887 TOTAL:	133.95
257888 06/15/2018 PRTD 3304 ZASHIN & RICH, CO., Invoice: 103392	103392	LEGAL	04/30/2018 FEES-WILLIAMS		79 06/15/18	151.10
Invoice: 103391	103391	LEGAL	04/30/2018 FEES-JACKSON	201813	79 06/15/18	258.00
			CHEC	CK 2	57888 TOTAL:	409.10
	NUMBER OF CHECKS	170	*** CASI	H ACCOU	NT TOTAL ***	1,771,720.24
			COUNT	AMO	OUNT	
	TOTAL PRINTED CHEC	CKS	170 1,	,771,72	0.24	
			,	*** GRAI	ND TOTAL ***	1,771,720.24



 06/22/2018 12:55
 Cleveland Metroparks

 ask
 A/P CASH DISBURSEMENTS

 P 1

 apcshdsb

CASH ACCOUNT: 0000000 100000 Cash CHECK NO CHK DATE TYPE VENDOR NAME V	VOUCHER	INVOICE	INV DATE	PO	CHECK RUN	NET
			INVOICE DTL DESC			
257890 06/22/2018 PRTD 1059 A N J BAIT AND TACKL Invoice: 01516		01516	05/29/2018 E.55TH MARINA BAIT			101.00
Invoice: 01525		01525	06/09/2018 E.55TH MARINA BAIT			119.00
Invoice: 00672		00672	06/13/2018 EDGEWATER PIER BAIT			140.00
			CHEC	ĽK 2578	90 TOTAL:	360.00
257891 06/22/2018 PRTD 7135 ABARTA COCA COLA BEV Invoice: 12956201321		12956201321	05/24/2018 E.55TH RESTAURANT R		06/22/18	1,075.68
Invoice: 12956201321*		12956201321*	05/24/2018 E.55TH MARINA RFP#5		06/22/18	140.46
Invoice: 12950201239		12950201239	06/07/2018 EDGEWATER BEACH HOU			722.04
Invoice: 12955200367		12955200367	05/31/2018 EMERALD NECKLACE MA			160.20
Invoice: 12959201124		12959201124	06/07/2018 EDGEWATER BEACH HOU			893.76
Invoice: 12983201013		12983201013	06/07/2018 EMERALD NECKLACE MA			163.59
Invoice: 12984200819		12984200819	06/06/2018 E. 55TH RESTAURANT		06/22/18	454.36
Invoice: 12999200893		12999200893	05/25/2018 NATURE SHOPS-RRNC R	20182354 RFP#5516	06/22/18	258.40
Invoice: 12984200818		12984200818	06/06/2018 E.55TH MARINA RFP#5		06/22/18	311.10
Invoice: 12986200579		12986200579	06/14/2018 WGLC CLUHOUSE RFP#5		06/22/18	376.89
Invoice: 12950201303		12950201303	06/14/2018 EDGEWATER PIER CONC			212.80
Invoice: 12999201022		12999201022	06/14/2018 LITTLE MET CLUBHOUS			523.25
Invoice: 13000200935		13000200935	06/13/2018 SLEEPY CONCESSION R		06/22/18	453.04
		12999201023	06/14/2018	20181568	06/22/18	675.80



 06/22/2018 12:55
 Cleveland Metroparks

 ask
 A/P CASH DISBURSEMENTS

 P 2

 apcshdsb

CASH ACCOUNT: 0000000 100 CHECK NO CHK DATE TYPE VI	0000 Cash ENDOR NAME	VOUCHER	INVOICE	INV DATE	PO	CHECK RUN	NET
				INVOICE DTL DESC			
Invoice: 12999201023				BIG MET CONCESSION	RFP#5516		
Invoice: 12990200962			12990200962	06/15/2018 NATURE SHOPS-RRNC R		06/22/18	332.19
				CHEC	K 2578	391 TOTAL:	6,753.56
257892 06/22/2018 PRTD Invoice: P 131101	17 ABC FIRE INC		P 131101	06/07/2018 FIRE EXTINGUISHER I			492.60
Invoice: P 131261			P 131261	06/14/2018 FIRE EXTINGUISHER I			148.45
				CHEC	K 2578	392 TOTAL:	641.05
257893 06/22/2018 PRTD Invoice: N000789	1086 ACE USA		N000789	06/12/2018 MDSE. FOR RESALE	20182398	06/22/18	543.26
				CHEC	K 2578	393 TOTAL:	543.26
257894 06/22/2018 PRTD Invoice: 905860222	1091 ACUSHNET COMPANY		905860222	05/08/2018 GOLF MDSE FOR RESAL		06/22/18	2,881.58
Invoice: 905944143			905944143	05/21/2018 CUSTOM GOLF BALLS	20182486	06/22/18	1,029.20
				CHEC	K 2578	394 TOTAL:	3,910.78
257895 06/22/2018 PRTD Invoice: 906070125	1092 ACUSHNET COMPANY		906070125	06/15/2018 GOLF MDSE FOR RESAL		06/22/18	446.61
Invoice: 905934908			905934908	05/18/2018 GOLF MDSE FOR RESAL		06/22/18	1,798.80
				CHEC	K 2578	395 TOTAL:	2,245.41
257896 06/22/2018 PRTD Invoice: 515733655	1098 ADP, LLC		515733655	06/08/2018 ENTERPRISE ETIME PR			4,852.72
Invoice: 515734450			515734450	06/08/2018 RECRUITING MGMT THR			750.00
				CHEC	K 2578	396 TOTAL:	5,602.72



CASH ACCOUNT: 0000000 100000 Cash CHECK NO CHK DATE TYPE VENDOR NAME	VOUCHER	INVOICE	INV DATE	PO	CHECK RUN	NET
			INVOICE DTL DESC			
257897 06/22/2018 PRTD 1102 ADVANCE OHIO Invoice: 0008673608		0008673608	06/15/2018 BID LEGAL NOTICES	20181363	06/22/18	382.72
			CHEC	CK 2578	397 TOTAL:	382.72
257898 06/22/2018 PRTD 32 ADVANCED FRYER SOLUTION	Г	161037167	06/12/2018 E.55TH FRYER MGMT S		06/22/18	200.00
Invoice: 161037168		161037168	06/12/2018 EBH FRYER MGMT SERV		06/22/18	72.00
Invoice: 161030682		161030682	06/15/2018 MERWIN'S FRYER MGMT		06/22/18	113.20
Invoice: 161032611		161032611	06/15/2018 E.55TH FRYER MGMT S		06/22/18	72.00
Invoice: 161032612		161032612	06/15/2018 EBH FRYER MGMT SERV		06/22/18	72.00
Invoice: 161032613		161032613	06/15/2018 ENM FRYER MGMT SERV		06/22/18	158.40
Invoice: 161032621		161032621	06/19/2018 E.55TH FRYER MGMT S		06/22/18	72.00
Invoice: 161035484		161035484	06/19/2018 MERWIN'S FRYER MGMT		06/22/18	222.00
Invoice: 161037197		161037197	06/19/2018 E.55TH RESTAURANT F			96.00
Invoice: 161037198		161037198	06/19/2018 EBH FRYER MGMT SERV		06/22/18	328.00
			CHEC	CK 2578	398 TOTAL:	1,405.60
257899 06/22/2018 PRTD 39 ALBERT GUARNIERI & 0 Invoice: 1512170/1513159	C	1512170/1513159	05/11/2018 HINCKLEY SPILLWAY C			306.14
			CHEC	CK 2578	399 TOTAL:	306.14
257900 06/22/2018 PRTD 3371 AMAZON CAPITAL SERVI Invoice: 1H1T-R3HH-9N1X	I	1H1T-R3HH-9N1X	06/07/2018 RAINFOREST ORANGUTA			1,899.00
			CHEC	CK 2579	OOO TOTAL:	1,899.00



CASH ACCOUNT: 0000000 10		Cash NAME	VOUCHER	INVOICE	INV DATE	PO	CHECK RUN	NET
					INVOICE DTL DESC			
257901 06/22/2018 PRTD Invoice: 22106934	1165	AMERICAN RED CROSS		22106934	05/31/2018 LIFEGUARDING/WATER		08 06/22/18 CILLS REVIEW	1,184.40
					CHEC	CK 25	7901 TOTAL:	1,184.40
257902 06/22/2018 PRTD Invoice: 7/7/18	7827	ALEXIS ANTES		7/7/18	06/13/2018 MERWIN'S WHARF PERE		56 06/22/18	250.00
					CHEC	CK 25	7902 TOTAL:	250.00
257903 06/22/2018 PRTD Invoice: 630625300-0		ARAMARK SERVICES INC		630625300-00179	2 04/09/2018 ZOO ED CAREER DAY E	2017102 EVENT 4/	24 06/22/18 /8/18	205.00
Invoice: 630625300-0	001852			630625300-00185	2 05/09/2018 ZOO ED CAREER DAY E	2017102 EVENT 5/	24 06/22/18 /9/18	180.00
					CHEC	CK 25	57903 TOTAL:	385.00
257904 06/22/2018 PRTD Invoice: 995966631	1199	ARAMARK UNIFORM SERV		995966631	06/07/2018 BNC MAT SERVICE	2017247	78 06/22/18	4.00
Invoice: 995968400				995968400	06/13/2018 MERWIN'S MAT SERVIO		04 06/22/18	8.08
Invoice: 995968429				995968429	06/13/2018 SHAWNEE MAT SERVICE		13 06/22/18	7.10
Invoice: 995968482				995968482	06/13/2018 MSR FLEET TOWEL SEF		53 06/22/18	30.00
Invoice: 995968484				995968484	06/13/2018 MSR OPS BLDG MAT SE		12 06/22/18	56.70
Invoice: 995968929				995968929	06/14/2018 WGLC MAT SERVICE	2017284	13 06/22/18	33.35
Invoice: 995968930				995968930	06/14/2018 OHIO/ERIE CANAL MAT		36 06/22/18 CE	10.95
					CHEC	CK 25	57904 TOTAL:	150.18
257905 06/22/2018 PRTD Invoice: 2237	6862	ARCHITECTURAL SIDING		2237	06/06/2018 ZOO WILDERNESS ROOF		29 06/22/18	4,492.21
					CHEC	CK 25	7905 TOTAL:	4,492.21



CASH ACCOUNT: 0000000 100000 Cash CHECK NO CHK DATE TYPE VENDOR NAME	VOUCHER INVOICE	INV DATE	PO	CHECK RUN	NET
		INVOICE DTL DESC			
257906 06/22/2018 PRTD 79 ARMS TRUCKING Invoice: PSINV216261	COMPAN PSINV21626	1 05/26/2018 TRAIL #47 STONE MAT		06/22/18	1,904.14
Invoice: PSINV216657	PSINV21665	7 05/31/2018 TRAIL STONE MATERIA		06/22/18	1,485.75
Invoice: PSINV216800	PSINV21680	0 06/02/2018 TRAIL STONE MATERIA		06/22/18	445.18
Invoice: PSINV217015	PSINV21701	5 06/06/2018 TOPDRESSING BID 62		06/22/18	1,157.15
		CHEC	CK 2579	006 TOTAL:	4,992.22
257907 06/22/2018 PRTD 82 RESCUE ROOTER Invoice: 970354 A	970354 A	05/11/2018 BACKFLOW TESTING B			686.00
		CHEC	CK 2579	007 TOTAL:	686.00
257908 06/22/2018 PRTD 1225 AT & T Invoice: 216 351-0808 341 1	216 351-08	08 341 1 06/10/2018 TELEPHONE 5/11-6/10		06/22/18	287.20
Invoice: 216 351-3021 656 7	216 351-30	21 656 7 06/10/2018 TELEPHONE 5/11-6/10		06/22/18	84.41
Invoice: 216 351-9787 787 1	216 351-97	87 787 1 06/10/2018 TELEPHONE 5/11-6/10		06/22/18	41.25
Invoice: 216 382-5660 409 7	216 382-56	60 409 7 06/10/2018 TELEPHONE 5/11-6/10		06/22/18	183.73
Invoice: 216 631-4939 119 0	216 631-49	39 119 0 06/10/2018 TELEPHONE 5/11-6/10		06/22/18	47.30
Invoice: 216 651-5591 395 0	216 651-55	91 395 0 06/07/2018 TELEPHONE 5/8-6/7/3		06/22/18	40.86
Invoice: 216 739-4131 067 8	216 739-41	31 067 8 06/10/2018 TELEPHONE 5/11-6/10		06/22/18	181.25
Invoice: 216 741-9578 578 9	216 741-95	78 578 9 06/07/2018 TELEPHONE 5/8-6/7/2		06/22/18	84.01
Invoice: 440 239-1875 041 6	440 239-18	75 041 6 06/07/2018 TELEPHONE 5/8-6/7/2		06/22/18	40.99
Invoice: 440 247-7075 175 0	440 247-70	75 175 0 06/07/2018 TELEPHONE 5/8-6/7/2		06/22/18	322.65



 06/22/2018 12:55
 Cleveland Metroparks
 P 6

 ask
 A/P CASH DISBURSEMENTS
 apcshdsb

CASH ACCOUNT: 0000000 100000 CHECK NO CHK DATE TYPE VENDO		HER INVOICE	INV DATE	PO	CHECK RUN	NET
			INVOICE DTL DESC			
Invoice: 440 808-5855 25	1 8	440 808-5855	251 8 06/07/2018 TELEPHONE 5/5-6/7/1		06/22/18	134.60
Invoice: 440 871-5353 44	9 3	440 871-5353	449 3 06/07/2018 TELEPHONE 5/5-6/7/1		06/22/18	87.15
Invoice: 440 942-2500 40	8 7	440 942-2500	408 7 06/07/2018 TELEPHONE 5/5-6/7/1		06/22/18	268.28
Invoice: 216 664-5696 68	4 4	216 664-5696	684 4 06/13/2018 TELEPHONE 6/13-7/12		06/22/18	257.44
Invoice: 216 736-3030 38	8 8	216 736-3030	388 8 06/16/2018 TELEPHONE 6/16-7/15		06/22/18	83.90
Invoice: 440 356-9498 10	9 3	440 356-9498	109 3 06/13/2018 TELEPHONE 6/13-7/12	20172366 0 /18	06/22/18	40.86
Invoice: 440 572-9990 71	3 7	440 572-9990	713 7 06/13/2018 TELEPHONE 6/13-7/12	20172366 0 /18	06/22/18	193.33
Invoice: 440 943-5414 11	4 7	440 943-5414	114 7 06/16/2018 TELEPHONE 6/16-7/15		06/22/18	269.65
			CHEC	K 25790	8 TOTAL:	2,648.86
257909 06/22/2018 PRTD 122 Invoice: 171-794-5693 65		171-794-5693	653 06/11/2018 LONG DISTANCE 6/11/		06/22/18	91.66
			CHEC	K 25790	9 TOTAL:	91.66
257910 06/22/2018 PRTD 122 Invoice: SB076905	8 AT&T	SB076905	06/12/2018 SLEEPY TELE MTCE SE			101.42
			CHEC	K 25791	.0 TOTAL:	101.42
257911 06/22/2018 PRTD 124 Invoice: 1994	O AUSTRALIAN OUTBACK P	1994	06/04/2018 EUCALYPTUS BROWSE S		06/22/18	802.00
			CHEC	K 25791	1 TOTAL:	802.00
257912 06/22/2018 PRTD 9 Invoice: 187846	4 AZTEC STEEL	187846	06/15/2018 ARCHERY DECK STRUCT			6,288.45
			CHEC	K 25791	2 TOTAL:	6,288.45



 06/22/2018 12:55
 Cleveland Metroparks
 P 7

 ask
 A/P CASH DISBURSEMENTS
 apcshdsb

CASH ACCOUNT: 0000000 10 CHECK NO CHK DATE TYPE V		Cash NAME	VOUCHER	INVOICE	INV DATE	PO	CHECK RUN	NET
					INVOICE DTL DESC			
257913 06/22/2018 PRTD Invoice: 10-169696	112	BASIC		10-169696	06/15/2018 FMLA ADMN FEE/JUNE		06/22/18	1,630.20
					CHEC	K 2579	913 TOTAL:	1,630.20
257914 06/22/2018 PRTD Invoice: 1816	7517	BIG BOY ARCHERY TARG		1816	04/30/2018 CUSTOM ARCHERY TARG		06/22/18	1,600.00
					CHEC	K 2579	914 TOTAL:	1,600.00
257915 06/22/2018 PRTD Invoice: 4060	1356	CHRISTOPHER'S CLOTHI		4060	06/06/2018 UNIFORM BID 6309	20182587	06/22/18	209.25
Invoice: 4061				4061	06/08/2018 UNIFORM BID 6309	20182700	06/22/18	108.00
Invoice: 4066				4066	06/12/2018 VOLUNTEER AWARDS NO		06/22/18	170.00
Invoice: 3982				3982	05/25/2018 UNIFORM BID 6309	20182334	06/22/18	43.00
					CHEC	K 2579	915 TOTAL:	530.25
257916 06/22/2018 PRTD Invoice: 1002737611	1365	BRIDGESTONE GOLF, IN		1002737611	05/29/2018 GOLF MDSE FOR RESAL		06/22/18	2,188.03
Invoice: 1002742494				1002742494	06/12/2018 GOLF MDSE OVERSHIPM			-577.80
					CHEC	K 2579	916 TOTAL:	1,610.23
257917 06/22/2018 PRTD Invoice: 2505805	145	BUCKEYE DRAFT BEER S		2505805	06/06/2018 ENM RESTAURANT BEER			40.00
					CHEC	K 2579	917 TOTAL:	40.00
257918 06/22/2018 PRTD Invoice: 20995	1423	CAPITOL CONSULTING G		20995	06/01/2018 LEGISLATIVE SERVICE		06/22/18	2,500.00
					CHEC	K 2579	918 TOTAL:	2,500.00
257919 06/22/2018 PRTD Invoice: 7/28/18	4071	CARLOS JONES		7/28/18	06/12/2018 MERWIN'S WHARF PERF		06/22/18	1,800.00



CASH ACCOUNT: 0000000 10 HECK NO CHK DATE TYPE V	00000 Cash VENDOR NAME	VOUCHER	INVOICE	INV DATE PO CHECK RUN	NET
				INVOICE DTL DESC	
				CHECK 257919 TOTAL:	1,800.00
257920 06/22/2018 PRTD Invoice: 388212	168 CATANESE CLASSIC SEA		388212	06/02/2018 20181078 06/22/18 MERWIN'S WHARF SS#6307	392.90
Invoice: 389541			389541	06/08/2018 20181078 06/22/18 MERWIN'S WHARF SS#6307	604.80
Invoice: 389454			389454	06/08/2018 20181078 06/22/18 E.55TH RESTAURANT SS#6307	312.67
				CHECK 257920 TOTAL:	1,310.37
257921 06/22/2018 PRTD Invoice: 922886-1	1442 DIG-CLEVELAND		922886-1	05/31/2018 20181576 06/22/18 ADVERTISING SS#6322	200.00
Invoice: CL115342-3			CL115342-3	05/31/2018 20181576 06/22/18 ADVERTISING SS#6322	272.00
Invoice: CL170452-1			CL170452-1	05/31/2018 20181576 06/22/18 ADVERTISING SS#6322	160.00
Invoice: CL171155-2			CL171155-2	05/31/2018 20181576 06/22/18 ADVERTISING SS#6322	680.00
Invoice: CL171197-2			CL171197-2	05/31/2018 20181576 06/22/18 ADVERTISING SS#6322	350.00
				CHECK 257921 TOTAL:	1,662.00
257922 06/22/2018 PRTD Invoice: 00279837	4428 CENTERRA CO-OP		00279837	05/31/2018 20182551 06/22/18 ZOO GRAIN BID 6337	1,707.39
				CHECK 257922 TOTAL:	1,707.39
257923 06/22/2018 PRTD Invoice: 687612	1453 CENTRAL EXTERMINATIN		687612	06/20/2018 20181352 06/22/18 PEST CONTROL SERVICE/HUNTINGTON	35.00
				CHECK 257923 TOTAL:	35.00
257924 06/22/2018 PRTD Invoice: 231451	176 CHAGRIN PET, GARDEN		231451	06/05/2018 20181879 06/22/18 OUTDOOR POWER EQUIPMENT	249.00
				CHECK 257924 TOTAL:	249.00



06/22/2018 12:55 Clevel ask A/P C

Cleveland Metroparks
A/P CASH DISBURSEMENTS

P 9 apcshdsb

CASH ACCOUNT: 0000000 100000 CHECK NO CHK DATE TYPE VENDOR	Cash NAME	VOUCHER	INVOICE	INV DATE	PO	CHECK RUN	NET
				INVOICE DTL DESC			
257925 06/22/2018 PRTD 1469 Invoice: 2666	CHARLES P. BRAMAN &		2666	05/25/2018 APPRAISAL SERVICE-		8 06/22/18 IS/CHANNEL PA	7,450.00 RK MARINA
				CHE	CK 25	7925 TOTAL:	7,450.00
257926 06/22/2018 PRTD 3831 Invoice: INV-50353212	SPECTRUM REACH		INV-50353212	05/27/2018 ADVERTISING SS 632		3 06/22/18	4,379.20
				CHE	CK 25	7926 TOTAL:	4,379.20
257927 06/22/2018 PRTD 188 Invoice: 48018/2316673	CHLIC-CHICAGO		48018/2316673	06/15/2018 ADMINISTRATIVE FEE		30 06/22/18 018	20,740.25
Invoice: 48018/2316673*			48018/2316673*	06/15/2018 STOP LOSS REINSURA		06 06/22/18 IIUM RFP#6298/	67,746.50 JULY 2018
Invoice: 48018/2316673**			48018/2316673**	06/15/2018 DENTAL INSURANCE F		23 06/22/18 JULY 2018	30,847.27
Invoice: 48018/2316673***			48018/2316673**	* 06/15/2018 VISION INSURANCE F		9 06/22/18 JULY 2018	4,897.17
				СНЕ	CK 25	7927 TOTAL:	124,231.19
257928 06/22/2018 PRTD 1526 Invoice: 10928	CLEVELAND INDIANS BA		10928	05/15/2018 ADVERTISING SS#632		37 06/22/18	14,400.00
				СНЕ	CK 25	7928 TOTAL:	14,400.00
257929 06/22/2018 PRTD 1532 Invoice: 10152-1-18	CLEVELAND METROPOLIT		10152-1-18	04/30/2018 ZOO TRAVEL VOUCHER		37 06/22/18 SEMENT 3/13/1	1,420.00 8-3/31/18
Invoice: 6403-5-18			6403-5-18	04/30/2018 ZOO TRAVEL VOUCHER		37 06/22/18 SEMENT 3/1/18	1,730.00 -3/12/18
				СНЕ	CK 25	7929 TOTAL:	3,150.00
257930 06/22/2018 PRTD 209 Invoice: 9/7/18	CLEVELAND MUSEUM OF		9/7/18	06/11/2018 BIODIVERSITY:LIFE	2018124 IN BALAN	1 06/22/18 CE SYMPOSIUM	500.00 SPONSORSHIP
				СНЕ	CK 25	7930 TOTAL:	500.00
257931 06/22/2018 PRTD 1540 Invoice: 1432020927824	CLEVELAND PUBLIC POW		1432020927824	06/14/2018 ELECTRICITY 5/1-6/		06/22/18	1,133.12



CASH ACCOUNT: 0000000 100000 Cash CHECK NO CHK DATE TYPE VENDOR NAME	VOUCHER	INVOICE	INV DATE	PO	CHECK RUN	NET
			INVOICE DTL DESC			
Invoice: 1432020927824		1432020927824	06/14/2018 ELECTRICITY 5/1-6/7		06/22/18	108,755.34
Invoice: 1431171269151		1431171269151	06/16/2018 ELECTRICITY 5/1-6/8	/18	06/22/18	9,151.61
Invoice: 1431171326729		1431171326729	06/16/2018 ELECTRICITY 5/3-6/5	/18	06/22/18	125.85
Invoice: 1431171330788		1431171330788	06/16/2018 ELECTRICITY 5/3-6/5	/18	06/22/18	38.06
Invoice: 1431171321935		1431171321935	06/16/2018 ELECTRICITY 5/3-6/6		06/22/18	118.25
Invoice: 1431171267337		1431171267337	06/16/2018 ELECTRICITY 5/3-6/5		06/22/18	3,303.55
Invoice: 1431170962350		1431170962350	06/16/2018 ELECTRICITY 5/3-6/6		06/22/18	391.42
Invoice: 1431170962342		1431170962342	06/16/2018 ELECTRICITY 5/3-6/6		06/22/18	160.51
Invoice: 1431170966740		1431170966740	06/16/2018 ELECTRICITY 5/3-6/6		06/22/18	867.84
Invoice: 1431170956634		1431170956634	06/16/2018 ELECTRICITY 5/1-6/1		06/22/18	37.38
Invoice: 1431170942930		1431170942930	06/16/2018 ELECTRICITY 5/1-6/1		06/22/18	340.64
Invoice: 1431171374900		1431171374900	06/19/2018 ELECTRICITY 5/3-6/5		06/22/18	55.59
Invoice: 1431170931751		1431170931751	06/16/2018 ELECTRICITY 5/8-6/8		06/22/18	576.11
Invoice: 1431171370669		1431171370669	06/16/2018 ELECTRICITY 5/8-6/8		06/22/18	2,127.56
Invoice: 1431171350075		1431171350075	06/16/2018 ELECTRICITY 5/8-6/8		06/22/18	13.60
			CHEC	K 2579	931 TOTAL:	127,196.43
257932 06/22/2018 PRTD 1547 CLEVELAND SOUTHWEST Invoice: 2018-2019		2018-2019	06/07/2018 ANNUAL AGENCY MEMBE			325.00



 06/22/2018 12:55
 Cleveland Metroparks
 P 11

 ask
 A/P CASH DISBURSEMENTS
 apcshdsb

CASH ACCOUNT: 0000000 100000 Cash CHECK NO CHK DATE TYPE VENDOR NAME	VOUCHER	INVOICE	INV DATE	PO	CHECK RUN	NET
			INVOICE DTL DESC			
			СНЕС	CK 257	932 TOTAL:	325.00
257933 06/22/2018 PRTD 1557 CITY OF CLEVELAND Invoice: 2526420000		2526420000	06/04/2018 WATER 5/3-6/4/18	20181199	06/22/18	118.50
Invoice: 0135940000		0135940000	06/11/2018 WATER 5/8-6/7	20181199	06/22/18	124.59
Invoice: 0476130000		0476130000	06/13/2018 WATER 5/9-6/11/18	20181199	06/22/18	12.08
Invoice: 2122140000		2122140000	06/11/2018 WATER 5/9-6/8/18	20181199	06/22/18	50.01
Invoice: 2782920000		2782920000	06/11/2018 WATER 5/9-6/8/18	20181199	06/22/18	17.65
Invoice: 3012610000		3012610000	06/13/2018 WATER 5/9-6/11/18	20181199	06/22/18	260.50
Invoice: 3666130000		3666130000	06/12/2018 WATER 5/9-6/11/18	20181199	06/22/18	531.99
Invoice: 4641740000		4641740000	06/11/2018 WATER 5/4-6/5/18	20181199	06/22/18	61.74
Invoice: 6241230000		6241230000	06/12/2018 WATER 5/9-6/11/18	20181199	06/22/18	50.01
Invoice: 6541250000		6541250000	06/12/2018 WATER 5/8-6/9/18	20181199	06/22/18	17.65
Invoice: 6732830000		6732830000	06/11/2018 WATER 5/10-6/8/18	20181199	06/22/18	380.06
Invoice: 9822250000		9822250000	06/11/2018 WATER 5/9-6/8/18	20181199	06/22/18	18.27
Invoice: 5430431051		5430431051	06/14/2018 WATER 5/14-6/13/18	20181199	06/22/18	30.88
Invoice: 6038518232		6038518232	06/14/2018 WATER 5/11-6/12/18	20181199	06/22/18	349.07
Invoice: 9461240000		9461240000	06/14/2018 WATER 5/14-6/13/18	20181199	06/22/18	12.08
Invoice: 1591030000		1591030000	06/15/2018 WATER 5/15-6/15/18	20181199	06/22/18	243.85
		5334236438	06/15/2018	20181199	06/22/18	9.00



 06/22/2018 12:55
 Cleveland Metroparks

 ask
 A/P CASH DISBURSEMENTS

 P 12

 apcshdsb

CASH ACCOUNT: 0000000 100000 CHECK NO CHK DATE TYPE VENDOR	Cash NAME	VOUCHER	INVOICE	INV DATE	PO	CHECK RUN	NET
				INVOICE DTL DESC			
Invoice: 5334236438				WATER 5/15-6/14/18			
Invoice: 5533710000			5533710000	06/15/2018 WATER 5/15-6/14/18	20181199	06/22/18	309.61
				CHEC	CK 257	933 TOTAL:	2,597.54
257934 06/22/2018 PRTD 4903 Invoice: 8995203349	COCA-COLA BOTTLING C		8995203349	05/31/2018 HLBH RFP#5516	20172118	06/22/18	762.06
				CHEC	CK 257	934 TOTAL:	762.06
257935 06/22/2018 PRTD 1571 Invoice: 12450234 001 000			12450234 001	000 5 06/19/2018 GAS 5/17-6/18/18	20181174	06/22/18	32.15
				CHEC	CK 257	935 TOTAL:	32.15
257936 06/22/2018 PRTD 1588 Invoice: 12512901 004 000			12512901 004	000 2 06/18/2018 GAS 5/16-6/15/18	20181086	06/22/18	103.48
				CHEC	CK 257	936 TOTAL:	103.48
257937 06/22/2018 PRTD 1617 Invoice: I00134933	CRAIN COMMUNICATIONS		100134933	05/30/2018 ADVERTISING SS#6322		06/22/18	951.22
Invoice: I00136001			100136001	06/13/2018 ADVERTISING SS#6322		06/22/18	951.22
				CHEC	CK 257	937 TOTAL:	1,902.44
257938 06/22/2018 PRTD 1624 Invoice: 36482117	CROP PRODUCTION SERV		36482117	06/13/2018 GRASS SEED BID 631		06/22/18	524.98
Invoice: 36336244			36336244	06/05/2018 FUNGICIDE BID 6315	20181637	06/22/18	690.00
				CHEC	CK 257	938 TOTAL:	1,214.98
257939 06/22/2018 PRTD 1629 Invoice: 01S-166738	CTM MEDIA GROUP, INC		01S-166738	04/01/2018 ADVERTISING SS#6322		06/22/18	993.87
Invoice: 01S-168570			01S-168570	06/01/2018 ADVERTISING SS#6322		06/22/18	1,381.47



CASH ACCOUNT: 0000000 100000 CHECK NO CHK DATE TYPE VENDOR	Cash NAME V	VOUCHER	INVOICE		INV DATE	PO	CHECK RUN	NET
				INVOICE	DTL DESC			
					СНЕ	CK	257939 TOTAL:	2,375.34
257940 06/22/2018 PRTD 1635 Invoice: 2018-1	CUYAHOGA COUNTY BOAR		2018-1	BRADLEY			2582 06/22/18 LARVICIDE TREATMENT	1,150.08
					СНЕ	CK	257940 TOTAL:	1,150.08
257941 06/22/2018 PRTD 7881 Invoice: 6082	DC SYSTEMS		6082	CROWN BA	06/06/2018 ATTERIES	3 2018	2673 06/22/18	261.62
					СНЕ	CK	257941 TOTAL:	261.62
257942 06/22/2018 PRTD 7824 Invoice: PERFORMANCE 7/14			PERFORMANCE 7		06/12/2018 RFORMANCE E			600.00
					CHE	CK	257942 TOTAL:	600.00
257943 06/22/2018 PRTD 279 Invoice: 1/1/18 (17817)	DESTINATION CLEVELAN		1/1/18 (17817		01/01/2018 SING SS#632		1570 06/22/18	5,027.12
					СНЕ	CK	257943 TOTAL:	5,027.12
257944 06/22/2018 PRTD 1739 Invoice: 3 4401 0013 3895			3 4401 0013 38	895 GAS 5/9-		3 2018	1204 06/22/18	361.33
Invoice: 3 4401 0013 3908			3 4401 0013 39	908 GAS 5/9-		3 2018	1204 06/22/18	105.30
Invoice: 3 4420 0013 3934			3 4420 0013 3		06/11/2018 0-6/11/18	3 2018	1204 06/22/18	109.06
Invoice: 3 4420 0013 3948			3 4420 0013 39	948 GAS 5/10	06/11/2018 0-6/11/18	3 2018	1204 06/22/18	126.73
Invoice: 3 4420 0013 3953			3 4420 0013 39	953 GAS 5/10		3 2018	1204 06/22/18	35.72
Invoice: 9 4401 0013 3850			9 4401 0013 38	850 GAS 5/9-		3 2018	1204 06/22/18	39.12
Invoice: 9 4401 0013 3864			9 4401 0013 38	864 GAS 5/9-		3 2018	1204 06/22/18	34.97
Invoice: 9 4401 0013 3879			9 4401 0013 38	879 GAS 5/9-		3 2018	1204 06/22/18	49.28
			9 4401 0013 38	883	06/08/2018	3 2018	1204 06/22/18	116.20



 06/22/2018 12:55
 Cleveland Metroparks

 ask
 A/P CASH DISBURSEMENTS

 P 14

 apcshdsb

CASH ACCOUNT: 0000000 100000 Cash CHECK NO CHK DATE TYPE VENDOR NAME	VOUCHER	INVOICE	INV DATE PO CHECK RUN	NET
			INVOICE DTL DESC	
Invoice: 9 4401 0013 3883			GAS 5/9-6/8/18	
Invoice: 3 5000 5166 6994		3 5000 5166	6994 06/15/2018 20181204 06/22/18 GAS 5/16-6/15/18	429.13
Invoice: 8 5000 6744 9285		8 5000 6744	9285 06/15/2018 20181204 06/22/18 GAS 5/16-6/15/18	32.35
			CHECK 257944 TOTAL:	1,439.19
257945 06/22/2018 PRTD 292 DUBICK FIXTURE & SUP Invoice: 84514		84514	05/02/2018 20182032 06/22/18 RAINFOREST CAFE CONCESSION EQUIPMENT	5,406.00
			CHECK 257945 TOTAL:	5,406.00
257946 06/22/2018 PRTD 6800 ECOLAB Invoice: 8908613		8908613	03/15/2018 20182615 06/22/18 DISHWASHER CHEMICALS/DETERGENT-MERWIN'S	277.26
Invoice: 8968430		8968430	03/22/2018 20182615 06/22/18 DISHWASHER CHEMICALS/DETERGENT-MERWIN'S	200.58
Invoice: 8968438		8968438	03/22/2018 20182615 06/22/18 DISHWASHER CHEMICALS/DETERGENT-MERWIN'S	338.60
Invoice: 8989561		8989561	03/26/2018 20182615 06/22/18 DISHWASHER CHEMICALS/DETERGENT-MERWIN'S	970.41
Invoice: 9391686		9391686	05/01/2018 20182615 06/22/18 DISHWASHER CHEMICALS/DETERGENT-E.55TH	1,681.26
Invoice: 9442431		9442431	05/02/2018 20182615 06/22/18 DISHWASHER CHEMICALS/DETERGENT-E.55TH	82.71
			CHECK 257946 TOTAL:	3,550.82
257947 06/22/2018 PRTD 3530 ECONOMY PRODUCE & VE Invoice: 2480599		2480599	06/04/2018 20181048 06/22/18 ZOO ANIMAL PRODUCE	1,479.00
			CHECK 257947 TOTAL:	1,479.00
257948 06/22/2018 PRTD 999998 BAKER, KYLE Invoice: REIMBURSEMENT		REIMBURSEMEN'	F 05/22/2018 06/22/18 EMINENT DOMAIN CONFERENCE-BAKER	135.13
			CHECK 257948 TOTAL:	135.13



CASH ACCOUNT: 0000000 100000 CHECK NO CHK DATE TYPE VENDOR	Cash NAME	VOUCHER	INVOICE	INV DATE	PO	CHECK RUN	NET
				INVOICE DTL DESC			
257949 06/22/2018 PRTD 999998 Invoice: REIMBURSEMENT	BECKA, KRISTY		REIMBURSEMENT	06/10/2018 TEAMSTERS BOOT ALLO		06/22/18 KA	150.00
				CHEC	К 25794	19 TOTAL:	150.00
257950 06/22/2018 PRTD 999998 Invoice: 5/1-5/31/18	BRETT, THOMAS		5/1-5/31/18	06/12/2018 MILEAGE REIMBURSEME		06/22/18	224.28
				CHEC	K 25795	0 TOTAL:	224.28
257951 06/22/2018 PRTD 999998 Invoice: REIMBURSEMENT	CALABRESE, MARTIN		REIMBURSEMENT	06/01/2018 NAI MEMBERSHIP-CALA		06/22/18	45.00
				CHEC	К 25795	51 TOTAL:	45.00
257952 06/22/2018 PRTD 999998 Invoice: REIMBURSEMENT	CHINTELLA, CHERYL		REIMBURSEMENT	06/12/2018 TEAMSTERS 507 BOOT		06/22/18 -CHINTELLA	118.95
				CHEC	К 25795	52 TOTAL:	118.95
257953 06/22/2018 PRTD 999998 Invoice: REIMBURSEMENT	HARDING, MATTHEW		REIMBURSEMENT	06/11/2018 ASE CERTIFICATION-H		06/22/18	159.00
				CHEC	K 25795	33 TOTAL:	159.00
257954 06/22/2018 PRTD 999998 Invoice: REIMBURSEMENT	KEEGAN, JEFF		REIMBURSEMENT	06/12/2018 CMEA BOOT ALLOWANCE		06/22/18	149.99
				CHEC	K 25795	54 TOTAL:	149.99
257955 06/22/2018 PRTD 999998 Invoice: REIMBURSEMENT	KILGORE, JOHN		REIMBURSEMENT	05/18/2018 NHI-BICYCLE FACILIT		06/22/18	96.12
				CHEC	к 25795	55 TOTAL:	96.12
257956 06/22/2018 PRTD 999998 Invoice: REIMBURSEMENT	KUTOLOWSKI, WALTER		REIMBURSEMENT	05/25/2018 CDL-KUTOLOWSKI	(06/22/18	19.00
				CHEC	K 25795	66 TOTAL:	19.00
257957 06/22/2018 PRTD 999998 Invoice: REIMBURSEMENT	MATHER, STEPHEN		REIMBURSEMENT	04/11/2018 RWANDA MENTORS PROG		06/22/18 R	879.77



 06/22/2018 12:55
 Cleveland Metroparks
 P 16

 ask
 A/P CASH DISBURSEMENTS
 apcshdsb

CASH ACCOUNT: 0000000 100000 CHECK NO CHK DATE TYPE VENDOR	Cash NAME	VOUCHER	INVOICE	INV DATE	PO	CHECK RUN	NET
				INVOICE DTL DESC			
				CHEC	!K	257957 TOTAL:	879.77
257958 06/22/2018 PRTD 999998 Invoice: REIMBURSEMENT	MULLINS, ERIK		REIMBURSEMENT	06/13/2018 CMEA BOOT ALLOWANCE		06/22/18 LINS	114.54
				CHEC	!K	257958 TOTAL:	114.54
257959 06/22/2018 PRTD 999998 Invoice: REIMBURSEMENT	POTTER, PATRICIA		REIMBURSEMENT	06/08/2018 TEAMSTERS 507 BOOT	ALLOW	06/22/18 NANCE-POTTER	150.00
				CHEC	!K	257959 TOTAL:	150.00
257960 06/22/2018 PRTD 999998 Invoice: REIMBURSEMENT	SEGAL, KATIE		REIMBURSEMENT	05/26/2018 TEAMSTERS BOOT ALLO	WANCE	06/22/18 E-SEGAL	150.00
				CHEC	!K	257960 TOTAL:	150.00
257961 06/22/2018 PRTD 999998 Invoice: REIMBURSEMENT	TERRY, MATT		REIMBURSEMENT	06/13/2018 CMEA BOOT ALLOWANCE	-TERR	06/22/18 RY	150.00
				CHEC	!K	257961 TOTAL:	150.00
257962 06/22/2018 PRTD 1769 Invoice: 6000-2534-1143	ENTERPRISE RENT-A-CA		6000-2534-1143	06/05/2018 CAR RENTAL 4/18/18-		0169 06/22/18 /18 (#39Y2991)	516.11
Invoice: 6000-2534-1143*			6000-2534-1143*	06/05/2018 CAR RENTAL 4/18/18-		L506 06/22/18 ′18 (#39Y2991)	564.59
Invoice: 6000-2531-8579			6000-2531-8579	06/05/2018 CAR RENTAL 4/20/18-		L506 06/22/18 /18 (#39Y2991)	1,020.70
				CHEC	!K	257962 TOTAL:	2,101.40
257963 06/22/2018 PRTD 3411 Invoice: 3/14/18	EPREP/VPREP WOODLAND		3/14/18	04/23/2018 ZOO TRIP TRAVEL VOU		2612 06/22/18 REIMBURSEMENT	250.00
				CHEC	!K	257963 TOTAL:	250.00
257964 06/22/2018 PRTD 319 Invoice: 4852	ERIE MATERIALS INC		4852	05/31/2018 AGGREGATE BID 6273	20171	1919 06/22/18	5,568.53
Invoice: 4850			4850	05/31/2018 AGGREGATE BID 6273	20182	2312 06/22/18	852.55
			4850*	05/31/2018	20182	2452 06/22/18	434.18



 06/22/2018 12:55
 Cleveland Metroparks
 P 17

 ask
 A/P CASH DISBURSEMENTS
 apcshdsb

CASH ACCOUNT: 0000000 10 CHECK NO CHK DATE TYPE V	00000 ENDOR NAME	Cash	VOUCHER	INVOICE	INV DATE	PO	CHECK RU	n net
					INVOICE DTL DESC			
Invoice: 4850*					AGGREGATE BID 6273			
					CHEC	K 2579	64 TOTAL:	6,855.26
257965 06/22/2018 PRTD Invoice: 790092566	7365 ESPN	ENTERPRISES, IN		790092566	06/12/2018 ADVERTISING SS#6322	20181925	06/22/18	509.36
					CHEC	K 2579	65 TOTAL:	509.36
257966 06/22/2018 PRTD Invoice: W202337-IN	351 FOUR	O CORPORATION		W202337-IN	06/12/2018 VEHICLE/EQUIPMENT F		06/22/18	57.00
Invoice: 0556960-IN				0556960-IN	06/13/2018 VEHICLE/EQUIPMENT F		06/22/18	333.94
Invoice: W202671-IN				W202671-IN	06/18/2018 VEHICLE/EQUIPMENT F		06/22/18	528.45
					CHEC	K 2579	66 TOTAL:	919.39
257967 06/22/2018 PRTD Invoice: OH18050174	3861 FOX	SPORTS OHIO		ОН18050174	05/27/2018 ADVERTISING SS#6322		06/22/18	843.20
					CHEC	K 2579	67 TOTAL:	843.20
257968 06/22/2018 PRTD Invoice: 060818A	1864 FRES	H FORK MARKET		060818A	06/08/2018 ZOO ANIMAL PRODUCE	20181040	06/22/18	130.00
					CHEC	K 2579	68 TOTAL:	130.00
257969 06/22/2018 PRTD Invoice: 1700966409	362 GATE	WAY TIRE & SERVI		1700966409	05/01/2018 REAR TRACTOR TIRES	20182174	06/22/18	1,291.30
					CHEC	K 2579	69 TOTAL:	1,291.30
257970 06/22/2018 PRTD Invoice: 717239	1888 GCSA	A		717239	05/10/2018 MEMBERSHIP 7/1/18-6			380.00 #155492)
					CHEC	K 2579	70 TOTAL:	380.00
257971 06/22/2018 PRTD Invoice: APPL.#2F BI		GRADEL CO.		APPL.#2F BID 6	5156 04/30/2018 2018 EMERALD NECKLA			53,535.00



 06/22/2018 12:55
 Cleveland Metroparks
 P 18

 ask
 A/P CASH DISBURSEMENTS
 apcshdsb

CASH ACCOUNT: 0000000 100000 Cash CHECK NO CHK DATE TYPE VENDOR NAME	VOUCHER	INVOICE	INV DATE	PO	CHECK RUN	NET
			INVOICE DTL DESC			
			CHECK	X 2579	71 TOTAL:	53,535.00
257972 06/22/2018 PRTD 1902 GORDON FOOD SERVICE, Invoice: 959032136		959032136	05/29/2018 2 EBH COOP#6279	20172297	06/22/18	146.94
Invoice: 959032224		959032224	06/01/2018 2 EBH COOP#6279	20172297	06/22/18	97.96
Invoice: 959032103		959032103	05/27/2018 2 EBH COOP#6279	20172297	06/22/18	121.28
Invoice: 959032109		959032109	05/28/2018 2 EBH COOP#6279	20172297	06/22/18	216.46
Invoice: 959032041		959032041	05/25/2018 2 E.55TH RESTAURANT CO		06/22/18	86.92
Invoice: 959032041*		959032041*	05/25/2018 2 E.55TH MARINA COOP#6		06/22/18	53.94
Invoice: 959032300		959032300	06/05/2018 2 ENM RESTAURANT COOP		06/22/18	148.05
Invoice: 959032345		959032345	06/07/2018 2 E.55TH RESTAURANT-CO		06/22/18	33.98
Invoice: 959032361		959032361	06/07/2018 2 ENM RESTAURANT NON-E			17.37
Invoice: 959032409		959032409	06/09/2018 2 ENM RESTAURANT NON-E			76.26
Invoice: 959032409*		959032409*	06/09/2018 2 ENM RESTAURANT COOP		06/22/18	38.97
Invoice: 959032400		959032400	06/09/2018 2 E.55TH RESTAURANT CO		06/22/18	38.48
Invoice: 186299512*		186299512*	05/31/2018 2 EDGEWATER PIER CONCE			525.96
Invoice: 186608152*		186608152*	06/14/2018 2 EDGEWATER PIER CONCE			270.88
Invoice: 965022807		965022807	06/14/2018 : SLEEPY CONCESSION CO		06/22/18	59.02
Invoice: 910124833		910124833	06/17/2018 : LITTLE MET CONCESSION			33.98
		186462032	06/07/2018	20172297	06/22/18	502.26



 06/22/2018 12:55
 Cleveland Metroparks
 P 19

 ask
 A/P CASH DISBURSEMENTS
 apcshdsb

CASH ACCOUNT: 0000000 100000 Cash CHECK NO CHK DATE TYPE VENDOR NAME	VOUCHER INVO	ICE	INV DATE	PO	CHECK RUN	NET
			INVOICE DTL DESC			
Invoice: 186462032			EBH COOP#6279			
Invoice: 959032606	9590	32606	06/17/2018 LITTLE MET CONCESSI			19.49
Invoice: 186549555*	1865	49555*	06/12/2018 SLEEPY CONCESSION N			122.09
Invoice: 186553920	1865	53920	06/12/2018 SHAWNEE CONCESSION			197.31
Invoice: 186553996*	1865	53996*	06/12/2018 BIG MET CONCESSION			146.32
Invoice: 186578927	1865	78927	06/13/2018 SENECA CONCESSION N			104.55
Invoice: 186578927*	1865	78927*	06/13/2018 SENECA CONCESSION C		06/22/18	429.63
Invoice: 965022710	9650	22710	06/11/2018 SHAWNEE CONCESSION			73.48
Invoice: 965022710*	9650	22710*	06/11/2018 SHAWNEE CONCESSION			31.74
			CHEC	257:	972 TOTAL:	3,593.32
257973 06/22/2018 PRTD 1902 GORDON FOOD SERVICE, Invoice: 186299519	, 1862	99519	05/31/2018 EBH COOP#6279	20172297	06/22/18	2,370.65
Invoice: 186462036	1864	62036	06/07/2018 E.55TH RESTAURANT C		06/22/18	661.80
Invoice: 186299512	1862	99512	05/31/2018 EDGEWATER PIER CONC			1,056.80
Invoice: 186608152	1866	08152	06/14/2018 EDGEWATER PIER CONC			681.90
Invoice: 959032500	9590	32500	06/14/2018 SLEEPY CONCESSION C			728.41
Invoice: 186549555	1865	49555	06/12/2018 SLEEPY CONCESSION C		06/22/18	950.52
Invoice: 186553920*	1865	53920*	06/12/2018 SHAWNEE CONCESSION			813.45
Invoice: 186553996	1865	53996	06/12/2018 BIG MET CONCESSION			1,366.36



 06/22/2018 12:55
 Cleveland Metroparks
 P 20

 ask
 A/P CASH DISBURSEMENTS
 apcshdsb

CASH ACCOUNT: 0000000 100000 Cash CHECK NO CHK DATE TYPE VENDOR NAME	VOUCHER	INVOICE	INV DAT	E PO	CHECK RUN	NET
			INVOICE DTL DESC			
			C	HECK	257973 TOTAL:	8,629.89
257974 06/22/2018 PRTD 3813 GOOGLE LLC Invoice: 3460810236		3460810236	05/31/20 ADVERTISING SS#6		81544 06/22/18	4,096.12
			C	HECK	257974 TOTAL:	4,096.12
257975 06/22/2018 PRTD 1926 GOVDEALS, INC. Invoice: 1252-052018		1252-052018	05/31/20 ONLINE AUCTION F		81217 06/22/18 AY 2018)	312.93
			C	HECK	257975 TOTAL:	312.93
257976 06/22/2018 PRTD 1944 GREAT LAKES PETROLEU Invoice: 1251537-IN		1251537-IN	06/11/20 E.55TH MARINA FU		81590 06/22/18 RESALE SS #6330	4,511.28
Invoice: 1245333-IN		1245333-IN	05/25/20 ENM FUEL FOR RES		81591 06/22/18 #6330	12,409.31
Invoice: 1248487-IN		1248487-IN	06/04/20 ENM FUEL FOR RES		81591 06/22/18 #6330	9,078.66
Invoice: 1254883-IN		1254883-IN	06/14/20 ENM FUEL FOR RES		81591 06/22/18	12,646.16
			C	HECK	257976 TOTAL:	38,645.41
257977 06/22/2018 PRTD 383 GREAT LAKES PUBLISHI Invoice: 99029362/10000939		99029362/100009	39 03/22/20 ADVERTISING SS#6		81575 06/22/18	1,995.00
Invoice: 99029625/10000939		99029625/100009	39 05/23/20 ADVERTISING SS#6		81575 06/22/18	1,500.00
Invoice: 99029626/10000939		99029626/100009	39 05/23/20 ADVERTISING SS#6		81575 06/22/18	2,500.00
Invoice: 99029627/10000939		99029627/100009	39 05/23/20 ADVERTISING SS#6		81575 06/22/18	2,500.00
			C	HECK	257977 TOTAL:	8,495.00
257978 06/22/2018 PRTD 4682 SCOTT HALE Invoice: PERFORMER 8/4/18		PERFORMER 8/4/1	8 06/12/20 E 55TH CONCERT	18 201	82614 06/22/18	650.00
			C	HECK	257978 TOTAL:	650.00



 06/22/2018 12:55
 Cleveland Metroparks
 P 21

 ask
 A/P CASH DISBURSEMENTS
 apcshdsb

CASH ACCOUNT: 0000000 100000 CHECK NO CHK DATE TYPE VENDOR	Cash NAME	VOUCHER	INVOICE	INV DATE	PO	CHECK RUN	NET
				INVOICE DTL DESC			
257979 06/22/2018 PRTD 1970 Invoice: INV01146137	HARRELL'S LLC		INV01146137	06/14/2018 FUNGICIDE BID 6315		06/22/18	774.00
Invoice: INV01146259			INV01146259	06/14/2018 FUNGICIDE BID 6315		06/22/18	1,545.00
Invoice: INV01146260			INV01146260	06/14/2018 HERBICIDE BID 6315		06/22/18	1,160.00
				CHE	CK 2579	979 TOTAL:	3,479.00
257980 06/22/2018 PRTD 1985 Invoice: 148593876	HELENA CHEMICAL COMP		148593876	06/11/2018 HERBICIDE BID 6315		06/22/18	582.00
Invoice: 148593875			148593875	06/11/2018 HERBICIDE BID 6315		06/22/18	388.00
				CHE	CK 2579	980 TOTAL:	970.00
257981 06/22/2018 PRTD 425 Invoice: 3285	HONEY HUT ICE CREAM		3285	06/09/2018 HINCKLEY CONCESSIO			449.00
Invoice: 3339			3339	06/07/2018 EBH RESTAURANT SS#		06/22/18	138.00
Invoice: 3340			3340	06/07/2018 EDGEWATER PIER CON			878.50
Invoice: 3341			3341	06/07/2018 ENM RESTAURANT SS#		06/22/18	624.25
Invoice: 3342			3342	06/08/2018 EBH RESTAURANT SS#		06/22/18	1,994.75
Invoice: 3343			3343	06/08/2018 HUNTINGTON CONCESS			3,125.25
Invoice: 3344			3344	06/10/2018 HUNTINGTON CONCESS			345.00
Invoice: 3375			3375	06/07/2018 HUNTINGTON CONCESS			290.00
Invoice: 3379			3379	06/08/2018 WALLACE CONCESSION		06/22/18	680.25
Invoice: 3380			3380	06/09/2018 EBH RESTAURANT SS#		06/22/18	172.50



 06/22/2018 12:55
 Cleveland Metroparks
 P 22

 ask
 A/P CASH DISBURSEMENTS
 apcshdsb

CASH ACCOUNT: 0000000 100000 CHECK NO CHK DATE TYPE VENDOR	Cash NAME VOU	CHER INVOICE	INV DATE	PO	CHECK RUN	NET
			INVOICE DTL DESC			
			CHEC	2579	81 TOTAL:	8,697.50
257982 06/22/2018 PRTD 2013 Invoice: 5/29/18	BARRY BARNETT	5/29/18	05/29/2018 ZOO TRIMS/FARM CALL		06/22/18	225.00
			CHEC	25798	82 TOTAL:	225.00
257983 06/22/2018 PRTD 436 Invoice: YOH1800230	HYDROCHEM	YOH1800230	06/15/2018 COMPOST PIT/CONFINE			1,330.55
Invoice: YOH1800148		YOH1800148	04/24/2018 ROMTEC/WASH BAY CLE			1,075.00
			CHEC	2579	83 TOTAL:	2,405.55
257984 06/22/2018 PRTD 2030 Invoice: 537884	ICE CREAM SPECIALTIE	537884	06/06/2018 E.55TH MARINA	20182034	06/22/18	182.32
			CHEC	2579	84 TOTAL:	182.32
257985 06/22/2018 PRTD 2036 Invoice: 3029572928	IDEXX DISTRIBUTION,	3029572928	04/07/2018 VETTEST SERVICE AGR			619.39
			CHEC	25798	85 TOTAL:	619.39
257986 06/22/2018 PRTD 2039 Invoice: 4712414731	IHEARTMEDIA	4712414731	04/29/2018 ADVERTISING SS#6322		06/22/18	5,494.00
Invoice: 4712603490		4712603490	06/07/2018 ADVERTISING SS#6322		06/22/18	3,062.00
Invoice: 4712606941		4712606941	06/07/2018 ADVERTISING SS#6322		06/22/18	2,720.00
			CHEC	2579	86 TOTAL:	11,276.00
257987 06/22/2018 PRTD 2041 Invoice: 110 022 610 304	ILLUMINATING COMPANY	110 022 610 304	06/16/2018 ELECTRICITY 5/2-6/1		06/22/18	67.96
Invoice: 110 023 841 759		110 023 841 759	06/14/2018 ELECTRICITY 5/10-6/		06/22/18	68.92
Invoice: 110 023 947 473		110 023 947 473	06/14/2018 ELECTRICITY 5/10-6/		06/22/18	67.23
		110 026 188 273	06/15/2018	20181176	06/22/18	64.66



 06/22/2018 12:55
 Cleveland Metroparks
 P 23

 ask
 A/P CASH DISBURSEMENTS
 apcshdsb

CASH ACCOUNT: 0000000 100000 Cash CHECK NO CHK DATE TYPE VENDOR NAME	VOUCHER INVOICE	INV DATE	PO CHECK RU	N NET
		INVOICE DTL DESC		
Invoice: 110 026 188 273		ELECTRICITY 5/12-6/1	2/18	
Invoice: 110 026 195 997	110 026 195 997	06/12/2018 2 ELECTRICITY 5/4-6/7/	0181176 06/22/18 18	81.82
Invoice: 110 026 316 601	110 026 316 601	06/11/2018 2 ELECTRICITY 5/4-6/6/	0181176 06/22/18 18	69.28
Invoice: 110 026 923 323	110 026 923 323	06/11/2018 2 ELECTRICITY 5/2-6/1/	0181176 06/22/18 18	69.97
Invoice: 110 027 255 212	110 027 255 212	06/11/2018 2 ELECTRICITY 5/2-6/1/	0181176 06/22/18 18	70.69
Invoice: 110 129 289 275	110 129 289 275	06/14/2018 2 ELECTRICITY 5/11-6/1	0181176 06/22/18 2/18	17.65
Invoice: 110 102 536 718	110 102 536 718	06/19/2018 2 ELECTRICITY 5/16-6/1	0181176 06/22/18 4/18	64.66
Invoice: 110 112 803 892	110 112 803 892	06/19/2018 2 ELECTRICITY 6/5-6/7/	0181176 06/22/18 18 FINAL BILL	1.40
Invoice: 110 025 151 595	110 025 151 595	06/19/2018 2 ELECTRICITY 5/12-6/1	0181176 06/22/18 4/18	69.90
Invoice: 110 026 218 997	110 026 218 997	06/19/2018 2 ELECTRICITY 5/16-6/1	0181176 06/22/18 4/18	64.66
Invoice: 110 024 864 321	110 024 864 321	06/20/2018 2 ELECTRICITY 5/22-6/2	0181176 06/22/18 1/18	18.79
Invoice: 110 025 567 659	110 025 567 659	06/20/2018 2 ELECTRICITY 5/15-6/1	0181176 06/22/18 4/18	85.59
Invoice: 110 022 160 318	110 022 160 318	06/20/2018 2 ELECTRICITY 5/22-6/2	0181176 06/22/18 1/18	12.54
Invoice: 110 022 696 584	110 022 696 584	06/20/2018 2 ELECTRICITY 5/22-6/2	0181176 06/22/18 1/18	29.77
Invoice: 110 022 613 514	110 022 613 514	06/19/2018 2 ELECTRICITY 5/19-6/2	0181176 06/22/18 0/18	59.09
Invoice: 110 023 701 169	110 023 701 169	06/15/2018 2 ELECTRICITY 5/11-6/1	0181176 06/22/18 2/18	65.76
Invoice: 110 023 757 914	110 023 757 914	06/15/2018 2 ELECTRICITY 5/9-6/11	0181176 06/22/18 /18	64.68
Invoice: 110 023 830 489	110 023 830 489	06/15/2018 2 ELECTRICITY 5/10-6/1	0181176 06/22/18 2/18	68.13



CASH ACCOUNT: 0000000 100000 Cash CHECK NO CHK DATE TYPE VENDOR NAME	VOUCHER	INVOICE		INV DATE	PO	CHECK RUN	NET
				INVOICE DTL DESC			
Invoice: 110 024 274 745		110 024 274	1 745	06/14/2018 ELECTRICITY 5/9-6/2		06/22/18	70.07
Invoice: 110 024 407 709		110 024 407	709	06/15/2018 ELECTRICITY 5/10-6		06/22/18	70.74
Invoice: 110 024 532 860		110 024 532	860	06/14/2018 ELECTRICITY 5/9-6/		06/22/18	70.39
Invoice: 110 026 779 725		110 026 779	725	06/15/2018 ELECTRICITY 5/10-6		06/22/18	64.65
				CHE	CK 2579	987 TOTAL:	1,459.00
257988 06/22/2018 PRTD 2041 ILLUMINATING COM Invoice: 110 026 099 975	IPANY	110 026 099	975	07/02/2018 ELECTRICITY 5/2-6/2		06/22/18	101.53
Invoice: 110 021 179 558		110 021 179	558	06/14/2018 ELECTRICITY 5/9-6/		06/22/18	494.74
Invoice: 110 021 524 357		110 021 524	357	06/14/2018 ELECTRICITY 5/9-6/2		06/22/18	412.06
Invoice: 110 022 610 551		110 022 610	551	06/11/2018 ELECTRICITY 5/2-6/2		06/22/18	102.20
Invoice: 110 022 610 825		110 022 610	825	06/11/2018 ELECTRICITY 5/2-6/2		06/22/18	231.67
Invoice: 110 023 916 924		110 023 916	924	06/15/2018 ELECTRICITY 5/10-6		06/22/18	971.26
Invoice: 110 024 274 794		110 024 274	794	06/14/2018 ELECTRICITY 5/9-6/2		06/22/18	756.56
Invoice: 110 024 317 239		110 024 317	239	06/15/2018 ELECTRICITY 5/10-6		06/22/18	3,744.90
Invoice: 110 025 995 876		110 025 995	876	06/12/2018 ELECTRICITY 5/4-6/		06/22/18	121.52
Invoice: 110 074 383 016		110 074 383	016	06/15/2018 ELECTRICITY 5/11-6		06/22/18	3,280.57
Invoice: 110 074 383 024		110 074 383		06/15/2018 ELECTRICITY 5/11-6		06/22/18	237.18
Invoice: 110 097 125 865		110 097 125	865	06/14/2018 ELECTRICITY 5/9-6/		06/22/18	817.94



 06/22/2018 12:55
 Cleveland Metroparks
 P 25

 ask
 A/P CASH DISBURSEMENTS
 apcshdsb

CASH ACCOUNT: 0000000 10 CHECK NO CHK DATE TYPE V	0000 Cash ENDOR NAME	VOUCHER	INVOICE	INV DATE	PO	CHECK RUN	NET
				INVOICE DTL DESC			
Invoice: 110 104 630	246		110 104 630 246	06/19/2018 ELECTRICITY 5/15-6/		06/22/18	192.73
Invoice: 110 026 259	819		110 026 259 819	06/20/2018 ELECTRICITY 5/12-6/	20181176 '15/18	06/22/18	156.15
Invoice: 110 024 681	857		110 024 681 857	06/20/2018 ELECTRICITY 5/15-6/	20181176 '15/18	06/22/18	137.07
Invoice: 110 046 560	949		110 046 560 949	06/20/2018 ELECTRICITY 5/15-6/		06/22/18	228.19
Invoice: 110 023 655	019		110 023 655 019	06/14/2018 ELECTRICITY 5/9-6/1		06/22/18	189.55
Invoice: 110 023 757	963		110 023 757 963	06/14/2018 ELECTRICITY 5/9-6/1		06/22/18	349.46
Invoice: 110 023 758	177		110 023 758 177	06/14/2018 ELECTRICITY 5/9-6/1		06/22/18	644.48
Invoice: 110 024 857	184		110 024 857 184	06/15/2018 ELECTRICITY 5/11-6/		06/22/18	229.76
Invoice: 110 026 590	007		110 026 590 007	06/14/2018 ELECTRICITY 5/10-6/		06/22/18	771.91
				CHEC	CK 2579	988 TOTAL:	14,171.43
257989 06/22/2018 PRTD Invoice: 1520749-0	2050 INDEPENDENCE BUSINES	}	1520749-0	06/15/2018 OFFICE SUPPLIES COO		06/22/18	213.26
				CHEC	CK 2579	89 TOTAL:	213.26
257990 06/22/2018 PRTD Invoice: ITL/2018/15	7366 INTEGRA TECHNOLOGIES A	3	ITL/2018/15A	06/15/2018 DBA CONTRACTOR 6/4/			2,400.00
				CHEC	CK 2579	90 TOTAL:	2,400.00
257991 06/22/2018 PRTD Invoice: 301799-6	2070 INTERFINISH, LLC		301799-6	06/11/2018 CARPET CLEANING SER			342.00
				CHEC	CK 2579	991 TOTAL:	342.00
257992 06/22/2018 PRTD Invoice: 8586	2089 ROBERT J. CONRAD		8586	06/01/2018 PUMPHOUSE REPAIRS-E		06/22/18	955.00



CASH ACCOUNT: 0000000 100000 CHECK NO CHK DATE TYPE VENDOR	Cash NAME	VOUCHER	INVOICE	INV DATE	PO	CHECK RUN	NET
				INVOICE DTL DESC			
				CHEC	CK	257992 TOTAL:	955.00
257993 06/22/2018 PRTD 2098 Invoice: 61654/CLEVE16	JACKSON DIEKEN & ASS		61654/CLEVE16	06/05/2018 ADDITIONAL DRONE IN		2679 06/22/18 ICE PREMIUM	134.00
				CHEC	CK	257993 TOTAL:	134.00
257994 06/22/2018 PRTD 7877 Invoice: 6/12/18	JANICE LIU		6/12/18	06/12/2018 ASIAN HIGHLANDS OPE		2684 06/22/18 PERFORMER	50.00
				CHEC	CK	257994 TOTAL:	50.00
257995 06/22/2018 PRTD 7627 Invoice: 7/26/18	JOHN KING MUSIC, LLC		7/26/18	05/11/2018 EDGEWATER LIVE PERF		2410 06/22/18 R	4,000.00
				CHEC	CK	257995 TOTAL:	4,000.00
257996 06/22/2018 PRTD 483 Invoice: 4246406	JOSHEN PAPER & PACKA		4246406	06/06/2018 PAPER PRODUCTS-BID		2294 06/22/18	787.30
Invoice: 4249385			4249385	06/11/2018 PAPER PRODUCTS/TRAS		3305 06/22/18 I LINERS BID 6287	51.70
Invoice: 4246314			4246314	06/06/2018 PAPER PRODUCTS/TRAS		2410 06/22/18 N LINERS BID 6287	220.00
Invoice: 4246314*			4246314*	06/06/2018 PAPER PRODUCTS/TRAS	SH CAN	06/22/18 N LINERS NON BID	88.70
Invoice: 4250238			4250238	06/12/2018 PAPER PRODUCTS/TRAS	SH CAN	06/22/18 N LINERS	-88.70
Invoice: 4253556			4253556	06/18/2018 PAPER PRODUCTS/TRAS		L105 06/22/18 I LINERS BID 6287	220.00
Invoice: 4254226			4254226	06/18/2018 PAPER PRODUCTS/TRAS		0951 06/22/18 I LINERS NON BID	248.25
Invoice: 4254247			4254247	06/19/2018 PAPER PRODUCTS/TRAS		0951 06/22/18 I LINERS BID 6287	216.75
Invoice: 4254247*			4254247*	06/19/2018 PAPER PRODUCTS/TRAS		3305 06/22/18 N LINERS BID 6287	22.00
Invoice: 4254645			4254645	06/19/2018 PAPER PRODUCTS/TRAS		1252 06/22/18 N LINERS BID 6287	360.00
			4254731	06/19/2018	20182	2559 06/22/18	49.00



 06/22/2018 12:55
 Cleveland Metroparks
 P 27

 ask
 A/P CASH DISBURSEMENTS
 apcshdsb

CASH ACCOUNT: 0000000 10 CHECK NO CHK DATE TYPE V	0000 Cash ENDOR NAME	VOUCHER	INVOICE	INV DATE PO CHECK RUN NET
				INVOICE DTL DESC
Invoice: 4254731				PAPER PRODUCTS/TRASH CAN LINERS BID 6287
Invoice: 4254933			4254933	06/19/2018 20182687 06/22/18 66.00 PAPER PRODUCTS/TRASH CAN LINERS BID 6287
				CHECK 257996 TOTAL: 2,241.00
257997 06/22/2018 PRTD Invoice: 6/1/18	486 JWS WHOLESALE BAIT,		6/1/18	06/01/2018 20181625 06/22/18 151.30 HLBH BAIT FOR RESALE
Invoice: 6/6/18			6/6/18	06/06/2018 20181625 06/22/18 171.90 HLBH BAIT FOR RESALE
Invoice: 6/13/18			6/13/18	06/13/2018 20181625 06/22/18 146.90 HLBH BAIT FOR RESALE
				CHECK 257997 TOTAL: 470.10
257998 06/22/2018 PRTD Invoice: 14150321	2149 PING		14150321	04/09/2018 20182667 06/22/18 113.51 MDSE FOR RESALE
Invoice: 14176759			14176759	04/25/2018 20182668 06/22/18 169.56 MDSE FOR RESALE
Invoice: 14250843			14250843	06/11/2018 20182588 06/22/18 581.40 MDSE FOR RESALE
Invoice: 14255800			14255800	06/13/2018 20182489 06/22/18 192.36 MDSE FOR RESALE
				CHECK 257998 TOTAL: 1,056.83
257999 06/22/2018 PRTD Invoice: 6397222	2168 KIMBALL MIDWEST		6397222	06/06/2018 20181218 06/22/18 470.55 NUTS AND BOLTS
				CHECK 257999 TOTAL: 470.55
258000 06/22/2018 PRTD Invoice: 159198	2176 KLYN NURSERIES, INC		159198	04/30/2018 20181793 06/22/18 8,480.00 LAKEFRONT PLANT MATERIALS
				CHECK 258000 TOTAL: 8,480.00
258001 06/22/2018 PRTD Invoice: C00713448	504 KURTZ BROS., INC.		C00713448	05/24/2018 20171940 06/22/18 416.90 TOPSOIL-BID 6274



 06/22/2018 12:55
 Cleveland Metroparks
 P 28

 ask
 A/P CASH DISBURSEMENTS
 apcshdsb

CASH ACCOUNT: 0000000 100000 CHECK NO CHK DATE TYPE VENDOR NA	Cash	VOUCHER	TNVOTCE	INV DATE	PO	CHECK RUN	NET
CHECK NO CINC BITT TITT VENDOR N		VOOCILLIC	11110101	INVOICE DTL DESC	10	CHIECK ROW	N21
				CHEC	258	001 TOTAL:	416.90
258002 06/22/2018 PRTD 532 L Invoice: 86114	'NIQUE RENTAL COMPA		86114	06/14/2018 EDGEWATER LIVE LINE			266.50
				CHEC	2K 258	002 TOTAL:	266.50
258003 06/22/2018 PRTD 2194 LA Invoice: 5/18/18	A PRENSA PUBLICATIO		5/18/18	05/18/2018 ADVERTISING SS#6322		06/22/18	300.00
				CHEC	K 258	003 TOTAL:	300.00
258004 06/22/2018 PRTD 2217 LA Invoice: 109192817	AMAR COMPANIES		109192817	06/01/2018 ADVERTISING SS#6322		06/22/18	5,325.00
Invoice: 109137039			109137039	05/14/2018 ADVERTISING SS#6322		06/22/18	12,730.00
Invoice: 109164550			109164550	05/20/2018 ADVERTISING SS#6322		06/22/18	6,050.00
Invoice: 109170209			109170209	05/28/2018 ADVERTISING SS#6322		06/22/18	4,255.00
Invoice: 109173602			109173602	05/28/2018 ADVERTISING SS#6322		06/22/18	26,667.00
				CHEC	K 258	004 TOTAL:	55,027.00
258005 06/22/2018 PRTD 3725 LA Invoice: SIN6211428	ANDS END BUS OUTFIT		SIN6211428	05/08/2018 UNIFORMS BID 6309	20181836	06/22/18	878.27
				CHEC	K 258	005 TOTAL:	878.27
258006 06/22/2018 PRTD 3770 LE Invoice: S2894931.001	EFF ELECTRIC CO., I		S2894931.001	06/05/2018 LIGHT FIXTURES	20182302	06/22/18	3,409.60
Invoice: S2894931.003			S2894931.003	06/05/2018 LIGHT FIXTURES	20182302	06/22/18	1,040.00
				CHEC	K 258	006 TOTAL:	4,449.60
258007 06/22/2018 PRTD 2319 CF Invoice: 20180158	REMATION SERVICE IN		20180158	05/07/2018 ZOO CREMATION SERVI		06/22/18	167.00
			20181077	05/18/2018	20181043	06/22/18	122.00



 06/22/2018 12:55
 Cleveland Metroparks
 P 29

 ask
 A/P CASH DISBURSEMENTS
 apcshdsb

NET	CHECK RUN	PO	INV DATE	INVOICE	VOUCHER	R NAME	ENDOR	ATE TYPE V	CK NO CHK D.
			INVOICE DTL DESC						
		ICES	ZOO CREMATION SERVI					20181077	Invoice:
226.00	1043 06/22/18		05/31/2018 ZOO CREMATION SERVI	20180185				20180185	Invoice:
167.00	1043 06/22/18		06/11/2018 ZOO CREMATION SERVI	20180196				20180196	Invoice:
682.00	258007 TOTAL:	CK	CHEC						
3,425.00	1374 06/22/18 r		05/31/2018 LEGAL FEES-104 E RE	73755	JLIS LLP	4 MCMAHON DEGULIS LLP	3404		58008 06/22 Invoice:
3,425.00	258008 TOTAL:	CK	CHEC						
368.00	1908 06/22/18	2018	06/09/2018 CONCRETE BID 6312	1897595	Y CO	6 MEDINA SUPPLY CO	2336		58009 06/22 Invoice:
368.00	258009 TOTAL:	CK	CHEC						
85.00	1670 06/22/18 FCE		06/18/2018 MICROSCOPE PREVENTI	8800280098	CORPORAT	2 MERRY X-RAY CORPORAT	2342	/2018 PRTD 8800280098	58010 06/22 Invoice:
85.00	258010 TOTAL:	CK	CHEC						
12,084.94	3010 06/22/18 ICATIONS		06/12/2018 HINCKLEY LAKE DAM M	1016195	CR INTERN	9 MICHAEL BAKER INTERN	2349		58011 06/22 Invoice:
12,084.94	258011 TOTAL:	CK	CHEC						
111.00	1102 06/22/18 TH		06/05/2018 CONCESSION SS 6307-	92451	ERY	3 MICHAELS BAKERY	3443		58012 06/22 Invoice:
294.00	1102 06/22/18 INS	20183 -MERW	05/30/2018 CONCESSION SS 6307-	92386				92386	Invoice:
168.00	1102 06/22/18 INS		05/31/2018 CONCESSION SS 6307-	92397				92397	Invoice:
297.50	1102 06/22/18 INS		06/01/2018 CONCESSION SS 6307-	92419				92419	Invoice:
175.00	1102 06/22/18 INS		06/02/2018 CONCESSION SS 6307-	92445				92445	Invoice:
168.00	1102 06/22/18	20183	06/07/2018	92490					



CASH ACCOUNT: 0000000 100000 CHECK NO CHK DATE TYPE VENDOR	Cash NAME	VOUCHER	INVOICE	INV DATE	PO	CHECK RUN	NET
				INVOICE DTL DESC			
				CHEC	CK 2580)12 TOTAL:	1,213.50
258013 06/22/2018 PRTD 592 Invoice: 05-0482644	MODERN BUILDERS SUPP		05-0482644	06/03/2018 STRUCTURAL SCREWS	20181921	06/22/18	1,471.00
				CHEC	2580)13 TOTAL:	1,471.00
258014 06/22/2018 PRTD 597 Invoice: 1031117	MORGAN LINEN		1031117	06/11/2018 TOWELS/LINENS-ENM	20181342	06/22/18	62.95
Invoice: 1030661			1030661	06/11/2018 TOWELS/LINENS-EW BE		06/22/18	118.83
Invoice: 1029080			1029080	06/06/2018 TOWELS/LINENS-MERWI		06/22/18	2,573.10
Invoice: 1021924			1021924	05/23/2018 TOWELS/LINENS-MERWI		06/22/18	886.83
Invoice: 1025502			1025502	05/30/2018 TOWELS/LINENS-MERWI		06/22/18	1,090.86
Invoice: S1027740			S1027740	05/30/2018 TOWELS/LINENS-MERWI		06/22/18	63.17
Invoice: S1034163			S1034163	06/13/2018 TOWELS/LINENS-MERWI		06/22/18	45.58
Invoice: 1032613			1032613	06/13/2018 TOWELS/LINENS-MERWI		06/22/18	1,128.63
Invoice: S1031994			S1031994	06/08/2018 TOWELS/LINENS-EW BE		06/22/18	23.29
Invoice: 1032539			1032539	06/13/2018 TOWELS/LINENS-E 557		06/22/18	77.12
Invoice: 1032440			1032440	06/13/2018 TOWELS/LINENS-SLEER		06/22/18	213.51
Invoice: 1034654			1034654	06/18/2018 TOWELS/LINENS-BIG M		06/22/18	42.50
Invoice: S1035525			S1035525	06/15/2018 TOWLES/LINENS-EBH	20181342	06/22/18	26.33
Invoice: 1034198			1034198	06/18/2018 TOWLES/LINENS-EBH	20181342	06/22/18	133.95



CASH ACCOUNT: 0000000 100000 Cash CHECK NO CHK DATE TYPE VENDOR NAME	VOUCHER INVOICE	INV DATE	PO	CHECK RUN	NET
		INVOICE DTL DESC			
Invoice: 1035965	1035965	06/20/2018 2 TOWELS/LINENS-SLEEPY		06/22/18	394.62
		CHECK	25801	14 TOTAL:	6,881.27
258015 06/22/2018 PRTD 2411 N.A.S. INC Invoice: 5630	5630	06/06/2018 2 LIVE BAIT-E 55TH	0181698 (06/22/18	210.00
Invoice: 4609	4609	05/30/2018 2 LIVE BAIT-E 55TH	0181698 (06/22/18	120.00
Invoice: 4754	4754	06/15/2018 2 LIVE BAIT-EW PIER	0182148	06/22/18	76.80
		CHECK	25801	15 TOTAL:	406.80
258016 06/22/2018 PRTD 2443 NORTHEAST OHIO REG	GIO 1967290002	06/06/2018 SEWER 5/7-6/4/18	(06/22/18	632.59
Invoice: 3340190001	3340190001	06/06/2018 SEWER 5/4-6/5/18	(06/22/18	2,471.31
Invoice: 3366979712	3366979712	06/08/2018 2 SEWER 5/8-6/7/18	0181205	06/22/18	112.47
Invoice: 4551695495	4551695495	06/06/2018 2 SEWER 5/4-6/4/18	0181205 (06/22/18	4.95
Invoice: 4902280001	4902280001	06/01/2018 SEWER 4/27-5/30/18	(06/22/18	757.59
Invoice: 7008060001	7008060001	06/06/2018 2 SEWER 5/4-6/5/18	0181205	06/22/18	57.99
Invoice: 8965380000	8965380000	06/07/2018 2 SEWER 5/7-6/6/18	0181205	06/22/18	278.99
Invoice: 8365160000	8365160000	06/07/2018 2 SEWER 5/7-6/6/18	0181205	06/22/18	482.31
Invoice: 2328255709	2328255709	06/11/2018 2 SEWER 5/10-6/8/18	0181205	06/22/18	632.15
Invoice: 0292950001	0292950001	06/12/2018 2 SEWER 5/10-6/11/18	0181205	06/22/18	67.67
Invoice: 6266780000	6266780000	06/11/2018 2 SEWER 5/8-6/7/18	0181205	06/22/18	148.31



 06/22/2018 12:55
 Cleveland Metroparks
 P 32

 ask
 A/P CASH DISBURSEMENTS
 apcshdsb

CASH ACCOUNT: 0000000 100000 CHECK NO CHK DATE TYPE VENDOR N	Cash NAME VOUCHER	INVOICE	INV DATE	PO	CHECK RUN	NET
			INVOICE DTL DESC			
			СНЕС	CK 2580)16 TOTAL:	5,646.33
258017 06/22/2018 PRTD 2476 N Invoice: 40756	JORTHEAST OHIO REG S	40756	06/14/2018 STREAM SAMPLING	20182187	06/22/18	160.00
			CHEC	CK 2580)17 TOTAL:	160.00
258018 06/22/2018 PRTD 2479 N Invoice: 294817	JORTHERN HASEROT	294817	05/30/2018 CONCESSION SS 6307-		06/22/18	884.34
Invoice: 299853		299853	06/01/2018 CONCESSION SS 6307-		06/22/18	185.98
Invoice: 299216		299216	06/01/2018 CONCESSION SS 6307-		06/22/18	1,138.78
Invoice: 294808		294808	05/30/2018 CONCESSION SS 6307-		06/22/18	1,049.86
Invoice: 293256		293256	05/29/2018 CONCESSION SS 6307-		06/22/18	38.25
Invoice: 299211		299211	06/01/2018 CONCESSION SS 6307-		06/22/18	985.46
Invoice: 292104		292104	05/29/2018 CONCESSION SS 6307-		06/22/18	2,200.95
Invoice: 296814		296814	05/31/2018 CONCESSION SS 6307-			3,254.35
Invoice: 293088		293088	05/29/2018 CONCESSION SS 6307-			1,993.50
Invoice: 290559		290559	05/25/2018 CONCESSION SS 6307-		06/22/18	189.20
Invoice: 288877		288877	05/24/2018 CONCESSION SS 6307-		06/22/18	71.99
Invoice: 288746		288746	05/24/2018 CONCESSION SS 6307-		06/22/18	78.99
Invoice: 286278		286278	05/23/2018 CONCESSION SS 6307-	20181139 -ENM	06/22/18	2,932.85
Invoice: 290574		290574	05/25/2018 CONCESSION SS 6307-		06/22/18	225.48
		284571	05/22/2018	20181139	06/22/18	1,777.39



CASH ACCOUNT: 0000000 100000 Cash CHECK NO CHK DATE TYPE VENDOR NAME	VOUCHER INVO	CE INV DATE	PO (CHECK RUN NET
		INVOICE DTL DESC		
Invoice: 284571		CONCESSION SS 6307	-MERWINS	
Invoice: 256686	25668	6 05/02/2018 CONCESSION SS 6307	20181139 00 -MERWINS	6/22/18 280.12
Invoice: 591121	59112	1 05/25/2018 CONCESSION SS 6307	20181139 00 -E 55TH	6/22/18 77.98
Invoice: 298148	29814	8 06/01/2018 CONCESSION SS 6307	20181139 00 -MERWINS	6/22/18 3,515.67
Invoice: 307008	30700	8 06/06/2018 CONCESSION SS 6307	20181139 00 -EW BEACHHOU	
Invoice: 309090	30909	0 06/08/2018 CONCESSION SS 6307	20181139 00 -MERWINS	6/22/18 3,097.01
Invoice: 305023	30502	3 06/06/2018 CONCESSION SS 6307	20181139 00 -MERWINS	6/22/18 573.12
Invoice: 300145	30014	5 06/01/2018 CONCESSION SS 6307	20181139 00 -MERWINS	6/22/18 29.74
Invoice: 311574	31157	4 06/11/2018 CONCESSION SS 6307	20181139 00 -MERWINS	6/22/18 966.89
Invoice: 307003	30700	3 06/07/2018 CONCESSION SS 6307	20181139 00 -MERWINS	6/22/18 721.78
Invoice: 301204	30120	4 06/03/2018 CONCESSION SS 6307	20181139 00 -MERWINS	6/22/18 909.90
		СНЕ	CK 258018	8 TOTAL: 28,261.97
258019 06/22/2018 PRTD 2479 NORTHERN HASEROT Invoice: 289899	28989	9 05/25/2018 CONCESSION SS 6307	20181139 00 -MERWINS	6/22/18 4,771.97
		СНЕ	CK 258019	9 TOTAL: 4,771.97
258020 06/22/2018 PRTD 2479 BRANDT MEAT COMPANY Invoice: 301203	30120	3 06/04/2018 ENM RESTAURANT SS#	20181139 00 6307	6/22/18 315.86
Invoice: 305022	30502	2 06/06/2018 MERWIN'S WHARF SS#	20181139 00 6307	6/22/18 156.29
Invoice: 307004	30700	4 06/07/2018 ENM RESTAURANT SS#	20181139 00 6307	6/22/18 229.82
Invoice: 307007	30700	7 06/07/2018 EDGEWATER BEACH HO	20181139 00 USE SS#6307	6/22/18 570.00



 06/22/2018 12:55
 Cleveland Metroparks

 ask
 A/P CASH DISBURSEMENTS

 P 34

 apcshdsb

CASH ACCOUNT: 0000000 100 CHECK NO CHK DATE TYPE VE	000 Cash	VOUCHER	INVOICE	INV DAT	E PO		CHECK RUN	NET
				INVOICE DTL DESC				
Invoice: 309362			309362	06/08/20 MERWIN'S WHARF S		81139 (06/22/18	1,694.51
Invoice: 311575			311575	06/11/20 ENM RESTARAUNT S		81139 (06/22/18	335.19
				C	HECK	25802	20 TOTAL:	3,301.67
258021 06/22/2018 PRTD Invoice: 6/7/18	3599 ALLEN MEMORIAL ART	? M	6/7/18	06/07/20 CWC PROGRAM WELT				120.00
				C	HECK	25802	21 TOTAL:	120.00
258022 06/22/2018 PRTD Invoice: PERFORMER 6/	7883 OCA CLEVELAND, INC 17/18		PERFORMER 6/17	/18 06/18/20 DRAGON DANCE PER	18 2018 FORMANO	82685 (CE	06/22/18	400.00
				C	HECK	25802	22 TOTAL:	400.00
258023 06/22/2018 PRTD Invoice: 902740883	2499 OCCUPATIONAL HEALT	Н	902740883	06/13/20 EMPLOYMENT EXPEN				580.00
				d	HECK	25802	23 TOTAL:	580.00
258024 06/22/2018 PRTD Invoice: 2018-CLEM	2501 TREASURER, STATE C	F	2018-CLEM	05/29/20 DAM SAFETY FEE-R			06/22/18	209.04
Invoice: 2018-CLEM*			2018-CLEM*	05/29/20 DAM SAFETY FEES-				1,019.92
				C	HECK	25802	24 TOTAL:	1,228.96
258025 06/22/2018 PRTD Invoice: RR0000008504			RR0000008504	05/24/20 MINI EXCAVTOR RE		82100 (06/22/18	125.00
				C	HECK	25802	25 TOTAL:	125.00
258026 06/22/2018 PRTD Invoice: 6/6/18	2529 TREASURER, STATE C)F	6/6/18	06/06/20 COOPERATIVE PURC				235.00
				C	HECK	25802	26 TOTAL:	235.00
258027 06/22/2018 PRTD Invoice: 3347	2540 OHIO GFOA		3347	06/01/20 MEMBERSHIP-SKULL		82702 (06/22/18	70.00



 06/22/2018 12:55
 Cleveland Metroparks

 ask
 A/P CASH DISBURSEMENTS

 P 35

 apcshdsb

CASH ACCOUNT: 0000000 1000 CHECK NO CHK DATE TYPE VEN		VOUCHER	INVOICE	INV DATE	PO	CHECK RUN	NET
				INVOICE DTL DESC			
Invoice: 3303			3303	06/01/2018 MEMBERSHIP-HUNTER	3 201827	02 06/22/18	70.00
				СНЕ	CK 2	58027 TOTAL:	140.00
258028 06/22/2018 PRTD Invoice: I78349	673 OHIO PRAIRIE NURSERY		I78349	05/07/2018 NATIVE PLANTS BID		50 06/22/18	425.00
				СНЕ	CK 2	58028 TOTAL:	425.00
258029 06/22/2018 PRTD 7 Invoice: ZOO TRIP 5/2/			ZOO TRIP 5/2/18	06/05/2018 BUS VOUCHER PROGRA		40 06/22/18	1,000.00
				СНЕ	CK 2	58029 TOTAL:	1,000.00
258030 06/22/2018 PRTD 2 Invoice: 8963	570 OLD BROOKLYN NEWS		8963	06/08/2018 ADVERTISING SS 632		39 06/22/18	275.00
				СНЕ	CK 2	58030 TOTAL:	275.00
258031 06/22/2018 PRTD 4 Invoice: 203000237	704 OLMSTED ICE		203000237	06/05/2018 ICE FOR RESALE-EBR		56 06/22/18	430.50
Invoice: 2040000251			2040000251	06/06/2018 ICE FOR RESALE-E		56 06/22/18	74.54
Invoice: 2080000265			2080000265	06/01/2018 ICE FOR RESALE-E		56 06/22/18	65.52
Invoice: 221000012			221000012	05/28/2018 ICE FOR RESALE-E		56 06/22/18	190.80
				СНЕ	CK 2	58031 TOTAL:	761.36
258032 06/22/2018 PRTD 5 Invoice: 126758	318 ONSET COMPUTER CORPO		126758	06/13/2018 CONDUCTIVITY DATA		56 06/22/18	3,000.00
				СНЕ	CK 2	58032 TOTAL:	3,000.00
258033 06/22/2018 PRTD Invoice: 293673	689 ONTARIO STONE CORPOR		293673	05/21/2018 AGGREGATE BID 6273		41 06/22/18	82.22
				CHE	CK 2	58033 TOTAL:	82.22



CASH ACCOUNT: 0000000 100000 Cash CHECK NO CHK DATE TYPE VENDOR NAME	VOUCHER	INVOICE	INV DATE	PO	CHECK RUN	NET
			INVOICE DTL DESC			
258034 06/22/2018 PRTD 2591 ORACLE AMERICA, INC Invoice: 6652125		6652125	04/30/2018 PRINTER INSTALL-ENM		06/22/18	118.66
Invoice: 44251736		44251736	05/14/2018 POS-EW BEACHHOUSE	20171806	06/22/18	273.80
			CHEC	к 2580	34 TOTAL:	392.46
258035 06/22/2018 PRTD 2593 ORLANDO BAKING CO Invoice: 180608201017		180608201017	06/08/2018 CONCESSION SS 6307-		06/22/18	31.75
Invoice: 180611201034		180611201034	06/11/2018 CONCESSION SS 6307-		06/22/18	115.40
Invoice: 180609210027		180609210027	06/09/2018 CONCESSION SS 6307-		06/22/18	201.42
Invoice: 180614252034		180614252034	06/14/2018 CONCESSION SS 6307-		06/22/18	86.42
Invoice: 180614299032		180614299032	06/14/2018 CONCESSION SS 6307-		06/22/18	54.10
Invoice: 180614125036		180614125036	06/14/2018 CONCESSION SS 6307-		06/22/18	31.46
Invoice: 180614317039		180614317039	06/14/2018 CONCESSION SS 6307-		06/22/18	31.46
Invoice: 180529201020		180529201020	05/29/2018 CONCESSION SS 6307-	20181131 E 55TH	06/22/18	37.90
			CHEC	к 2580	35 TOTAL:	589.91
258036 06/22/2018 PRTD 7734 OSBORNE MEDINA INC. Invoice: 264189		264189	06/09/2018 PRECAST BLOCKS	20182508	06/22/18	500.00
Invoice: 264188		264188	06/09/2018 PRECAST BLOCKS	20182508	06/22/18	660.00
Invoice: 264187		264187	06/09/2018 PRECAST BLOCKS	20182508	06/22/18	405.00
			CHEC	к 2580	36 TOTAL:	1,565.00
258037 06/22/2018 PRTD 7133 OUTFRONT MEDIA Invoice: 04398204		04398204	05/30/2018 ADVERTISING SS 6322		06/22/18	7,175.00



 06/22/2018 12:55
 Cleveland Metroparks

 ask
 A/P CASH DISBURSEMENTS

 P 37

 apcshdsb

CASH ACCOUNT: 0000000 1	00000 Cash VENDOR NAME	VOUCHER	TNVOTCE	INV DATE	PO	CHECK RUN	NET
CIDER NO CIRC DITE 1111	VIIIDON MILII	VOCCILLIA	11110101	INVOICE DTL DESC	10	CHECK ROW	N21
Invoice: 04411977			04411977	06/01/2018 ADVERTISING SS 6322		06/22/18	3,587.50
				CHEC	K 2580	37 TOTAL:	10,762.50
258038 06/22/2018 PRTD Invoice: 2623	6721 OZONE CLEANERS, LLC		2623	06/15/2018 CLEANING SERVICES	20182736	06/22/18	762.00
				CHEC	K 2580	38 TOTAL:	762.00
258039 06/22/2018 PRTD Invoice: 1151839	4610 PAYMENT EXPRESS INC		1151839	05/31/2018 WALK UP CREDIT CARD			245.00
				CHEC	K 2580	39 TOTAL:	245.00
258040 06/22/2018 PRTD Invoice: 053118	2636 PEARL-BROOKPARK CAR		053118	05/31/2018 CAR WASHING ZOO ADM		06/22/18	15.21
				CHEC	K 2580	040 TOTAL:	15.21
258041 06/22/2018 PRTD Invoice: 499360-00	2637 PECK FOOD SERVICE		499360-00	06/15/2018 CONCESSION SS 6307-		06/22/18	640.86
				CHEC	K 2580	041 TOTAL:	640.86
258042 06/22/2018 PRTD Invoice: 19507	712 PETLABS DIAGNOSTIC L	ı	19507	06/01/2018 LAB FEES	20181168	06/22/18	283.21
				CHEC	K 2580	042 TOTAL:	283.21
258043 06/22/2018 PRTD Invoice: 6/19/18	2650 PETTY CASH		6/19/18	06/19/2018 PURCHASES/REIMBURSE	MENTS	06/22/18	10,794.58
Invoice: 6/20/18			6/20/18	06/20/2018 PURCHASES/REIMBURSE	MENTS	06/22/18	1,178.89
				CHEC	K 2580)43 TOTAL:	11,973.47
258044 06/22/2018 PRTD Invoice: 247191	728 PORTS PETROLEUM CO I	-	247191	06/11/2018 DIESEL COOP 6275	20172106	06/22/18	495.58
Invoice: 243192			243192	05/21/2018 GASOLINE/DIESEL COC		06/22/18	13,099.87



 06/22/2018 12:55
 Cleveland Metroparks
 P 38

 ask
 A/P CASH DISBURSEMENTS
 apcshdsb

CASH ACCOUNT: 0000000 100000 CHECK NO CHK DATE TYPE VENDOR	Cash NAME	VOUCHER	INVOICE	INV DATE	PO	CHECK RUN	NET
				INVOICE DTL DESC			
				CHEC	!K	258044 TOTAL:	13,595.45
258045 06/22/2018 PRTD 2676 Invoice: 223533	PRADCO		223533	05/16/2018 CHIEF RANGER-MASTNA		0781 06/22/18	3,000.00
				CHEC	!K	258045 TOTAL:	3,000.00
258046 06/22/2018 PRTD 2701 Invoice: PERFORMER 8/3/18			PERFORMER 8/3/1	8 04/26/2018 EUCLID BEACH LIVE-J		2192 06/22/18 ESSENGERS	1,325.00
				CHEC	!K	258046 TOTAL:	1,325.00
258047 06/22/2018 PRTD 2709 Invoice: 0398012346	PROFORMA		0398012346	06/11/2018 LANYARDS FOR ZOO KE		2301 06/22/18	19,720.00
				CHEC	!K	258047 TOTAL:	19,720.00
258048 06/22/2018 PRTD 748 Invoice: 59343	QUADSTAR DIGITAL GUI		59343	05/31/2018 APPLE MACBOOK PRO	2018	2397 06/22/18	1,878.00
				CHEC	!K	258048 TOTAL:	1,878.00
258049 06/22/2018 PRTD 749 Invoice: 52492	QUALITY CONTROL INSP		52492	05/27/2018 VALLEY PARKWAY CONN		0323 06/22/18 R TRAIL	690.00
				CHEC	!K	258049 TOTAL:	690.00
258050 06/22/2018 PRTD 763 Invoice: 54354	READY FIELD SOLUTION		54354	05/29/2018 MULCH BLOWING-SHAWN		1433 06/22/18	1,235.00
				CHEC	!K	258050 TOTAL:	1,235.00
258051 06/22/2018 PRTD 2766 Invoice: GL147863	RELIANCE STANDARD LI		GL147863	06/21/2018 BASIC LIFE & AD&D-J		1498 06/22/18 2018	1,267.25
Invoice: LTD105314			LTD105314	06/21/2018 LONG TERM DISABILIT		1499 06/22/18 NE 2018	1,491.99
Invoice: JUNE PAY DEDUCTS			JUNE PAY DEDUCT:	S 06/21/2018 SUPPLEMENTAL LIFE		06/22/18	5,775.36
				CHEC	!K	258051 TOTAL:	8,534.60



 06/22/2018 12:55
 Cleveland Metroparks
 P 39

 ask
 A/P CASH DISBURSEMENTS
 apcshdsb

CASH ACCOUNT: 0000000 100000 CHECK NO CHK DATE TYPE VENDOR N	Cash AME VO	OUCHER	INVOICE	INV	DATE	PO	CHECK RUN	NET
				INVOICE DTL D	ESC			
258052 06/22/2018 PRTD 2767 R Invoice: 1122653442	EMINGER CO., LPA		1122653442	05/29 LEGAL FEES-RA			06/22/18	379.50
Invoice: 1122653436			1122653436	06/05 LEGAL FEES-GO		20181377	06/22/18	2,304.50
					CHEC	K 258	052 TOTAL:	2,684.00
258053 06/22/2018 PRTD 2774 R Invoice: 0224-007706222	EPUBLIC SERVICES #2		0224-007706222	05/15 TRASH HAULING			06/22/18	557.63
					CHEC	K 258	053 TOTAL:	557.63
258054 06/22/2018 PRTD 6860 R Invoice: 60350270	IDDELL/ALL AMERICAN		60350270	06/13 UNIFORMS BID		20181935	06/22/18	139.92
Invoice: 60347938			60347938	05/21 UNIFORMS BID		20182696	06/22/18	182.88
					CHEC	K 258	054 TOTAL:	322.80
258055 06/22/2018 PRTD 7821 R Invoice: PERFORMER 6/23/18	ON GERO		PERFORMER 6/23/2	L8 06/14 E 55TH CONCER		20182654	06/22/18	450.00
					CHEC	K 258	055 TOTAL:	450.00
258056 06/22/2018 PRTD 7821 R Invoice: PERFORMER 7/21/18	ON GERO		PERFORMER 7/21/1	18 06/14 E 55TH CONCER		20182655	06/22/18	450.00
					CHEC	K 258	056 TOTAL:	450.00
258057 06/22/2018 PRTD 6311 S Invoice: 767079	ANSON COMPANY		767079	06/07 CONCESSION SS			06/22/18 HOUSE	39.50
Invoice: 767483			767483	06/08 CONCESSION SS			06/22/18	95.50
Invoice: 767804			767804	06/08 CONCESSION SS			06/22/18	36.00
Invoice: 764848			764848	06/02 CONCESSION SS			06/22/18	58.00
Invoice: 765801			765801	06/05 CONCESSION SS			06/22/18	351.00



06/22/2018 12:55 | Cleveland Metroparks | P 40 | ask | A/P CASH DISBURSEMENTS | apcshdsb

CASH ACCOUNT: 0000000 100000 Cash CHECK NO CHK DATE TYPE VENDOR NAME	VOUCHER INVOICE	INV DATE PO	CHECK RUN	NET
		INVOICE DTL DESC		
Invoice: 767492	767492	06/08/2018 2018 CONCESSION SS 6307-MERW		1,163.50
Invoice: 768126	768126	06/09/2018 2018 CONCESSION SS 6307-MERW		86.00
Invoice: 765236	765236	06/04/2018 2018 CONCESSION SS 6307-ENM	1160 06/22/18	183.25
Invoice: 766787	766787	06/07/2018 2018 CONCESSION SS 6307-ENM	1160 06/22/18	136.00
Invoice: 742654	742654	04/12/2018 2018 CONCESSION SS 6307-MERW		12.50
Invoice: 761880	761880	05/26/2018 2018 CONCESSION SS 6307-MERW		121.00
Invoice: 761296	761296	05/25/2018 2018 CONCESSION SS 6307-MERW		842.50
Invoice: 759632	759632	05/22/2018 2018 CONCESSION SS 6307-MERW		551.50
Invoice: 761745	761745	06/01/2018 2018 CONCESSION SS 6307-MERW		49.00
Invoice: 763734	763734	05/31/2018 2018 CONCESSION SS 6307-MERW		16.00
Invoice: 763299	763299	05/30/2018 2018 CONCESSION SS 6307-MERW	1160 06/22/18 INS	24.00
Invoice: 762979	762979	05/30/2018 2018 CONCESSION SS 6307-MERW		358.50
Invoice: 765234	765234	06/04/2018 2018 CONCESSION SS 6307-E 55		74.25
Invoice: 764268	764268	06/01/2018 2018 CONCESSION SS 6307-E 55		178.50
Invoice: 764115	764115	05/31/2018 2018 CONCESSION SS 6307-E 55		18.00
Invoice: 762837	762837	05/30/2018 2018 CONCESSION SS 6307-E 55		65.00
Invoice: 763478	763478	05/31/2018 2018 CONCESSION SS 6307-EW BI		191.00
	758164	05/18/2018 2018	1160 06/22/18	117.00



 06/22/2018 12:55
 Cleveland Metroparks
 P 41

 ask
 A/P CASH DISBURSEMENTS
 apcshdsb

	NET
INVOICE DTL DESC	
CONCESSION SS 6307-E 55TH	
761286 05/25/2018 20181160 06/22/18 CONCESSION SS 6307-E 55TH	227.25
762386 05/29/2018 20181160 06/22/18 CONCESSION SS 6307-ENM	236.75
CHECK 258057 TOTAL: 5	5,231.50
Y 764269 06/01/2018 20181160 06/22/18 1 CONCESSION SS 6307-MERWINS	1,733.50
CHECK 258058 TOTAL: 1	1,733.50
COMMUNI MET060118 06/01/2018 20181484 06/22/18 ADVERTISING SS 6322	800.00
CHECK 258059 TOTAL:	800.00
INC 0000237547 05/23/2018 20181883 06/22/18 PRINTING SERVICES	49.28
0000237546 05/23/2018 20181883 06/22/18 PRINTING SERVICES	104.71
CHECK 258060 TOTAL:	153.99
RINDING 821949 06/06/2018 20181082 06/22/18 KNIFE SERVICES-E 55TH	23.00
823934 06/12/2018 20181082 06/22/18 KNIFE SERVICES-MERWINS	38.50
822024 06/06/2018 20181082 06/22/18 KNIFE SERVICES-EW BEACHHOUSE	18.00
821053 06/05/2018 20181082 06/22/18 KNIFE SERVICES-MERWINS	36.00
815329 05/17/2018 20181082 06/22/18 KNIFE SERVICES-ENM	24.00
818718 05/31/2018 20181082 06/22/18 KNIFE SERVICES-ENM	24.00



 06/22/2018 12:55
 Cleveland Metroparks
 P 42

 ask
 A/P CASH DISBURSEMENTS
 apcshdsb

CASH ACCOUNT: 0000000 100000 CHECK NO CHK DATE TYPE VENDOR NAME	Cash VOUCHER	INVOICE	INV DATE	PO	CHECK RUN	NET
			INVOICE DTL DESC			
			CHEC	K 25806	61 TOTAL:	163.50
258062 06/22/2018 PRTD 834 SHER Invoice: 9085-3	WIN WILLIAMS	9085-3	06/11/2018 TRAFFIC PAINT	20182023 (06/22/18	560.00
Invoice: 0873-2		0873-2	06/18/2018 TRAFFIC PAINT	20182023 (06/22/18	56.00
			CHEC	K 25806	62 TOTAL:	616.00
258063 06/22/2018 PRTD 7826 SIMP Invoice: PERFORMER 6/23/18	LE STATE RECORDS	PERFORMER 6/23/	18 06/13/2018 JAMES EMMET BAND-ME			300.00
			CHEC	K 25806	63 TOTAL:	300.00
258064 06/22/2018 PRTD 2877 SITE Invoice: 86389991	ONE LANDSCAPE SU	86389991	06/11/2018 FUNGICIDE BID 6315	20182316 (06/22/18	1,020.00
			CHEC	K 25806	64 TOTAL:	1,020.00
258065 06/22/2018 PRTD 4606 SMAR Invoice: 2018-70845	T BUSINESS	2018-70845	04/01/2018 ADVERTISING SS 6322		06/22/18	2,000.00
Invoice: 2018-70837		2018-70837	04/01/2018 ADVERTISING SS 6322		06/22/18	1,550.00
			CHEC	K 25806	65 TOTAL:	3,550.00
258066 06/22/2018 PRTD 2899 SOUN Invoice: 210433	D (A VCA COMPANY	210433	06/01/2018 2018 EXTENDED WARRA			222.92
			CHEC	K 25806	66 TOTAL:	222.92
258067 06/22/2018 PRTD 868 SOUT: Invoice: 6414	HWEST SWEEPING	6414	06/04/2018 PARKING LOT SWEEPING			3,407.00
			CHEC	K 25806	67 TOTAL:	3,407.00
258068 06/22/2018 PRTD 870 SPEC Invoice: 6/19/18	IAL PURCHASE ACC	6/19/18	06/19/2018 SPECIAL PURCHASES	(06/22/18	2,951.00
Invoice: 6/20/18		6/20/18	06/20/2018 SPECIAL PURCHASES	(06/22/18	235.00



CASH ACCOUNT: 0000000 100000 CHECK NO CHK DATE TYPE VENDOR	Cash R NAME	VOUCHER	INVOICE	INV DATE	PO	CHECK RUN	NET
				INVOICE DTL DESC			
				CHEC	CK 258	3068 TOTAL:	3,186.00
258069 06/22/2018 PRTD 5352 Invoice: 15166	2 SPYGLASS GROUP, LLC		15166	05/31/2018 TELECOMMUNICATIONS		4 06/22/18	1,320.30
				CHEC	CK 258	3069 TOTAL:	1,320.30
258070 06/22/2018 PRTD 2937 Invoice: 71663	7 ST. VINCENT CHARITY		71663	06/04/2018 HEP B VACCINATIONS	2018130	1 06/22/18	86.00
Invoice: 71729			71729	06/04/2018 HEP B VACCINATIONS	20181303	1 06/22/18	86.00
				CHEC	CK 258	3070 TOTAL:	172.00
258071 06/22/2018 PRTD 2956 Invoice: 1008258055	5 STERICYCLE, INC		1008258055	05/01/2018 BIO HAZARD WASTE PI		4 06/22/18	6,130.90
				CHEC	CK 258	3071 TOTAL:	6,130.90
258072 06/22/2018 PRTD 2967 Invoice: 7/28/18	7 CHRIS STOVICEK		7/28/18	06/12/2018 E.55TH MARINA PERFO		0 06/22/18	550.00
				CHEC	2K 258	3072 TOTAL:	550.00
258073 06/22/2018 PRTD 899 Invoice: LAND ACQUISITION	S SURETY TITLE AGENCY,		LAND ACQUISITION	N 06/19/2018 RISER FOODS COMPANY		7 06/22/18	5,000.00
				CHEC	2K 258	3073 TOTAL:	5,000.00
258074 06/22/2018 PRTD 900 Invoice: 01-204188) SYLVESTER TRUCK & TI	:	01-204188	03/19/2018 TIRES	20181503	3 06/22/18	2,583.20
Invoice: 02-247398			02-247398	05/11/2018 TIRES BID 6317	20181454	4 06/22/18	389.00
Invoice: 02-247010			02-247010	03/12/2018 TIRES BID 6317	20181454	4 06/22/18	485.68
				CHEC	CK 258	3074 TOTAL:	3,457.88
258075 06/22/2018 PRTD 3002 Invoice: 115961842	2 SYSCO FOOD SERVICES		115961842	06/09/2018 CONCESSION COOP 627			67.95
			115945538	05/31/2018	20182220	0 06/22/18	449.25



 06/22/2018 12:55
 Cleveland Metroparks

 ask
 A/P CASH DISBURSEMENTS

 P 44

 apcshdsb

NET	CHECK RUN	E PO	INV DATE	INVOICE		SH ACCOUNT: 0000000 10 K NO CHK DATE TYPE V
			INVOICE DTL DESC			
	WATER PIER	6279-EDGE	CONCESSION COOP 62			Invoice: 115945538
20.88	.94 06/22/18		05/31/2018 EDGEWATER PIER-NON	115945538*		Invoice: 115945538*
124.98	220 06/22/18 LWAY		06/09/2018 CONCESSION COOP 62	115961841		Invoice: 115961841
45.63	045 06/22/18 EE		06/15/2018 CONCESSION COOP 62	115971121		Invoice: 115971121
824.77	260 06/22/18 JINS		05/30/2018 CONCESSION COOP 62	115943713		Invoice: 115943713
2,040.98	260 06/22/18 JINS		05/25/2018 CONCESSION COOP 62	115937409		Invoice: 115937409
4,171.62	260 06/22/18 JINS		06/01/2018 CONCESSION CCOP 62	115950190		Invoice: 115950190
180.16	.28 06/22/18 -MERWINS		06/01/2018 CLEANING SUPPLIES	115950190*		Invoice: 115950190*
-11.46	260 06/22/18 JINS		02/21/2018 CONCESSION COOP 62	115772384*		Invoice: 115772384*
-19.11	260 06/22/18 JINS		05/26/2018 CONCESSION COOP 62	115938425		Invoice: 115938425
57.80	260 06/22/18 VINS		05/03/2018 CONCESSION COOP 62	115898776		Invoice: 115898776
4,043.45	260 06/22/18 VINS		06/08/2018 CONCESSION COOP 62	115961523		Invoice: 115961523
300.45	.28 06/22/18 -MERWINS		06/08/2018 CLEANING SUPPLIES	115961523*		Invoice: 115961523*
350.05	045 06/22/18 EE		06/19/2018 CONCESSION COOP 62	115976395		Invoice: 115976395
12,647.40	58075 TOTAL:	HECK 2!	CHE			
13,500.00	518 06/22/18 I CONSULTANT		06/20/2018 AFRICA GREAT APES	6/25/18	7002 DR. TAMARA LYNN BETT	58076 06/22/2018 PRTD Invoice: 6/25/18
13,500.00	58076 TOTAL:	HECK 2!	CHE			



 06/22/2018 12:55
 Cleveland Metroparks
 P 45

 ask
 A/P CASH DISBURSEMENTS
 apcshdsb

CASH ACCOUNT: 0000000 100000 CHECK NO CHK DATE TYPE VENDOR	Cash NAME	VOUCHER	INVOICE	INV DATE	PO	CHECK RUN	NET
				INVOICE DTL DESC			
258077 06/22/2018 PRTD 773 Invoice: INV983206	RESIDEX LLC		INV983206	06/19/201 HERBICIDE BID 631	8 20182672 5	06/22/18	130.00
Invoice: INV962162			INV962162	05/04/201 HERBICIDE BID 631	8 20182258 5	06/22/18	285.00
				СН	ECK 258	077 TOTAL:	415.00
258078 06/22/2018 PRTD 3266 Invoice: 070-1148028	GOODYEAR TIRE & RUBB		070-1148028	06/14/201 TIRE BID 6317	8 20181509	06/22/18	870.40
				СН	ECK 258	078 TOTAL:	870.40
258079 06/22/2018 PRTD 3427 Invoice: 2005-177	THE TALKING STORYBOO		2005-177	03/16/201 ZOO KEYS	8 20160626	06/22/18	30,350.00
				СН	ECK 258	079 TOTAL:	30,350.00
258080 06/22/2018 PRTD 936 Invoice: 0192832-IN	THREE-Z-INC		0192832-IN	05/23/201 MULCH BID 6274	8 20172897	06/22/18	188.70
Invoice: 0195773-IN			0195773-IN	06/18/201 MULCH BID 6274	8 20182162	06/22/18	1,226.55
				СН	ECK 258	080 TOTAL:	1,415.25
258081 06/22/2018 PRTD 937 Invoice: PERFORMER 6/23-6			PERFORMER 6/23-	6/24 06/18/201 KIDS DAYS	8 20182677	06/22/18	3,750.00
				СН	ECK 258	081 TOTAL:	3,750.00
258082 06/22/2018 PRTD 3061 Invoice: 01042-228116802-			01042-228116802	-2001 06/14/201 CABLE/INTERNET-ME		06/22/18	287.01
Invoice: 01042-228116802-	2001		01042-228116802	-2001 06/14/201 CABLE/INTERNET-ME		06/22/18	35.52
				СН	ECK 258	082 TOTAL:	322.53
258083 06/22/2018 PRTD 3091 Invoice: 22405	TRIMARK SS KEMP - CL		22405	05/30/201 SMALLWARES-E 55TH	8 20181237	06/22/18	324.15
Invoice: 22672			22672	05/31/201 SMALLWARES-EW BEA	8 20181237 CHHOUSE	06/22/18	4,126.91



 06/22/2018 12:55
 Cleveland Metroparks
 P 46

 ask
 A/P CASH DISBURSEMENTS
 apcshdsb

CASH ACCOUNT: 0000000 100000 Cash CHECK NO CHK DATE TYPE VENDOR NAME	VOUCHER INVOICE	INV DATE PO CHECK RUN	NET
		INVOICE DTL DESC	
Invoice: 22945	22945	06/04/2018 20181237 06/22/18 SMALLWARES-ENM	130.74
Invoice: 22867	22867	06/04/2018 20181237 06/22/18 SMALLWARES-E 55TH	489.61
Invoice: 22946	22946	06/04/2018 20181237 06/22/18 SMALLWARES-ENM	1,052.50
Invoice: 24021	24021	06/07/2018 20181237 06/22/18 SMALLWARES-E 55TH	548.99
Invoice: 24299	24299	06/08/2018 20181237 06/22/18 SMALLWARES-EW BEACHHOUSE	300.18
Invoice: 25356	25356	06/13/2018 20181237 06/22/18 SMALLWARES-MERWINS	86.04
Invoice: 25323	25323	06/13/2018 20181237 06/22/18 SMALLWARES-E 55TH	68.17
Invoice: 25324	25324	06/13/2018 20181237 06/22/18 SMALLWARES-E 55TH	180.24
Invoice: 25996	25996	06/14/2018 20181237 06/22/18 SMALLWARES-E 55TH	691.50
Invoice: 25667	25667	06/14/2018 20181237 06/22/18 SMALLWARES-ENM	983.36
		CHECK 258083 TOTAL:	8,982.39
258084 06/22/2018 PRTD 3100 TRUST FOR PUBLIC LAN Invoice: 3437	3437	05/30/2018 20182341 06/22/18 GIS DATA ANALYSIS	30,000.00
		CHECK 258084 TOTAL:	30,000.00
258085 06/22/2018 PRTD 5665 UNITED RENTALS (NORT Invoice: 157337332-001	157337332-001	05/18/2018 20173271 06/22/18 TOILET RENTAL BID 6076-LEDGE LAKE	180.00
Invoice: 157337273-001	157337273-001	05/18/2018 20173271 06/22/18 TOILET RENTAL BID 6076-BOAT RAMP	70.00
Invoice: 152088470-010	152088470-010	06/04/2018 20173347 06/22/18 TOILET RENTAL BID 6076-WILDWOOD	110.00
Invoice: 152088511-009	152088511-009	06/02/2018 20173347 06/22/18 TOILET RENTAL BID 6076-KELLY PICNIC AREA	110.00
	156791188-002	05/30/2018 20173347 06/22/18	110.00



 06/22/2018 12:55
 Cleveland Metroparks

 ask
 A/P CASH DISBURSEMENTS

 P 47

 apcshdsb

CASH ACCOUNT: 0000000 100000 Cash CHECK NO CHK DATE TYPE VENDOR NAME	VOUCHER	INVOICE	INV DATE	PO	CHECK RUN	NET
			INVOICE DTL DESC			
Invoice: 156791188-002			TOILET RENTAL BID 6	076-GREEN	RD	
Invoice: 152088422-010		152088422-010	06/02/2018 TOILET RENTAL BID 6			70.00
Invoice: 156789609-002		156789609-002	05/30/2018 TOILET RENTAL BID 6			500.00
Invoice: 157701629-001		157701629-001	05/31/2018 TOILET RENTAL BID 6			300.00
Invoice: 157018494-002		157018494-002	06/06/2018 TOILET RENTAL BID 6			110.00
Invoice: 157245613-001		157245613-001	06/06/2018 TOILET RENTAL BID 6			432.00
Invoice: 154900630-004		154900630-004	05/23/2018 TOILET RENTAL BID 6		06/22/18	110.00
Invoice: 155495440-003		155495440-003	05/16/2018 TOILET RENTAL BID 6		06/22/18	110.00
Invoice: 156288994-003		156288994-003	06/12/2018 TOILET RENTAL BID 6			180.00
Invoice: 156288962-003		156288962-003	06/12/2018 TOILET RENTAL BID 6			70.00
Invoice: 152088432-009		152088432-009	06/11/2018 TOILET RENTAL BID 6			110.00
Invoice: 152088414-009		152088414-009	06/11/2018 TOILET RENTAL BID 6			70.00
Invoice: 152088319-009		152088319-009	06/11/2018 TOILET RENTAL BID 6			110.00
Invoice: 153231228-010		153231228-010	06/09/2018 TOILET RENTAL BID 6			110.00
Invoice: 156070638-003		156070638-003	06/05/2018 TOILET RENTAL BID 6			140.00
Invoice: 157943839-001		157943839-001	06/05/2018 TRAILER RENTAL BID		06/22/18	300.00
			CHEC	2580	85 TOTAL:	3,302.00



 06/22/2018 12:55
 Cleveland Metroparks
 P 48

 ask
 A/P CASH DISBURSEMENTS
 apcshdsb

CASH ACCOUNT: 0000000 100000 CHECK NO CHK DATE TYPE VENDOR	Cash NAME	VOUCHER	INVOICE	INV DATE	PO	CHECK RUN	NET
				INVOICE DTL DESC			
258086 06/22/2018 PRTD 3141 Invoice: 63723	UNIVERSAL NORTH INC		63723	06/12/2018 T SHIRTS	20182342	06/22/18	2,629.92
				CHEC	CK 2580	86 TOTAL:	2,629.92
258087 06/22/2018 PRTD 7683 Invoice: DCRU-LA-2141-01	UNIVERSITY HOSPITALS		DCRU-LA-2141-01	06/11/2018 GREEN SPACE STUDY 1			454.00
				CHEC	CK 2580	87 TOTAL:	454.00
258088 06/22/2018 PRTD 977 Invoice: 102912006	UTZ QUALITY FOODS, I		102912006	06/14/2018 CONCESSION SS 6307-		06/22/18	85.80
				CHEC	CK 2580	88 TOTAL:	85.80
258089 06/22/2018 PRTD 3171 Invoice: 18134	VAN AUKEN AKINS ARCH		18134	04/29/2018 SNOW LEOPARDS/RED E		06/22/18	20,501.17
				CHEC	CK 2580	89 TOTAL:	20,501.17
258090 06/22/2018 PRTD 3177 Invoice: 986119795-00001	VERIZON WIRELESS		986119795-00001	05/23/2018 TELEPHONE 4/24-5/23		06/22/18	10,106.14
Invoice: 986119795-00001			986119795-00001	05/23/2018 IPHONES/IPADS	20181194	06/22/18	3,202.88
				CHEC	CK 2580	90 TOTAL:	13,309.02
258091 06/22/2018 PRTD 3186 Invoice: 1610342	VIAMEDIA, INC.		1610342	05/30/2018 ADVERTISING SS 6322		06/22/18	468.00
Invoice: 1632182			1632182	06/05/2018 ADVERTISING SS 6322		06/22/18	2,000.00
				CHEC	CK 2580	91 TOTAL:	2,468.00
258092 06/22/2018 PRTD 7571 Invoice: 4/27/18	VOICEITRADIO CORP		4/27/18	04/27/2018 ADVERTISING SS 6322		06/22/18	850.00
				CHEC	CK 2580	92 TOTAL:	850.00
258093 06/22/2018 PRTD 3197 Invoice: 9816584727	GRAINGER		9816584727	06/12/2018 JANITORIAL SUPPLIES			1,286.45



 06/22/2018 12:55
 Cleveland Metroparks
 P 49

 ask
 A/P CASH DISBURSEMENTS
 apcshdsb

CASH ACCOUNT: 0000000 100		11011011111	T1110 T GT	T.W. D.M.	70	CHECK DIRI	
CHECK NO CHK DATE TYPE VE	ENDOR NAME	VOUCHER	INVOICE	INV DATE INVOICE DTL DESC	PO	CHECK RUN	NET
				CHEC	K 258	093 TOTAL:	1,286.45
258094 06/22/2018 PRTD Invoice: I-133206	3204 WARNER/CHAPPELL PROD		I-133206	10/27/2016 ADVERTISING SS 6245		06/22/18	1,000.00
				CHEC	K 258	094 TOTAL:	1,000.00
258095 06/22/2018 PRTD Invoice: 01CLEME04-3	1006 WAVERLY PARTNERS, LL		01CLEME04-3	06/04/2018 HEAD OF VET PROGRAM			12,168.00
				CHEC	K 258	095 TOTAL:	12,168.00
258096 06/22/2018 PRTD Invoice: 384631-2	3236 WEWS		384631-2	05/27/2018 ADVERTISING SS 6322		06/22/18	3,005.00
Invoice: 399654-2			399654-2	05/31/2018 ADVERTISING SS 6322		06/22/18	3,325.00
				CHEC	K 258	096 TOTAL:	6,330.00
258097 06/22/2018 PRTD Invoice: 6137095	3830 WINZER USA		6137095	06/06/2018 MISC. HARDWARE	20181221	06/22/18	383.70
Invoice: 6110463			6110463	04/30/2018 MISC. HARDWARE	20181221	06/22/18	456.90
				CHEC	К 258	097 TOTAL:	840.60
258098 06/22/2018 PRTD Invoice: 594213-1	3270 WJW		594213-1	05/27/2018 ADVERTISING SS 6322		06/22/18	4,950.00
Invoice: 594196-2			594196-2	05/27/2018 ADVERTISING SS 6322		06/22/18	6,950.00
Invoice: 670605-1			670605-1	05/27/2018 ADVERTISING SS 6322		06/22/18	3,437.00
Invoice: 631809-3			631809-3	05/27/2018 ADVERTISING SS 6322		06/22/18	3,956.95
				CHEC	K 258	098 TOTAL:	19,293.95
258099 06/22/2018 PRTD Invoice: 1564663-1	1033 WKYC		1564663-1	05/27/2018 ADVERTISING SS 6322		06/22/18	5,771.50



*** GRAND TOTAL *** 1,023,128.99

06/22/2018 12:55 ask Cleveland Metroparks
A/P CASH DISBURSEMENTS

P 50 apcshdsb

CASH ACCOUNT: 0000000 100000 Cash CHECK NO CHK DATE TYPE VENDOR NAME	VOUCHER INVOICE		INV DATE	PO	CHECK RUN	NET
		INVOICE	E DTL DESC			
			CHE	CK	258099 TOTAL:	5,771.50
258100 06/22/2018 PRTD 3278 WOIO.COM Invoice: 1932217-1	1932217-1	ADVERTI	05/27/2018 ISING SS 6322		81541 06/22/18	871.25
			CHEC	CK	258100 TOTAL:	871.25
258101 06/22/2018 PRTD 3278 WOIO Invoice: 1922306-2	1922306-2	ADVERTI	05/27/2018 ISING SS 632		81541 06/22/18	3,748.50
			CHEC	CK	258101 TOTAL:	3,748.50
258102 06/22/2018 PRTD 3513 YOUR TEEN INC. Invoice: 2526	2526	ADVERTI	06/06/2018 ISING SS 6322		81542 06/22/18	400.00
			CHEC	CK	258102 TOTAL:	400.00
	NUMBER OF CHECKS	213	*** CASI	H AC	COUNT TOTAL ***	1,023,128.99
		C	COUNT		AMOUNT	
	TOTAL PRINTED CHE	ECKS	213 1	,023	,128.99	



06/29/2018 08:33 | Cleveland Metroparks | P 1 | ask | A/P CASH DISBURSEMENTS | apcshdsb

CASH ACCOUNT: 0000000 100000 Cash CHECK NO CHK DATE TYPE VENDOR NAME	VOUCHER	INVOICE	INV DATE	PO	CHECK RUN	NET
			INVOICE DTL DESC			
258103 06/29/2018 PRTD 7135 ABARTA COCA COLA Invoice: 12950201238	BEV	12950201238	06/07/2018 EDGEWATER BEACH HOU			-124.95
Invoice: 12999201024		12999201024	06/14/2018 MASTICK CLUBHOUSE F		06/29/18	224.98
Invoice: 12981200800		12981200800	06/20/2018 SHAWNEE CONCESSION			450.40
Invoice: 12998201132		12998201132	06/23/2018 WGLC CLUBHOUSE RFP‡		06/29/18	332.20
Invoice: 13000200973		13000200973	06/19/2018 SENECA CONCESSION F		06/29/18	373.78
Invoice: 13000200980		13000200980	06/20/2018 SLEEPY CONCESSION F		06/29/18	1,012.70
Invoice: 13237201194		13237201194	06/21/2018 LITTLE MET CLUBHOUS			569.00
Invoice: 13237201195		13237201195	06/21/2018 BIG MET CONCESSION			875.04
Invoice: 12950201304		12950201304	06/14/2018 EBH RFP#5516	20181624	06/29/18	1,374.32
Invoice: 12950201305		12950201305	06/14/2018 EBH RFP#5516	20181624	06/29/18	127.10
Invoice: 12990201020		12990201020	06/25/2018 WALLACE CONCESSION			286.08
Invoice: 13238201058		13238201058	06/25/2018 HUNTINGTON CONCESSI			314.96
Invoice: 12955200498		12955200498	06/14/2018 ENM RESTAURANT RFP‡	20181624 ‡5516	06/29/18	273.85
Invoice: 12981200807		12981200807	06/21/2018 ENM RESTAURANT RFP‡		06/29/18	417.41
			СНЕС	CK 258	103 TOTAL:	6,506.87
258104 06/29/2018 PRTD 1086 ACE USA Invoice: N000925		N000925	06/14/2018 MDSE FOR RESALE	20182398	06/29/18	656.79
			CHEC	CK 258	104 TOTAL:	656.79



 06/29/2018 08:33
 Cleveland Metroparks

 ask
 A/P CASH DISBURSEMENTS

CASH ACCOUNT: 0000000 100000 CHECK NO CHK DATE TYPE VENDOR	Cash NAME VOU	JCHER INVOICE	INV DATE	PO	CHECK RUN	NET
			INVOICE DTL DESC			
258105 06/29/2018 PRTD 1092 Invoice: 906090436	ACUSHNET COMPANY	906090436	06/20/2018 GOLF MDSE FOR RESAL		06/29/18	943.26
Invoice: 906103718		906103718	06/22/2018 GOLF MDSE FOR RESAL		06/29/18	6,418.11
			CHEC	K 2581	05 TOTAL:	7,361.37
258106 06/29/2018 PRTD 29 Invoice: JUL/AUG/SEP 2018	AD-RACK, INC	JUL/AUG/SEP 201	8 06/18/2018 ADVERTISING SS#6322		06/29/18	330.00
			CHEC	K 2581	06 TOTAL:	330.00
258107 06/29/2018 PRTD 1102 Invoice: 0008679849	ADVANCE OHIO	0008679849	06/20/2018 BID LEGAL NOTICES	20181363	06/29/18	332.80
			CHEC	K 2581	07 TOTAL:	332.80
258108 06/29/2018 PRTD 32 Invoice: 161032591	ADVANCED FRYER SOLUT	161032591	06/08/2018 E.55TH FRYER MGMT S		06/29/18	72.00
			CHEC	K 2581	.08 TOTAL:	72.00
258109 06/29/2018 PRTD 1156 Invoice: MEMBERSHIP-BAKER	AMERICAN BAR ASSOCIA	MEMBERSHIP-BAKE	R 06/27/2018 9/1/18-8/31/19	20182782	06/29/18	283.00
			CHEC	K 2581	09 TOTAL:	283.00
258110 06/29/2018 PRTD 1165 Invoice: 22112015	AMERICAN RED CROSS	22112015	06/13/2018 FIRST AID CERTIFICA			454.00 ING SKILLS
Invoice: 22113593		22113593	06/20/2018 LIFEGUARDING/WATERF			480.15 TERS TRAIN'G
			CHEC	к 2581	10 TOTAL:	934.15
258111 06/29/2018 PRTD 1170 Invoice: 803826727	AMERIGAS PROPANE LP	803826727	06/15/2018 HEATING PROPANE/BRO		06/29/18	93.08
Invoice: 3079742390		3079742390	06/19/2018 HEATING PROPANE/EBH		06/29/18	360.50
Invoice: 803859446		803859446	06/21/2018 HEATING PROPANE/LED		06/29/18	1,196.73



06/29/2018 08:33 | Cleveland Metroparks | P 3 | apcshdsb | apcshdsb

CASH ACCOUNT: 0000000 100000 Cash CHECK NO CHK DATE TYPE VENDOR NAME	VOUCHER INVOICE	INV DATE PO CHECK RUN	NET
		INVOICE DTL DESC	
Invoice: 803859831	803859831	06/22/2018 20173144 06/29/18 CYLINDER PROPANE/ZOO	80.52
		CHECK 258111 TOTAL:	1,730.83
258112 06/29/2018 PRTD 1197 ARAMARK SEF Invoice: 630625300-001933	RVICES INC 630625300-001	1933 06/13/2018 20182690 06/29/18 ASIAN HIGHLANDS OPENING CEREMONY 6/12/18	1,434.25
Invoice: 630625300-001929	630625300-001	1929 06/12/2018 20171024 06/29/18 ZOO ED CAREER DAY 6/11/18	185.00
		CHECK 258112 TOTAL:	1,619.25
258113 06/29/2018 PRTD 1199 ARAMARK UNI Invoice: 995968483	FORM SERV 995968483	06/13/2018 20172555 06/29/18 MSR RANGER OFFICE MAT SERVICE	12.40
Invoice: 995970686	995970686	06/20/2018 20172513 06/29/18 WILDWOOD MAT SERVICE	9.80
Invoice: 995970687	995970687	06/20/2018 20172513 06/29/18 EUCLID MAT SERVICE	17.50
Invoice: 995970789	995970789	06/20/2018 20172454 06/29/18 BEDFORD MAT SERVICE	9.70
Invoice: 995970760	995970760	06/02/2018 20172604 06/29/18 MERWIN'S MAT SERVICE	8.08
Invoice: 995971353	995971353	06/21/2018 20181884 06/29/18 LEDGE MAT SERVICE	9.70
Invoice: 995971804	995971804	06/22/2018 20172669 06/29/18 RRNC MAT SERVICE	55.50
		CHECK 258113 TOTAL:	122.68
258114 06/29/2018 PRTD 79 ARMS TRUCKI Invoice: PSINV217366	ING COMPAN PSINV217366	05/19/2018 20181028 06/29/18 TRAIL FILL SAND MATERIAL	715.15
Invoice: PSINV217200	PSINV217200	06/09/2018 20181028 06/29/18 TRAIL STONE MATERIAL	2,522.43
Invoice: PSINV217227	PSINV217227	06/09/2018 20181028 06/29/18 TRAIL STONE MATERIAL	435.33
Invoice: PSINV217723	PSINV217723	06/16/2018 20182641 06/29/18 AGGREGATE BID 6273	430.50



 06/29/2018 08:33
 Cleveland Metroparks
 P 4

 ask
 A/P CASH DISBURSEMENTS
 apcshdsb

CASH ACCOUNT: 0000000 100000 CHECK NO CHK DATE TYPE VENDOR	Cash NAME VOUCHER	INVOICE	INV DATE	PO	CHECK RUN	NET
			INVOICE DTL DESC			
			CHEC	K 2581	14 TOTAL:	4,103.41
258115 06/29/2018 PRTD 82 Invoice: 819445	RESCUE ROOTER	819445	05/23/2018 WATER METER INSTALL		06/29/18	3,788.46
			CHEC	K 2581	15 TOTAL:	3,788.46
258116 06/29/2018 PRTD 1225 Invoice: 216 361-0040 985		216 361-0040	985 2 06/13/2018 TELEPHONE 6/13-7/12		06/29/18	475.52
Invoice: 216 341-3152 279	0	216 341-3152	279 0 06/19/2018 TELEPHONE 5/20-6/19		06/29/18	544.35
Invoice: 216 881-1758 338	1	216 881-1758	338 1 06/16/2018 TELEPHONE 5/17-6/16		06/29/18	189.20
Invoice: 440 734-7929 919	6	440 734-7929	919 6 06/19/2018 TELEPHONE 5/20-6/19		06/29/18	153.61
Invoice: 440 835-0360 022	5	440 835-0360	022 5 06/19/2018 TELEPHONE 5/20-6/19		06/29/18	122.59
Invoice: 440 877-1104 159	6	440 877-1104	159 6 06/19/2018 TELEPHONE 5/20-6/19		06/29/18	166.12
			CHEC	K 2581	16 TOTAL:	1,651.39
258117 06/29/2018 PRTD 1228 Invoice: OH382524	AT&T	ОН382524	06/18/2018 RRNC TELE.MTCE.SERV			86.00
Invoice: SB077689		SB077689	06/18/2018 WGLC TELE.MTCE.SERV			51.47
			CHEC	K 2581	17 TOTAL:	137.47
258118 06/29/2018 PRTD 1240 Invoice: 2006	AUSTRALIAN OUTBACK P	2006	06/11/2018 EUCALYPTUS BROWSE S		06/29/18	802.00
			CHEC	К 2581	18 TOTAL:	802.00
258119 06/29/2018 PRTD 7729 Invoice: I-0000987098	AVERO, LLC	I-0000987098	06/01/2018 CLOUD REPORTING ACC			600.00
Invoice: I-0000987099		I-0000987099	06/01/2018 CLOUD REPORTING ACC			600.00
		I-0000987511	06/04/2018	20182594	06/29/18	600.00



06/29/2018 08:33 ask |Cleveland Metroparks |A/P CASH DISBURSEMENTS P 5 apcshdsb

CASH ACCOUNT: 0000000 100000 Cash CHECK NO CHK DATE TYPE VENDOR NAME	VOUCHER INVOICE	INV DATE PO CHECK RUN NET
		INVOICE DTL DESC
Invoice: I-0000987511		CLOUD REPORTING ACCT-EDGEWATER PIER 6/4/18-6/3/19
Invoice: I-0000987512	I-0000987512	06/04/2018 20182594 06/29/18 600.00 CLOUD REPORTING ACCOUNT-E.55TH 6/4/18-6/3/19
Invoice: I-0000987635	I-0000987635	06/08/2018 20182594 06/29/18 600.00 CLOUD REPORT ACCT- BUZZARDS LANDING 6/8/18-6/7/19
Invoice: I-0000987636	I-0000987636	06/08/2018 20182594 06/29/18 600.00 CLOUD REPORT'G ACCT-NCNC NATURE SHOP 6/8/18-6/7/19
Invoice: I-0000987637	I-0000987637	06/08/2018 20182594 06/29/18 600.00 CLOUD REPORT ACCT-RRNC NATURE SHOPS 6/8/18-6/7/19
Invoice: I-0000987638	I-0000987638	06/08/2018 20182594 06/29/18 600.00 CLOUD REPORT ACCT-W.CREEK NTR.SHOP 6/8/18-6/7/19
Invoice: I-0000987639	I-0000987639	06/08/2018 20182594 06/29/18 600.00 CLOUD REPORTING ACCOUNT-LEDGE 6/8/18-6/7/19
Invoice: I-0000987679	I-0000987679	06/11/2018 20182594 06/29/18 600.00 CLOUD REPORTING ACCOUNT-HLBH 6/11/18-6/10/19
Invoice: I-0000987680	I-0000987680	06/11/2018 20182594 06/29/18 600.00 CLOUD REPORTING ACCOUNT-HUNTINGTON 6/11/18-6/10/19
Invoice: I-0000987786	I-0000987786	06/14/2018 20182594 06/29/18 600.00 CLOUD REPORTING ACCOUNT-CHALET 6/14/18-6/13/19
		CHECK 258119 TOTAL: 7,200.00
258120 06/29/2018 PRTD 102 BAY VILLAGE, CITY OF Invoice: 888.10012.1	888.10012.1	06/27/2018 20181075 06/29/18 366.30 SEWER MTCE FEE
		CHECK 258120 TOTAL: 366.30
258121 06/29/2018 PRTD 103 BAYCRAFTERS Invoice: PAYROLL 6/23/18	PAYROLL 6/23/18	8 06/23/2018 06/29/18 19.58 EMPLOYEE DEDUCTIONS
		CHECK 258121 TOTAL: 19.58
258122 06/29/2018 PRTD 1296 BEHR GEO ENVIRONMENT Invoice: 180016.01	180016.01	06/28/2018 20181988 06/29/18 1,890.00 SITE ASSESSMENT PHASE I - K. HOVANIAN PROPERTY
Invoice: 180016.01*	180016.01*	06/28/2018 20182422 06/29/18 3,780.00 SUB SURFACE INVESTIGATION PHASE II-K.HOVANIAN



06/29/2018 08:33 | Cleveland Metroparks | P 6 | ask | A/P CASH DISBURSEMENTS | apcshdsb

CASH ACCOUNT: 0000000 10 CHECK NO CHK DATE TYPE	00000 VENDOR 1	Cash NAME	VOUCHER	INVOICE		INV DATE	PO	CHECK RUN	NET
					INVOICE D	TL DESC			
						CHEC	K 258	122 TOTAL:	5,670.00
258123 06/29/2018 PRTD Invoice: 18-068574T		BOB GILLINGHAM FORD,		18-068574T		6/15/2018 PICKUP TR		06/29/18	48,082.50
						CHEC	K 258	123 TOTAL:	48,082.50
258124 06/29/2018 PRTD Invoice: 4069	1356 (CHRISTOPHER'S CLOTHI		4069	UNIFORM B		20182718	06/29/18	43.75
Invoice: 4071				4071	UNIFORM B		20182628	06/29/18	125.00
Invoice: 4076				4076	UNIFORM B	6/22/2018 ID 6309	20181808	06/29/18	166.00
Invoice: 4077				4077	UNIFORM B		20182705	06/29/18	272.50
						CHEC	K 258	124 TOTAL:	607.25
258125 06/29/2018 PRTD Invoice: 42522	128 E	BRAD SMITH ROOFING R		42522				06/29/18 FACILITY RO	2,884.45 OF REPAIR
						CHEC	K 258	125 TOTAL:	2,884.45
258126 06/29/2018 PRTD Invoice: FOX 8 GOLF		DAVID W BRUCKMAN		FOX 8 GOLF OUTI		6/26/2018 EAM PAYOUT		06/29/18	500.00
						CHEC	K 258	126 TOTAL:	500.00
258127 06/29/2018 PRTD Invoice: 2505882	145 E	BUCKEYE DRAFT BEER S		2505882		6/20/2018 NCESSION E		06/29/18 MTCE.SERVI	27.00 CE
Invoice: 2505855				2505855		6/14/2018 LINE MTCE		06/29/18	60.00
						CHEC	K 258	127 TOTAL:	87.00
258128 06/29/2018 PRTD Invoice: 929312127	1412 (CALLAWAY		929312127		6/15/2018 SPECIAL C		06/29/18	166.89
						CHEC	K 258	128 TOTAL:	166.89



 06/29/2018 08:33
 Cleveland Metroparks
 P 7

 ask
 A/P CASH DISBURSEMENTS
 apcshdsb

CASH ACCOUNT: 0000000 100000 CHECK NO CHK DATE TYPE VENDO		VOUCHER	INVOICE	INV DATE	PO	CHECK RUN	NET
				INVOICE DTL DESC			
258129 06/29/2018 PRTD 141 Invoice: PAYROLL 6/23/18	7 CAMP CHEERFUL		PAYROLL 6/23/18	06/23/2018 EMPLOYEE DEDUCTION		06/29/18	279.23
				CHE	CK 258	3129 TOTAL:	279.23
258130 06/29/2018 PRTD 1418 Invoice: PAYROLL 6/23/18	3 CANINE COMPANIONS FO)	PAYROLL 6/23/18	06/23/2018 EMPLOYEE DEDUCTIONS		06/29/18	250.68
				CHE	CK 258	3130 TOTAL:	250.68
258131 06/29/2018 PRTD 168 Invoice: 385504	3 CATANESE CLASSIC SEA	7	385504	05/19/2018 MERWIN'S WHARF SS#		3 06/29/18	109.89
Invoice: 385546			385546	05/21/2018 MERWIN'S WHARF SS#		3 06/29/18	167.54
Invoice: 390741			390741	06/14/2018 MERWIN'S WHARF SS#		3 06/29/18	225.80
Invoice: 391083			391083	06/15/2018 MERWIN'S WHARF SS#		3 06/29/18	340.76
Invoice: 391292			391292	06/16/2018 MERWIN'S WHARF SS#		3 06/29/18	305.00
Invoice: 392001			392001	06/20/2018 MERWIN'S WHARF SS#		3 06/29/18	305.00
Invoice: 392028			392028	06/21/2018 MERWIN'S WHARF SS#		3 06/29/18	421.58
				CHE	CK 258	3131 TOTAL:	1,875.57
258132 06/29/2018 PRTD 1442 Invoice: CL0012711	2 WQAL-FM		CL0012711	02/25/2018 ADVERTISING SS 632		5 06/29/18	1,300.00
Invoice: CL0014861			CL0014861	04/29/2018 ADVERTISING SS 632		5 06/29/18	7,095.00
Invoice: CL0015658			CL0015658	05/27/2018 ADVERTISING SS 632		5 06/29/18	2,365.00
				CHE	CK 258	3132 TOTAL:	10,760.00
258133 06/29/2018 PRTD 1442 Invoice: CL0015931	2 WDOK-FM		CL0015931	05/27/2018 ADVERTISING SS 632		5 06/29/18	2,625.00



 06/29/2018 08:33
 Cleveland Metroparks

 ask
 A/P CASH DISBURSEMENTS

CASH ACCOUNT: 0000000 10		Cash NAME	VOUCHER	INVOICE	INV DATE	PO	CHECK RUN	NET
					INVOICE DTL DESC			
					СНЕС	!K 2	58133 TOTAL:	2,625.00
258134 06/29/2018 PRTD Invoice: 968425-1	1442	ENTERCOM CLEVELAND W	ı	968425-1	06/17/2018 ADVERTISING SS#6322		76 06/29/18	2,700.00
					CHEC	!K 2	58134 TOTAL:	2,700.00
258135 06/29/2018 PRTD Invoice: 04002960	171	CENTAMAN		04002960	06/01/2018 ZOO WEBSTORE/PAYMEN		62 06/29/18 WAY FEE (JUNE 2	100.00
Invoice: 04002960*				04002960*	06/01/2018 ADDITIONAL WEBSTORE		62 06/29/18 ACTIONS (MAY 20	38.90
					CHEC	!K 2	58135 TOTAL:	138.90
258136 06/29/2018 PRTD Invoice: 680767	1453	CENTRAL EXTERMINATIN	ī	680767	04/03/2018 PEST CONTROL SERVIC		52 06/29/18	69.00
					CHEC	!K 2	58136 TOTAL:	69.00
258137 06/29/2018 PRTD Invoice: 103150	6859	CITY APPAREL, INC		103150	06/14/2018 UNIFORM BID 6309	201824	45 06/29/18	73.50
					CHEC	!K 2	58137 TOTAL:	73.50
258138 06/29/2018 PRTD Invoice: 103288	6859	CITY APPAREL, INC		103288	06/19/2018 UNIFORM BID 6309	201826	95 06/29/18	75.00
					CHEC	!K 2	58138 TOTAL:	75.00
258139 06/29/2018 PRTD Invoice: 5/18-5/30/1		STRONGSVILLE, CITY O)	5/18-5/30/18	06/05/2018 PRISONER HOUSING	201816	88 06/29/18	1,440.00
					CHEC	!K 2	58139 TOTAL:	1,440.00
258140 06/29/2018 PRTD Invoice: 17697	1509	CLEVELAND METROPOLIT	1	17697	06/19/2018 MEMBERSHIP DUES 7/1		46 06/29/18 30/19 (FINI)	160.00
Invoice: 34836				34836	06/19/2018 MEMBERSHIP DUES 7/1		46 06/29/18 30/19 (MCVOY)	135.00
Invoice: 37253*				37253*	06/19/2018 MEMBERSHIP DUES 7/1		46 06/29/18 30/19 (BAKER)	185.00
				37674	06/19/2018	201827	46 06/29/18	125.00



06/29/2018 08:33 | Cleveland Metroparks | P 9 | ask | A/P CASH DISBURSEMENTS | apcshdsb

CASH ACCOUNT: 0000000 100000 CHECK NO CHK DATE TYPE VENDOR NA	Cash ME V	OUCHER	INVOICE	INV DATE	PO	CHECK RUN	NET
				INVOICE DTL DESC			
Invoice: 37674				MEMBERSHIP DUES 7/1	/18-6/30)/19 (ROCHA)	
				CHEC	К 258	3140 TOTAL:	605.00
258141 06/29/2018 PRTD 1521 CL Invoice: PAYROLL 6/23/18	EVELAND FOUNDATION		PAYROLL 6/23/18	06/23/2018 EMPLOYEE DEDUCTIONS		06/29/18	136.65
				CHEC	К 258	3141 TOTAL:	136.65
258142 06/29/2018 PRTD 1540 CL Invoice: 1431171392994	EVELAND PUBLIC POW		1431171392994	06/22/2018 ELECTRICITY 5/16-6/		3 06/29/18	3.26
				CHEC	К 258	3142 TOTAL:	3.26
258143 06/29/2018 PRTD 212 CL Invoice: PAYROLL 6/23/18	EVELAND ZOOLOGICAL		PAYROLL 6/23/18	06/23/2018 EMPLOYEE DEDUCTIONS		06/29/18	347.23
				CHEC	K 258	3143 TOTAL:	347.23
258144 06/29/2018 PRTD 193 NO Invoice: 40816	ORTHEAST OHIO REGIO		40816	06/25/2018 STORMWATER FEES-2ND			65,609.16
Invoice: 40816*			40816*	06/25/2018 STORMWATER FEES-2ND		06/29/18	4,926.33
				CHEC	к 258	3144 TOTAL:	70,535.49
258145 06/29/2018 PRTD 1557 CI Invoice: 1016440000	TY OF CLEVELAND		1016440000	06/18/2018 WATER 5/16-6/15/18	20181199	06/29/18	11.50
Invoice: 1893740000			1893740000	06/18/2018 WATER 5/16-6/15/18	20181199	06/29/18	283.30
Invoice: 4230810000			4230810000	06/18/2018 WATER 5/15-6/18/18	20181199	06/29/18	88.81
Invoice: 4533710000			4533710000	06/18/2018 WATER 5/15-6/14/18	20181199	06/29/18	849.61
Invoice: 6086510000			6086510000	06/18/2018 WATER 5/15-6/14/18	20181199	06/29/18	60.00
Invoice: 7669440000			7669440000	06/18/2018 WATER 5/16-6/15/18	20181199	06/29/18	358.75
Invoice: 2157925190			2157925190	06/20/2018 WATER 5/21-6/20/18	20181199	06/29/18	106.65



06/29/2018 08:33 | Cleveland Metroparks | P 10 | ask | A/P CASH DISBURSEMENTS | apcshdsb

NET	CHECK RUN	PO	INV DATE	INVOICE	Cash ME VOUCHER	CCOUNT: 0000000 100000 CHK DATE TYPE VENDO
			INVOICE DTL DESC			
6,188.95	06/29/18	20181199	06/20/2018 WATER 5/18-6/19/18	4123810000		nvoice: 4123810000
21,905.00	06/29/18	20181199	06/19/2018 WATER 5/4-6/5/18	4557510000		nvoice: 4557510000
709.22	06/29/18	20181199	06/20/2018 WATER 5/18-6/19/18	7590810000		nvoice: 7590810000
17.65	06/29/18	20181199	06/20/2018 WATER 5/17-6/19/18	9523810000		nvoice: 9523810000
17.65	06/29/18	20181199	06/20/2018 WATER 5/17-6/19/18	9700232333		nvoice: 9700232333
674.78	06/29/18	20181199	06/19/2018 WATER 5/16-6/15/18	9793740000		nvoice: 9793740000
48.20	06/29/18	20181199	06/20/2018 WATER 5/18-6/19/18	0260440000		nvoice: 0260440000
226.95	06/29/18	20181199	06/20/2018 WATER 5/18-6/19/18	9160440000		nvoice: 9160440000
46.59	06/29/18	20181199	06/21/2018 WATER 5/21-6/20/18	3339530000		nvoice: 3339530000
651.66	06/29/18	20181199	06/21/2018 WATER 5/20-6/19/18	4906120000		nvoice: 4906120000
1,276.04	06/29/18	20181199	05/23/2018 WATER 4/18-5/22/18	2713198409		nvoice: 2713198409
2,683.86	06/29/18	20181199	06/22/2018 WATER 5/22-6/20/18	2713198409		nvoice: 2713198409
36,205.17	145 TOTAL:	K 2581	CHEC			
246.85	06/29/18	.	06/23/2018 EMPLOYEE DEDUCTIONS	PAYROLL 6/23/18	UB METRO	6 06/29/2018 PRTD 21 nvoice: PAYROLL 6/23/18
246.85	146 TOTAL:		CHEC			
48,233.25			04/06/2018 RNGR.VEHICLE MOBILE	15612	BAN TECHNOLOGIES,	7 06/29/2018 PRTD 21
48,233.25	147 TOTAL:		CHEC			13012



CASH ACCOUNT: 0000000 100000 CHECK NO CHK DATE TYPE VENDOR	Cash NAME	VOUCHER	INVOICE	INV DATE	PO	CHECK RUN	NET
				INVOICE DTL DESC			
258148 06/29/2018 PRTD 4903 Invoice: 8995203496	COCA-COLA BOTTLING C		8995203496	06/21/2018 LEDGE ROCK CAFE RFF		06/29/18	247.58
				CHEC	K 2581	48 TOTAL:	247.58
258149 06/29/2018 PRTD 4903 Invoice: 8995203491	COCA-COLA BOTTLING C		8995203491	06/21/2018 HINCKLEY SPILLWAY C			167.90
				CHEC	K 2581	49 TOTAL:	167.90
258150 06/29/2018 PRTD 1571 Invoice: 12512901 002 000			12512901 002 00	00 4 06/21/2018 GAS 5/21-6/20/18	20181174	06/29/18	36.50
Invoice: 12512901 004 000	2		12512901 004 00	00 2 06/18/2018 GAS 5/16-6/15/18		06/29/18	103.48
				CHEC	K 2581	50 TOTAL:	139.98
258151 06/29/2018 PRTD 220 Invoice: JULY 2018 RENT	COLUMBUS ROAD FOUNDR		JULY 2018 RENT	06/21/2018 1772/1776 COLUMBUS		06/29/18	2,083.29
				CHEC	K 2581	51 TOTAL:	2,083.29
258152 06/29/2018 PRTD 1575 Invoice: IN2602934	COMDOC, INC		IN2602934	05/15/2018 NETWORK/NON-NETWORK			978.19
				CHEC	K 2581	52 TOTAL:	978.19
258153 06/29/2018 PRTD 1577 Invoice: PAYROLL 6/23/18	COMMITTEE FOR OUR CM		PAYROLL 6/23/18	06/23/2018 EMPLOYEE DEDUCTIONS		06/29/18	173.90
				CHEC	K 2581	53 TOTAL:	173.90
258154 06/29/2018 PRTD 6887 Invoice: PAYROLL 6/23/18	COMMUNITY WEST FOUND		PAYROLL 6/23/18	06/23/2018 EMPLOYEE DEDUCTIONS		06/29/18	7.85
				CHEC	K 2581	54 TOTAL:	7.85
258155 06/29/2018 PRTD 5024 Invoice: 150253	CONTINENTAL FIRE AND		150253	06/13/2018 IT FIRE SUPPRESSION			295.00 INSPECTION
				CHEC	K 2581	55 TOTAL:	295.00



 06/29/2018 08:33
 Cleveland Metroparks

 ask
 A/P CASH DISBURSEMENTS

CASH ACCOUNT: 0000000 10 CHECK NO CHK DATE TYPE V	0000 C ENDOR NAME	ash	VOUCHER	INVOICE		INV DAT	E PO	(CHECK RU	JN NET
					INVOICE	E DTL DESC				
258156 06/29/2018 PRTD Invoice: 2018-15	229 COOK F	IRE & SECURITY	7	2018-15	EXECUTI					332.00
						C	HECK	258156	6 TOTAL:	332.00
258157 06/29/2018 PRTD Invoice: 001 6011 02		SINESS		001 6011 02	24455101 RANGER	06/01/20 HDQTRS CA			-, -, -	41.42
						С	HECK	258157	7 TOTAL:	41.42
258158 06/29/2018 PRTD Invoice: 001 6011 02		SINESS		001 6011 02	22711803 ENM CAE	06/16/20 BLE SERVIC				136.57
						C	HECK	258158	8 TOTAL:	136.57
258159 06/29/2018 PRTD Invoice: DUNHAM PARK		GA COUNTY BOAR	1	DUNHAM PARK		06/25/20 019 SEMI-P				20.00 SYS. PERMIT
						C	HECK	258159	9 TOTAL:	20.00
258160 06/29/2018 PRTD Invoice: 831-29-002	1641 CUYAHO	GA COUNTY TREA		831-29-002	2017 SE	06/26/20 ECOND HALF				2,742.59 MEK PROPERTY
						С	HECK	258160	O TOTAL:	2,742.59
258161 06/29/2018 PRTD Invoice: 7292018	7774 DAVID	GERALD ENTERPR		7292018	LOOK AF	05/04/20 BOUT LODGE				
						С	HECK	258163	1 TOTAL:	650.00
258162 06/29/2018 PRTD Invoice: 053042014	1703 DIRECT	V		053042014	STILLWA	06/19/20 ATER SERVI				124.98
Invoice: 058990948				058990948	E. 55TH	06/23/20 H MARINA R				358.72
						C	HECK	258162	2 TOTAL:	483.70
258163 06/29/2018 PRTD Invoice: 3 5000 5460		ON ENERGY		3 5000 5460) 4331 GAS 5/1	06/18/20 17-6/18/18		81204 0	6/29/18	42.26
Invoice: 8 4409 0013	3982			8 4409 0013	3 3982 GAS 5/1	06/19/20 17-6/18/18		81204 00	6/29/18	32.35



CASH ACCOUNT: 0000000 100000 Cash CHECK NO CHK DATE TYPE VENDOR NAME	VOUCHER	INVOICE	INV DATE	PO	CHECK RUN	NET
			INVOICE DTL DESC			
			CHEC	K 2582	163 TOTAL:	74.61
258164 06/29/2018 PRTD 5279 EINHEIT ELE Invoice: 8358	CTRIC CON	8358	06/28/2018 ASIAN HIGLANDS FIBE			3,139.00
Invoice: 8359		8359	06/28/2018 ENM FIBER OPTIC CAB		06/29/18	3,756.00
Invoice: 8360		8360	06/28/2018 EDGEWATER FIBER OPT		06/29/18	2,735.00
			CHEC	K 2583	164 TOTAL:	9,630.00
258165 06/29/2018 PRTD 999998 BESHIRE, CO. Invoice: REIMBURSEMENT	DDY	REIMBURSEMENT	06/25/2018 ISA CERTIFICATION-B		06/29/18	120.00
			CHEC	K 2583	165 TOTAL:	120.00
258166 06/29/2018 PRTD 999998 CARLSON, TI Invoice: REIMBURSEMENT	I.M	REIMBURSEMENT	06/20/2018 BOOT ALLOWANCE-CARL		06/29/18	150.00
			CHEC	к 2583	166 TOTAL:	150.00
258167 06/29/2018 PRTD 999998 KRYNAK, TIM Invoice: REIMBURSEMENT	1	REIMBURSEMENT	06/25/2018 WILDLIFE SOCIETY ME		06/29/18 -KRYNAK	60.75
			CHEC	K 2582	167 TOTAL:	60.75
258168 06/29/2018 PRTD 999998 KUSAK, DOUG Invoice: REIMBURSEMENT	ELAS	REIMBURSEMENT	06/16/2018 NAI MEMBERSHIP-KUSA		06/29/18	45.00
			CHEC	K 2583	168 TOTAL:	45.00
258169 06/29/2018 PRTD 999998 MCLELLAN, C. Invoice: REIMBURSEMENT	CHELSEA	REIMBURSEMENT	06/08/2018 NAT ASSOC OF PRO CA		06/29/18 DLERS-MCLELLAN	18.75
			CHEC	K 2582	169 TOTAL:	18.75
258170 06/29/2018 PRTD 999998 MCVOY, KATI Invoice: REIMBURSEMENT	E	REIMBURSEMENT	06/26/2018 OHIO STATE BAR ASSO		06/29/18 MCVOY	10.00
			CHEC	к 2583	170 TOTAL:	10.00



CASH ACCOUNT: 0000000 100000 CHECK NO CHK DATE TYPE VENDOR	Cash NAME	VOUCHER	INVOICE	INV DATE	PO	CHECK RUN	NET
				INVOICE DTL DESC			
258171 06/29/2018 PRTD 999998 Invoice: REIMBURSEMENT	PETRIE, CHARLOTTE		REIMBURSEMENT	06/06/2018 AZA MEMBERSHIP-PETR	IE	06/29/18	71.25
				CHEC	K	258171 TOTAL:	71.25
258172 06/29/2018 PRTD 999998 Invoice: REIMBURSEMENT	SHRIVER, MATTHEW		REIMBURSEMENT	06/20/2018 TEAMSTERS 507 BOOT		06/29/18 ANCE-SHRIVER	149.99
				CHEC	K	258172 TOTAL:	149.99
258173 06/29/2018 PRTD 1774 Invoice: 0064764	ENVIRONMENTAL DESIGN		0064764	05/31/2018 ESA PHASE I - ASTOR		990 06/29/18	240.00
				CHEC	K	258173 TOTAL:	240.00
258174 06/29/2018 PRTD 314 Invoice: PAYROLL 6/23/18	EARTHSHARE OHIO		PAYROLL 6/23/18	06/23/2018 EMPLOYEE DEDUCTIONS		06/29/18	33.46
				CHEC	K	258174 TOTAL:	33.46
258175 06/29/2018 PRTD 3555 Invoice: 46986	EP GRAPHICS, INC.		46986	06/18/2018 EN PRINTING/MAILING	20181 BID	210 06/29/18 6238 (JULY 2018)	7,611.45
				CHEC	K	258175 TOTAL:	7,611.45
258176 06/29/2018 PRTD 319 Invoice: 4457	ERIE MATERIALS INC		4457	03/31/2018 AGGREGATE BID 6273	20181	547 06/29/18	2,041.86
				CHEC	!K	258176 TOTAL:	2,041.86
258177 06/29/2018 PRTD 7365 Invoice: 790091950	ESPN ENTERPRISES, IN		790091950	05/11/2018 ADVERTISING SS#6322		925 06/29/18	2,666.00
				CHEC	K	258177 TOTAL:	2,666.00
258178 06/29/2018 PRTD 3354 Invoice: B1-382744	EXPEDIENT / CONTINEN		B1-382744	06/12/2018 WEBSITE HOSTING FEE		.428 06/29/18 -7/12/18	1,439.00
				CHEC	!K	258178 TOTAL:	1,439.00
258179 06/29/2018 PRTD 351 Invoice: W202553-IN	FOUR O CORPORATION		W202553-IN	06/08/2018 15W40 DRUM OF OIL	20182	585 06/29/18	452.15



CK NO CHK DATE TYPE V	ENDOR NAME	VOUCHER	INVOICE	INV DATE	PO	CHECK RUN	NET
				INVOICE DTL DESC			
Invoice: W203759-IN			W203759-IN	06/20/2018 VEHICLE/EQUIPMENT I		06/29/18	918.76
Invoice: W203763-IN			W203763-IN	06/20/2018 VEHICLE/EQUIPMENT H		06/29/18	66.50
				CHEC	CK 2583	179 TOTAL:	1,437.41
58180 06/29/2018 PRTD Invoice: 49	3380 WESTERN UNION BUSIN	Ε	49	05/31/2018 FRONT END DEVELOPM			3,600.00 DATABASE
				СНЕС	CK 2583	180 TOTAL:	3,600.00
58181 06/29/2018 PRTD Invoice: 759156823	1902 GORDON FOOD SERVICE	,	759156823	06/16/2018 MASTICK CLUBHOUSE (06/29/18	97.55
Invoice: 186695676*			186695676*	06/19/2018 SLEEPY CONCESSION N			78.33
Invoice: 186701477			186701477	06/19/2018 SHAWNEE CONCESSION			227.51
Invoice: 759156953			759156953	06/21/2018 SLEEPY CONCESSION (06/29/18	65.61
Invoice: 759156953*			759156953*	06/21/2018 SLEEPY CONCESSION N			77.23
Invoice: 910124973			910124973	06/22/2018 BIG MET CONCESSION			55.57
Invoice: 910125008			910125008	06/23/2018 BIG MET CONCESSION			290.47
Invoice: 910125026			910125026	06/23/2018 LITTLE MET CLUBHOUS			88.25
Invoice: 959032615			959032615	06/18/2018 BIG MET CONCESSION			3.99
Invoice: 959032615*			959032615*	06/18/2018 SLEEPY CONCESSION (06/29/18	212.70
Invoice: 959032672			959032672	06/20/2018 SLEEPY CONCESSION (06/29/18	246.75
Invoice: 959032752			959032752	06/23/2018 SLEEPY CONCESSION (06/29/18	125.95
			965022961	06/21/2018	20172225	06/29/18	40.47



06/29/2018 08:33 | Cleveland Metroparks | P 16 | ask | A/P CASH DISBURSEMENTS | apcshdsb

CASH ACCOUNT: 0000000 100000 CHECK NO CHK DATE TYPE VENDOR NAM	Cash ME VOUCHER	INVOICE	INV DATE	PO	CHECK RUN	NET
			INVOICE DTL DESC			
Invoice: 965022961			SHAWNEE CONCESSION	COOP#6279		
Invoice: 186526243		186526243	06/11/2018 EBH FOOD COOP#6297	20172297	06/29/18	140.92
Invoice: 186755682		186755682	06/21/2018 WALLACE CONCESSION			70.70
Invoice: 186755682*		186755682*	06/21/2018 WALLACE CONCESSION			453.76
Invoice: 959032480		959032480	06/13/2018 EBH FOOD COOP#6297	20172297	06/29/18	36.97
Invoice: 959032549		959032549	06/15/2018 EBH FOOD COOP#6297	20172297	06/29/18	82.98
Invoice: 959032564		959032564	06/16/2018 EBH FOOD COOP#6297	20172297	06/29/18	118.14
Invoice: 959032603		959032603	06/17/2018 EBH FOOD COOP#6297	20172297	06/29/18	149.83
Invoice: 186753891		186753891	06/21/2018 HUNTINGTON CONCESSI			387.09
Invoice: 186753891*		186753891*	06/21/2018 HUNTINGTON CONCESSI			329.84
Invoice: 959032663		959032663	06/19/2018 ENM RESTAURANT COOF		06/29/18	287.14
Invoice: 959032731		959032731	06/22/2018 ENM RESTAURANT COOF		06/29/18	38.45
Invoice: 959032471		959032471	06/12/2018 ENM RESTAURANT COOF		06/29/18	11.79
			CHEC	ĽK 2581	81 TOTAL:	3,717.99
258182 06/29/2018 PRTD 1902 GOR Invoice: 186695676	RDON FOOD SERVICE,	186695676	06/19/2018 SLEEPY CONCESSION C		06/29/18	2,436.10
Invoice: 186701477*		186701477*	06/19/2018 SLEEPY CONCESSION C		06/29/18	1,395.99
Invoice: 186783132		186783132	06/22/2018 BIG MET CONCESSION			1,083.97



CASH ACCOUNT: 0000000 100000 Cash CHECK NO CHK DATE TYPE VENDOR NAME	VOUCHER	INVOICE	INV DATE	PO	CHECK RUN	NET
			INVOICE DTL DESC			
			CH	ECK	258182 TOTAL:	4,916.06
258183 06/29/2018 PRTD 1910 GIRL SCOUTS OF NORTH Invoice: PAYROLL 6/23/18		PAYROLL 6/23/18	06/23/201 EMPLOYEE DEDUCTIO		06/29/18	32.35
			CH	ECK	258183 TOTAL:	32.35
258184 06/29/2018 PRTD 375 STEVE GORDON Invoice: PERFORMER 8/11/18		PERFORMER 8/11/	18 06/25/201 E 55TH CONCERT	8 2018	2324 06/29/18	650.00
			CH	ECK	258184 TOTAL:	650.00
258185 06/29/2018 PRTD 1969 GOSOL LLC Invoice: 78		78	06/08/201 ELECTRICITY 5/1-5		0134 06/29/18	379.10
			CH	ECK	258185 TOTAL:	379.10
258186 06/29/2018 PRTD 1942 GREAT LAKES HIGHER E Invoice: PAYROLL 6/23/18		PAYROLL 6/23/18	06/23/201 EMPLOYEE DEDUCTION		06/29/18	98.18
			CH	ECK	258186 TOTAL:	98.18
258187 06/29/2018 PRTD 1944 GREAT LAKES PETROLEU Invoice: 1255411-IN		1255411-IN	06/18/201 E.55TH MARINA FUE		1590 06/29/18 RESALE SS#6330	12,649.31
Invoice: 1255629-IN		1255629-IN	06/19/201 EN MARINA FUEL FO		1591 06/29/18 LE SS#6330	12,484.42
				ECK	258187 TOTAL:	25,133.73
258188 06/29/2018 PRTD 385 GREATER CLEVELAND CO Invoice: PAYROLL 6/23/18		PAYROLL 6/23/18	06/23/201 EMPLOYEE DEDUCTIO		06/29/18	250.12
			CH	ECK	258188 TOTAL:	250.12
258189 06/29/2018 PRTD 1985 HELENA CHEMICAL COMP Invoice: 148593976		148593976	06/15/201 HERBICIDE/FERTILI		2662 06/29/18 D 6315	848.00
Invoice: 148594086		148594086	06/21/201 FERTILIZER BID 63		2632 06/29/18	2,973.60
				ECK	258189 TOTAL:	3,821.60



06/29/2018 08:33 | Cleveland Metroparks | P 18 ask | A/P CASH DISBURSEMENTS | apcshdsb

CASH ACCOUNT: 0000000 100000 Cash HECK NO CHK DATE TYPE VENDOR NAME	VOUCHER	INVOICE	INV DATE PO CHECK RUN	NET
			INVOICE DTL DESC	
258190 06/29/2018 PRTD 425 HONEY HUT ICE CREAM Invoice: 3255		3255	06/20/2018 20182158 06/29/18 HINCKLEY CONCESSION SS#6329	407.75
Invoice: 3346		3346	06/15/2018 20182158 06/29/18 HUNTINGTON CONCESSION SS#6329	577.50
Invoice: 3349		3349	06/17/2018 20182158 06/29/18 HUNTINGTON CONCESSION SS#6329	906.50
Invoice: 3353		3353	06/14/2018 20182158 06/29/18 HUNTINGTON CONCESSION SS#6329	1,598.50
Invoice: 3356		3356	06/18/2018 20182158 06/29/18 HUNTINGTON CONCESSION SS#6329	1,815.25
Invoice: 3359		3359	06/22/2018 20182158 06/29/18 HUNTINGTON CONCESSION SS#6329	941.75
Invoice: 3365		3365	06/25/2018 20182158 06/29/18 HUNTINGTON CONCESSION SS#6329	1,053.75
Invoice: 3367		3367	06/23/2018 20182158 06/29/18 HUNTINGTON CONCESSION SS#6329	1,676.00
Invoice: 3347		3347	06/16/2018 20182158 06/29/18 EDGEWATER PIER CONCESSION SS#6329	855.75
Invoice: 3352		3352	06/14/2018 20182158 06/29/18 EDGEWATER PIER CONCESSION SS#6329	666.00
Invoice: 3361		3361	06/21/2018 20182158 06/29/18 EDGEWATER PIER CONCESSION SS#6329	888.00
Invoice: 3354		3354	06/14/2018 20182330 06/29/18 ENM RESTAURANT SS#6239	686.00
Invoice: 3355		3355	06/18/2018 20182330 06/29/18 ENM RESTAURANT SS#6239	1,523.75
			CHECK 258190 TOTAL:	13,596.50
258191 06/29/2018 PRTD 7891 RANDALL HOYLE Invoice: PERFORMER 7/7/18		PERFORMER 7/	7/18 06/19/2018 20182712 06/29/18 TASTE ON THE LAKE	2,000.00
			CHECK 258191 TOTAL:	2,000.00
258192 06/29/2018 PRTD 436 HYDROCHEM Invoice: YOH1800212		УОН1800212	05/31/2018 20182765 06/29/18 CATCH BASIN/PIT TOILET VAC OUT BID 608	925.00



 06/29/2018 08:33
 Cleveland Metroparks
 P 19

 ask
 A/P CASH DISBURSEMENTS
 apcshdsb

CASH ACCOUNT: 0000000 100000 Cash CHECK NO CHK DATE TYPE VENDOR NAME	VOUCHER INVOICE	INV DATE	PO	CHECK RUN	NET
		INVOICE DTL DESC			
Invoice: YOH1800239	YOH1800239	06/15/2018 GREASE TRAP VAC OUT			228.71
Invoice: YOH1800240	YOH1800240	06/15/2018 ROMTEC VAC OUT BID		4 06/29/18	2,250.00
		CHEC	K 258	3192 TOTAL:	3,403.71
258193 06/29/2018 PRTD 2039 IHEARTMEDIA Invoice: 4712624748	4712624748	06/12/2018 ADVERTISING SS#6322		8 06/29/18	1,300.00
		CHEC	K 258	3193 TOTAL:	1,300.00
258194 06/29/2018 PRTD 2041 ILLUMINATING CO Invoice: 110 021 413 254	DMPANY 110 021 413 254	06/21/2018 ELECTRICITY 5/23-6/	20181176 22/18	6 06/29/18	46.91
Invoice: 110 035 032 231	110 035 032 231	06/21/2018 ELECTRICITY 5/16-6/		6 06/29/18	69.98
Invoice: 110 042 621 232	110 042 621 232	06/21/2018 ELECTRICITY 5/15-6/		6 06/29/18	384.71
Invoice: 110 043 216 677	110 043 216 677	06/21/2018 ELECTRICITY 5/16-6/		6 06/29/18	4.21
Invoice: 110 043 772 851	110 043 772 851	06/21/2018 ELECTRICITY 5/15-6/		6 06/29/18	67.20
Invoice: 110 055 200 171	110 055 200 171	06/21/2018 ELECTRICITY 5/15-6/		6 06/29/18	719.09
Invoice: 110 076 147 419	110 076 147 419	06/21/2018 ELECTRICITY 5/17-6/	20181176 18/18	6 06/29/18	507.47
Invoice: 110 094 770 044	110 094 770 044	06/22/2018 ELECTRICITY 5/18-6/		6 06/29/18	99.56
Invoice: 110 094 772 677	110 094 772 677	06/22/2018 ELECTRICITY 5/18-6/		6 06/29/18	8.85
Invoice: 110 097 126 731	110 097 126 731	06/21/2018 ELECTRICITY 5/12-6/		6 06/29/18	482.18
Invoice: 110 025 329 738	110 025 329 738	06/25/2018 ELECTRICITY 5/18-6/		6 06/29/18	170.62
Invoice: 110 025 373 728	110 025 373 728	06/25/2018 ELECTRICITY 5/18-6/		6 06/29/18	94.19
	110 026 895 448	06/21/2018	20181176	6 06/29/18	86.14



06/29/2018 08:33 | Cleveland Metroparks | P 20 | ask | A/P CASH DISBURSEMENTS | apcshdsb

CASH ACCOUNT: 0000000 100000 Cash CHECK NO CHK DATE TYPE VENDOR NAME	OUCHER INVOICE	INV DATE	PO	CHECK RUN	NET
		INVOICE DTL DESC			
Invoice: 110 026 895 448		ELECTRICITY 5/17-6/	18/18		
Invoice: 110 026 895 554	110 026 895 554	06/19/2018 ELECTRICITY 5/18-6/		06/29/18	111.55
Invoice: 110 051 994 108	110 051 994 108	06/25/2018 ELECTRICITY 5/18-6/		06/29/18	74.81
Invoice: 110 094 768 196	110 094 768 196	06/25/2018 ELECTRICITY 5/18-6/		06/29/18	64.65
Invoice: 110 094 771 695	110 094 771 695	06/25/2018 ELECTRICITY 5/18-6/		06/29/18	66.15
Invoice: 110 094 772 651	110 094 772 651	06/25/2018 ELECTRICITY 5/18-6/		06/29/18	70.44
Invoice: 110 094 772 685	110 094 772 685	06/25/2018 ELECTRICITY 5/18-6/		06/29/18	413.63
Invoice: 110 118 201 133	110 118 201 133	06/25/2018 ELECTRICITY 5/18-6/		06/29/18	11.62
Invoice: 110 127 314 372	110 127 314 372	06/25/2018 ELECTRICITY 5/23-6/		06/29/18	65.09
Invoice: 110 114 985 812	110 114 985 812	06/26/2018 ELECTRICITY 5/23-6/		06/29/18	112.70
Invoice: 110 110 732 010	110 110 732 010	06/26/2018 ELECTRICITY 5/18-6/		06/29/18	70.50
Invoice: 110 021 084 816	110 021 084 816	06/27/2018 ELECTRICITY 5/31-6/	20181176 ('28/18	06/29/18	30.00
Invoice: 110 025 251 213	110 025 251 213	06/27/2018 ELECTRICITY 5/24-6/		06/29/18	64.87
		CHEC	25819	94 TOTAL:	3,897.12
258195 06/29/2018 PRTD 2041 ILLUMINATING COMPANY Invoice: 110 078 516 017	110 078 516 017	06/21/2018 ELECTRICITY 5/16-6/		06/29/18	1,164.28
Invoice: 110 094 772 644	110 094 772 644	06/25/2018 ELECTRICITY 5/18-6/		06/29/18	6,335.74
Invoice: 110 109 550 910	110 109 550 910	06/25/2018 ELECTRICITY 5/17-6/		06/29/18	907.01



06/29/2018 08:33 | Cleveland Metroparks | P 21 ask | A/P CASH DISBURSEMENTS | apcshdsb

CASH ACCOUNT: 0000000 10 CHECK NO CHK DATE TYPE V		Cash NAME	VOUCHER	INVOICE	INV DATE	PO	CHECK RUI	1	NET
					INVOICE DTL DESC				
					CHEC	!K	258195 TOTAL:	8	,407.03
258196 06/29/2018 PRTD Invoice: APPL.#2F	7572	INTERNATIONAL INTERI		APPL.#2F	06/01/2018 P & D RENOVATION	20182	364 06/29/18	5	,864.00
					CHEC	!K	258196 TOTAL:	5	,864.00
258197 06/29/2018 PRTD Invoice: 6/10/18-6/2	2095 3/18	J K ANIMAL ADVENTURE		6/10/18-6/23/18	06/24/2018 CAMEL RIDE REIMBURS	SEMENT	06/29/18	12	,957.20
					CHEC	!K	258197 TOTAL:	12	,957.20
258198 06/29/2018 PRTD Invoice: 7/7/18	7894	JAMES JANEK		7/7/18	06/19/2018 TASTE ON THE LAKE P		.748 06/29/18 MER	1	,500.00
					CHEC	!K	258198 TOTAL:	1	,500.00
258199 06/29/2018 PRTD Invoice: A0047711	2127	JONES FISH LAKE MGMT		A0047711	06/20/2018 CHANNEL CATFISH STO		.638 06/29/18 BID 6318	3	,850.00
Invoice: A0047712				A0047712	06/20/2018 CHANNEL CATFISH STO		.638 06/29/18 BID 6318	2	,310.00
					CHEC	!K	258199 TOTAL:	6	,160.00
258200 06/29/2018 PRTD Invoice: 4246508	483	JOSHEN PAPER & PACKA		4246508	06/06/2018 PAPER PRODUCTS/TRAS		.248 06/29/18 LINERS BID 62	287	263.61
Invoice: 4252930				4252930	06/15/2018 PAPER PRODUCTS/TRAS		294 06/29/18 LINERS BID 62	287	440.00
Invoice: 4251759				4251759	06/14/2018 2018 PAPER PRODUCTS		2688 06/29/18 H CAN LINERS E	BID 6287	24.30
Invoice: 4253224				4253224	06/16/2018 2018 PAPER PRODUCTS		2509 06/29/18 H CAN LINERS E	BID 6287	88.60
Invoice: 4253224*				4253224*	06/16/2018 2018 PAPER PRODUCTS		.302 06/29/18 H CAN LINERS N	NON-BID	96.04
Invoice: 4256975				4256975	06/21/2018 2018 PAPER PRODUCTS		.340 06/29/18 H CAN LINERS N	NON-BID	108.20
Invoice: 4259018				4259018	06/25/2018 2018 PAPER PRODUCTS		.105 06/29/18 H CAN LINERS E	BID 6287	121.00
				4258655	06/25/2018	20181	.252 06/29/18		559.80



 06/29/2018 08:33
 Cleveland Metroparks
 P 22

 ask
 A/P CASH DISBURSEMENTS
 apcshdsb

CASH ACCOUNT: 0000000 1000000 CHECK NO CHK DATE TYPE VENDOR	Cash NAME	VOUCHER	INVOICE	INV DATE	PO CHECK RUN	NET
				INVOICE DTL DESC		
Invoice: 4258655				PAPER PRODUCTS/TRASH	CAN LINERS BID 628	37
Invoice: 4259810			4259810	06/26/2018 PAPER PRODUCTS/TRASH		-66.00 37
Invoice: 4258845			4258845	06/25/2018 PAPER PRODUCTS/TRASH		66.00
				CHECK	258200 TOTAL:	1,701.55
258201 06/29/2018 PRTD 7892 Invoice: PERFORMER 7/7/18			PERFORMER 7/7/	18 06/19/2018 2 TASTE ON THE LAKE	0182713 06/29/18	750.00
				CHECK	258201 TOTAL:	750.00
258202 06/29/2018 PRTD 2160 Invoice: 410846-03	KENT STATE UNIVERSIT	?	410846-03	01/10/2018 2 WATER QUALITY ANALYS:	0160183 06/29/18 IS-EUCLID CRK 10/1/	
Invoice: 410846-05 FINAL			410846-05 FINA	L 06/06/2018 2 WATER QUALITY ANALYS:		
				CHECK	258202 TOTAL:	1,399.85
258203 06/29/2018 PRTD 2182 Invoice: 949924314	KONE INCORPORATED		949924314	06/01/2018 2 2018 ACACIA & ZOO ELI	0172181 06/29/18 EVATOR MAINTENANCE/	
				CHECK	258203 TOTAL:	452.00
258204 06/29/2018 PRTD 2186 Invoice: 85697	KS ASSOCIATES, INC		85697	05/31/2018 2 EUCLID BEACH NEW FISI	0160542 06/29/18 HING PIER	1,872.38
				CHECK	258204 TOTAL:	1,872.38
258205 06/29/2018 PRTD 532 Invoice: 86115	L'NIQUE		86115	06/21/2018 2 EDGEWATER LIVE LINEN	0182395 06/29/18 6/21/18	266.50
				CHECK	258205 TOTAL:	266.50
258206 06/29/2018 PRTD 508 Invoice: PAYROLL 6/23/18	LAKE ERIE NATURE & S	3	PAYROLL 6/23/1	8 06/23/2018 EMPLOYEE DEDUCTIONS	06/29/18	118.31
				CHECK	258206 TOTAL:	118.31



 06/29/2018 08:33
 Cleveland Metroparks
 P 23

 ask
 A/P CASH DISBURSEMENTS
 apcshdsb

CASH ACCOUNT: 0000000 100000 CHECK NO CHK DATE TYPE VENDOR		VOUCHER	INVOICE	INV DATE	PO	CHECK RUN	NET
				INVOICE DTL DESC			
258207 06/29/2018 PRTD 2217 Invoice: 109232160	LAMAR COMPANIES		109232160	06/10/2018 ADVERTISING SS#6322		06/29/18	2,500.00
				CHEC	25820	7 TOTAL:	2,500.00
258208 06/29/2018 PRTD 3725 Invoice: SIN6350271	LANDS END BUS OUTFIT		SIN6350271	06/11/2018 UNIFORMS BID 6309	20182444 (06/29/18	1,971.04
				CHEC	25820	08 TOTAL:	1,971.04
258209 06/29/2018 PRTD 1616 Invoice: PAYROLL 6/23/18	STANDING CHAPTER 13		PAYROLL 6/23/18	06/23/2018 EMPLOYEE DEDUCTIONS		06/29/18	397.84
				CHEC	K 25820	9 TOTAL:	397.84
258210 06/29/2018 PRTD 3770 Invoice: S2894930.001	LEFF ELECTRIC CO., I			06/21/2018 LIGHT FIXTURES-PLAN			6,542.22
				CHEC	K 25821	LO TOTAL:	6,542.22
258211 06/29/2018 PRTD 2264 Invoice: IN165983	LOGICALIS		IN165983	06/21/2018 CISCO/SPARK WEBEX V			640.20
				CHEC	25821	l1 TOTAL:	640.20
258212 06/29/2018 PRTD 7890 Invoice: PERFORMER 7/8/18	MADELINE FINN MUSIC,		PERFORMER 7/8/1	8 06/19/2018 TASTE ON THE LAKE	20182711 (06/29/18	1,525.00
				CHEC	25821	L2 TOTAL:	1,525.00
258213 06/29/2018 PRTD 2295 Invoice: 0001549495	MALLEY'S CHOCOLATES		0001549495	06/20/2018 MDSE FOR RESALE	20181156 (06/29/18	324.00
				CHEC	25821	13 TOTAL:	324.00
258214 06/29/2018 PRTD 3585 Invoice: PERFORMER 8/12/18			PERFORMER 8/12/	18 06/25/2018 EMERALD NECKLACE MA			275.00
				CHEC	25821	L4 TOTAL:	275.00
258215 06/29/2018 PRTD 7565 Invoice: PERFORMER 8/10/18			PERFORMER 8/10/	18 05/08/2018 EMERALD NECKLACE MA			100.00



 06/29/2018 08:33
 Cleveland Metroparks
 P 24

 ask
 A/P CASH DISBURSEMENTS
 apcshdsb

CASH ACCOUNT: 0000000 100000 CC	ash VOUCHER	INVOICE	INV DATE	PO	CHECK RUN	NET
			INVOICE DTL DESC			
			CHE	CK 2582	215 TOTAL:	100.00
258216 06/29/2018 PRTD 3443 MICHAEL Invoice: 92508	LS BAKERY	92508	06/08/2018 CONCESSION SS 6307		06/29/18	168.00
Invoice: 92532		92532	06/09/2018 CONCESSION SS 6307		06/29/18	182.00
Invoice: 92547		92547	06/12/2018 CONCESSION SS 6307		06/29/18	84.00
Invoice: 92568		92568	06/13/2018 CONCESSION SS 6307		06/29/18	168.00
Invoice: 92581		92581	06/14/2018 CONCESSION SS 6307		06/29/18	84.00
Invoice: 92539		92539	06/12/2018 CONCESSION SS 6307		06/29/18	111.00
Invoice: 92643		92643	06/19/2018 CONCESSION SS 6307		06/29/18	111.00
			CHE	CK 2582	216 TOTAL:	908.00
258217 06/29/2018 PRTD 2374 MITCHEL Invoice: 2018-88103	LL MEDIA LLC	2018-88103	03/09/2018 ADVERTISING SS 632		06/29/18	500.00
Invoice: 2018-91355		2018-91355	05/01/2018 ADVERTISING SS 632		06/29/18	350.00
Invoice: 2018-89765		2018-89765	06/01/2018 ADVERTISING SS 632		06/29/18	2,200.00
			CHE	CK 2582	217 TOTAL:	3,050.00
258218 06/29/2018 PRTD 597 MORGAN Invoice: 1036066	LINEN	1036066	06/20/2018 TOWELS/LINENS-E 55		06/29/18	77.12
Invoice: S1037693		S1037693	06/20/2018 TOWELS/LINENS-E 55		06/29/18	26.33
Invoice: 1036139		1036139	06/20/2018 TOWELS/LINENS-MERW		06/29/18	1,148.78
Invoice: S1018430		S1018430	05/11/2018 TOWELS/LINENS-MERW		06/29/18	65.41
		S1022010	05/18/2018	20181342	06/29/18	59.81



 06/29/2018 08:33
 Cleveland Metroparks
 P 25

 ask
 A/P CASH DISBURSEMENTS
 apcshdsb

CASH ACCOUNT: 0000000 100000 Cash CHECK NO CHK DATE TYPE VENDOR NAME	VOUCHER INVOICE	INV DATE	PO	CHECK RUN	NET
		INVOICE DTL DESC			
Invoice: S1022010		TOWELS/LINENS-MERWI	INS		
Invoice: S1036933	S1036933	06/19/2018 TOWELS/LINENS-E 55		06/29/18	26.88
Invoice: 1034660	1034660	06/18/2018 TOWELS/LINENS-ENM	20181342 0	06/29/18	225.09
Invoice: 1037720	1037720	06/25/2018 TOWELS/LINENS-EW BH		06/29/18	133.95
Invoice: 1038181	1038181	06/25/2018 TOWELS/LINENS-ENM	20181342 0	06/29/18	120.10
		CHEC	CK 25821	.8 TOTAL:	1,883.47
258219 06/29/2018 PRTD 6999 MRBLUESKY PRODUCTION Invoice: PERFORMER 8/18/18	PERFORMER 8,	/18/18 06/12/2018 E 55TH CONCERT-TIME			500.00
		CHEC	CK 25821	9 TOTAL:	500.00
258220 06/29/2018 PRTD 605 MULTI FLOW DISPENSER Invoice: 3527720	3527720	06/06/2018 STA-FULL PROGRAM-EN		06/29/18	25.00
		CHEC	CK 25822	20 TOTAL:	25.00
258221 06/29/2018 PRTD 2443 NORTHEAST OHIO REGIO Invoice: 2810602917	2810602917	06/13/2018 SEWER 5/9-6/11/18	20181205 0	06/29/18	13.91
Invoice: 7533950001	7533950001	06/13/2018 SEWER 5/10-6/11/18	20181205 0	06/29/18	891.99
Invoice: 7553832680	7553832680	06/14/2018 SEWER 5/14-6/13/18	20181205 0	06/29/18	49.75
Invoice: 9179550002	9179550002	06/14/2018 SEWER 5/11-6/12/18	20181205 0	06/29/18	506.71
		СНЕС	CK 25822	21 TOTAL:	1,462.36
258222 06/29/2018 PRTD 2444 NERONE & SONS, INC Invoice: APPL.#6 BID 6118-B	APPL.#6 BID	6118-B 04/30/2018 EUCLID BEACH VILLA			261,259.47 S 1 & 2
Invoice: APPL.#7 BID 6118-B	APPL.#7 BID	6118-B 05/31/2018 EUCLID BEACH VILLA		06/29/18 IMPROVEMENT	504,182.35 S 1 & 2



 06/29/2018 08:33
 Cleveland Metroparks
 P 26

 ask
 A/P CASH DISBURSEMENTS
 apcshdsb

ASH ACCOUNT: 000000 CK NO CHK DATE T		VOUCHER	INVOICE	INV DAT	ΓE	PO	CHECK RUN	NET
				INVOICE DTL DESC	2			
				C	CHECK	258	222 TOTAL:	765,441.82
258223 06/29/2018 P Invoice: APPL.#			APPL.#7R	BID 6118-B 05/31/20 EUCLID BEACH VII				
				C	CHECK	258	223 TOTAL:	87,708.52
258224 06/29/2018 P	RTD 7776 NORTH AMERICAN TRAIN	Г	4505	06/25/20 AERIAL RESCUE AN			06/29/18 RESPONSE T	
				C	CHECK	258	224 TOTAL:	2,987.65
258225 06/29/2018 P Invoice: 316915			316915	06/13/20 CONCESSION SS 63			06/29/18	1,184.07
Invoice: 319727			319727	06/15/20 CONCESSION SS 63			06/29/18	173.62
Invoice: 319197			319197	06/15/20 CONCESSION SS 63			06/29/18	668.87
Invoice: 328482			328482	06/22/20 CONCESSION SS 63			06/29/18	279.42
				C	CHECK	258	225 TOTAL:	2,305.98
258226 06/29/2018 P Invoice: 316916			316916	06/14/20 ENM SS#6307	018 2	20181139	06/29/18	303.54
Invoice: 319198			319198	06/15/20 ENM SS#6307)18 2	20181139	06/29/18	209.80
Invoice: 320866			320866	06/18/20 ENM SS#6307	018 2	20181139	06/29/18	632.08
Invoice: 325563			325563	06/21/20 ENM SS#6307)18 2	20181139	06/29/18	339.53
Invoice: 328481			328481	06/22/20 ENM SS#6307)18 2	20181139	06/29/18	62.20
				C	CHECK	258	226 TOTAL:	1,547.15
258227 06/29/2018 P Invoice: 3264	RTD 645 NORTHFIELD NORTH, IN		3264	05/31/20 CAR WASHES	018 2	20181432	06/29/18	30.00



06/29/2018 08:33 | Cleveland Metroparks | P 27 ask | A/P CASH DISBURSEMENTS | apcshdsb

CASH ACCOUNT: 0000000 100000 Cash CHECK NO CHK DATE TYPE VENDOR NAME	VOUCHER	INVOICE	INV DATE	PO	CHECK RUN	NET
			INVOICE DTL DESC			
			СНЕС	CK	258227 TOTAL:	30.00
258228 06/29/2018 PRTD 2525 OHIO CAT Invoice: RR0000008870		RR0000008870	06/12/2018 MINI EXCAVATOR RENT		2100 06/29/18	1,885.00
			CHEC	CK	258228 TOTAL:	1,885.00
258229 06/29/2018 PRTD 2525 OHIO CAT Invoice: RR0000008871		RR0000008871	06/12/2018 MINI EXCAVATOR RENT		2100 06/29/18	2,750.00
			CHEC	CK	258229 TOTAL:	2,750.00
258230 06/29/2018 PRTD 659 OHIO DEFERRED COMPE Invoice: PAYROLL 6/23/18	EN	PAYROLL 6/23/18	06/23/2018 EMPLOYEE DEDUCTIONS		06/29/18	68,406.04
			CHEC	CK	258230 TOTAL:	68,406.04
258231 06/29/2018 PRTD 2535 OHIO EDISON Invoice: 110 009 931 681		110 009 931 681	06/25/2018 ELECTRICITY 5/20-6/	2018/21/1	1181 06/29/18 8	500.66
Invoice: 110 010 079 512		110 010 079 512	06/25/2018 ELECTRICITY 5/20-6/		1181 06/29/18 8	172.88
Invoice: 110 010 565 916		110 010 565 916	06/25/2018 ELECTRICITY 5/20-6/			438.29
Invoice: 110 094 520 068		110 094 520 068	06/22/2018 ELECTRICITY 5/20-6/		1181 06/29/18 8	43.55
Invoice: 110 009 864 973		110 009 864 973	06/26/2018 ELECTRICITY 5/20-6/		1181 06/29/18 8	185.30
Invoice: 110 010 131 511		110 010 131 511	06/26/2018 ELECTRICITY 5/20-6/		1181 06/29/18 8	42.24
Invoice: 110 010 496 401		110 010 496 401	06/26/2018 ELECTRICITY 5/22-6/		1181 06/29/18 8	62.47
Invoice: 110 010 566 062		110 010 566 062	06/26/2018 ELECTRICITY 5/22-6/		1181 06/29/18 8	93.24
Invoice: 110 078 578 371		110 078 578 371		2018	1181 06/29/18	319.64
Invoice: 110 009 931 731		110 009 931 731	06/26/2018 ELECTRICITY 5/22-6/		1181 06/29/18 8	889.55
		110 111 467 772	06/26/2018	2018	1181 06/29/18	119.75



 06/29/2018 08:33
 Cleveland Metroparks

 ask
 A/P CASH DISBURSEMENTS

 P 28

 apcshdsb

CASH ACCOUNT: 0000000 100000 Cash CHECK NO CHK DATE TYPE VENDOR NAME	VOUCHER	INVOICE	INV D	ATE :	PO	CHECK RUN	NET
			INVOICE DTL DE	sc			
Invoice: 110 111 467 772			ELECTRICITY 5/	24-6/2	2/18		
				CHECK	258	231 TOTAL:	2,867.57
258232 06/29/2018 PRTD 672 O.P. AQUATICS Invoice: 1143191-000		1143191-000	06/19/ POOL CHEMICALS		0182767	06/29/18	165.00
Invoice: 1143191-001		1143191-001	06/21/ POOL CHEMICALS		0182767	06/29/18	480.00
				CHECK	258	232 TOTAL:	645.00
258233 06/29/2018 PRTD 2558 OHIO STATE UNIVERSITE Invoice: 149687	IT	149687	06/18/ GOV'T INTERNET			06/29/18 /31/18	1,128.00
				CHECK	258	233 TOTAL:	1,128.00
258234 06/29/2018 PRTD 2560 OHIO TEAMSTERS CR U Invoice: PAYROLL 6/23/18	UN	PAYROLL 6/23/18	06/23/ EMPLOYEE DEDUC			06/29/18	700.00
				CHECK	258	234 TOTAL:	700.00
258235 06/29/2018 PRTD 682 OHIO'S FIRST CLASS Invoice: PAYROLL 6/23/18	С	PAYROLL 6/23/18	06/23/ EMPLOYEE DEDUC			06/29/18	2,512.00
				CHECK	258	235 TOTAL:	2,512.00
258236 06/29/2018 PRTD 685 OLMSTED HISTORICAL Invoice: PAYROLL 6/23/18	S	PAYROLL 6/23/18	06/23/ EMPLOYEE DEDUC			06/29/18	2.00
				CHECK	258	236 TOTAL:	2.00
258237 06/29/2018 PRTD 4704 OLMSTED ICE Invoice: 206000280		206000280	06/14/ ICE FOR RESALE		0182356	06/29/18	382.50
				CHECK	258	237 TOTAL:	382.50
258238 06/29/2018 PRTD 689 ONTARIO STONE CORPO Invoice: 294402	OR	294402	06/25/ AGGREGATE BID		0182106	06/29/18	1,551.68
				CHECK	258	238 TOTAL:	1,551.68



 06/29/2018 08:33
 Cleveland Metroparks
 P 29

 ask
 A/P CASH DISBURSEMENTS
 apcshdsb

SH ACCOUNT: 0000000 100000 Cash K NO CHK DATE TYPE VENDOR NAME	VOUCHER	INVOICE	INV DATE	PO	CHECK RUN	NET
			INVOICE DTL DESC			
258239 06/29/2018 PRTD 2585 OPERS-EMPLOYER CONTR Invoice: PAYROLL 6/23/18		PAYROLL 6/23/18	06/23/2018 EMPLOYEE PICKUP		06/29/18	195,628.16
Invoice: PAYROLL 6/23/18		PAYROLL 6/23/18	06/23/2018 EMPLOYEE RANGER PIO		06/29/18	30,163.25
Invoice: PAYROLL 6/23/18		PAYROLL 6/23/18	06/23/2018 EMPLOYER PICKUP		06/29/18	273,879.42
Invoice: PAYROLL 6/23/18		PAYROLL 6/23/18	06/23/2018 EMPLOYER RANGER PIO		06/29/18	41,996.53
			CHEC	CK 258	239 TOTAL:	541,667.36
58240 06/29/2018 PRTD 2593 ORLANDO BAKING CO Invoice: 180621317011		180621317011	06/21/2018 CONCESSION SS 6307-		06/29/18	48.55
Invoice: 180621125029		180621125029	06/21/2018 CONCESSION SS 6307-		06/29/18	56.42
Invoice: 180618299032		180618299032	06/18/2018 TOWELS/LINENS-SLEER		06/29/18	147.58
Invoice: 180614212052		180614212052	06/14/2018 CONCESSION SS 6307-			79.66
Invoice: 180615210046		180615210046	06/15/2018 CONCESSION SS 6307-		06/29/18	402.33
Invoice: 180621210043		180621210043	06/21/2018 CONCESSION SS 6307-		06/29/18	145.00
Invoice: 180621210500		180621210500	06/21/2018 CONCESSION SS 6307-		06/29/18	151.60
Invoice: 180621212056		180621212056	06/21/2018 CONCESSION SS 6307-			195.20
Invoice: 180618201028		180618201028	06/18/2018 CONCESSION SS 6307-		06/29/18	25.60
Invoice: 180621201025		180621201025	06/21/2018 CONCESSION SS 6307-		06/29/18	186.25
Invoice: 180622201011		180622201011	06/22/2018 CONCESSION SS 6307-		06/29/18	167.85
Invoice: 180623210029		180623210029	06/23/2018 CONCESSION SS 6307-		06/29/18	151.60



06/29/2018 08:33 | Cleveland Metroparks | P 30 | ask | A/P CASH DISBURSEMENTS | apcshdsb

CASH ACCOUNT: 0000000 1 CHECK NO CHK DATE TYPE	100000 Cash VENDOR NAME	VOUCHER INV	OICE	INV DATE	PO	CHECK RUN	NET
			INV	OICE DTL DESC			
Invoice: 1806142010	025	180	614201025 CON	06/14/2018 NCESSION SS 6307-		06/29/18	78.66
				CHEC	CK 2582	40 TOTAL:	1,836.30
258241 06/29/2018 PRTD Invoice: 264538	7734 OSBORNE MEDINA INC.	264	538 PRE	06/16/2018 ECAST BLOCKS	20182508	06/29/18	750.00
				CHEC	CK 2582	41 TOTAL:	750.00
258242 06/29/2018 PRTD Invoice: REFUND	999999 AMERICAN LIVER FOUN	D REF		05/25/2018 LKATHON-AMERICAN		06/29/18 NDATION	882.00
				CHEC	2K 2582	42 TOTAL:	882.00
258243 06/29/2018 PRTD Invoice: REFUND	999999 BAKER'S LOCAL 19-CE	R REF	UND GOL	05/15/2018 LF GIFT CARDS-BAK			3,400.00
				CHEC	2K 2582	43 TOTAL:	3,400.00
258244 06/29/2018 PRTD Invoice: REFUND	999999 BRIAN BOWLES	REF	UND SUM	06/12/2018 MMER DAY CAMP-BOW		06/29/18	35.00
				CHEC	2K 2582	44 TOTAL:	35.00
258245 06/29/2018 PRTD Invoice: REFUND	999999 DONNA STRIKE	REF	UND OAK	05/25/2018 GROVE PICNIC AR			225.00
				CHEC	2582	45 TOTAL:	225.00
258246 06/29/2018 PRTD Invoice: REFUND	999999 GREAT LAKES RACE TI	M REF	UND EME	04/25/2018 ERALD NECKLACE RE			180.00
				CHEC	2582	46 TOTAL:	180.00
258247 06/29/2018 PRTD Invoice: REFUND	999999 KAREN PIERCE	REF	UND LED	05/25/2018 DGE SHELTER RENTA		06/29/18 PIERCE	175.00
				CHEC	2K 2582	47 TOTAL:	175.00
258248 06/29/2018 PRTD Invoice: FOX 8 GOLE	7830 BRIAN KEITH OWENS F OUTING	FOX		06/26/2018 NNING TEAM PAYOUT		06/29/18	500.00



06/29/2018 08:33 | Cleveland Metroparks | A/P CASH DISBURSEMENTS | apcshdsb

CK RUN	PO CHECK RUN	INV DATE PO	INVOICE	NAME VO		ASH ACCOUNT: 0000000 1 CK NO CHK DATE TYPE
		OICE DTL DESC				
DTAL: 500	258248 TOTAL:	CHECK				
9/18 1,898	0182357 06/29/18	05/22/2018 201 TE COMPACTOR	2018-4190	PATRIOT CONTRACTORS	7625	258249 06/29/2018 PRTD Invoice: 2018-4190
DTAL: 1,898	258249 TOTAL:	CHECK				
9/18 355	0182169 06/29/18 ALLACE	06/22/2018 201 ICESSION SS 6307-WAI	500871-00	PECK FOOD SERVICE	2637	258250 06/29/2018 PRTD Invoice: 500871-00
9/18 416	0182169 06/29/18 UNTINGTON	06/07/2018 201 CESSION SS 6307-HUN	497739-00			Invoice: 497739-00
9/18 -17	0182169 06/29/18 UNTINGTON	06/15/2018 201 CESSION SS 6307-HUN	499270-0A			Invoice: 499270-0A
9/18 712	0182169 06/29/18 UNTINGTON	06/21/2018 201 CESSION SS 6307-HUN	500865-00			Invoice: 500865-00
9/18 514	0182169 06/29/18 UNTINGTON	06/14/2018 201 CESSION SS 6307-HUN	499270-00			Invoice: 499270-00
9/18 -16	0182169 06/29/18 UNTINGTON	06/08/2018 201 CESSION SS 6307-HUN	497739-0A			Invoice: 497739-0A
DTAL: 1,966	258250 TOTAL:	CHECK				
9/18 30,255	0160562 06/29/18 TIONS	06/21/2018 201 WAL BRIDGE INSPECTI	807730	PENNONI	2643	258251 06/29/2018 PRTD Invoice: 807730
OTAL: 30,255	258251 TOTAL:	CHECK				
9/18 230	0181101 06/29/18 ERWINS	06/16/2018 201 CESSION SS 6307-MEF	1029	PERLA PIEROGIES	3436	258252 06/29/2018 PRTD Invoice: 1029
OTAL: 230	258252 TOTAL:	CHECK				
9/18 2,372	06/29/18 ENTS	06/27/2018 CHASES/REIMBURSEMEN	6/27/18	PETTY CASH	2650	258253 06/29/2018 PRTD Invoice: 6/27/18
OTAL: 2,372	258253 TOTAL:	CHECK				
9/18 158	06/29/18	06/23/2018 LOYEE DEDUCTIONS	PAYROLL 6/23/18	PIONEER CREDIT RECOV		258254 06/29/2018 PRTD Invoice: PAYROLL 6/



 06/29/2018 08:33
 Cleveland Metroparks

 ask
 A/P CASH DISBURSEMENTS

158.12
1,339.00
1,339.00
774.35
2,429.26
5,626.56
2,093.44
4,400.94
2,005.12
1,628.12
1,184.87
11,133.90
1,574.76
32,851.32
589.00
589.00
589.00
589.00



06/29/2018 08:33 | Cleveland Metroparks | P 33 | apcshdsb | apcshdsb

K NO CHK DATE TYPE VENDOR NAME	VOUCHER	INVOICE	INV DATE	PO CHECK RUN	NET
			INVOICE DTL DESC		
Invoice: 10309269(8)			MEMBERSHIP-JOHNSON		
			CHECK	258257 TOTAL:	2,356.00
258258 06/29/2018 PRTD 7828 VICTOR Invoice: FOX 8 GOLF OUTING	PROKOP	FOX 8 GOLF OUT	ING 06/25/2018 20 WINNING TEAM PAYOUT	0182777 06/29/18	500.00
			CHECK	258258 TOTAL:	500.00
258259 06/29/2018 PRTD 2714 PROTECH Invoice: 299491	SECURITY INC	299491	04/01/2018 20 FIRE/ALALARM MONITOR	0181183 06/29/18 ING-BIG MET	105.00
			CHECK	258259 TOTAL:	105.00
258260 06/29/2018 PRTD 2726 PWE PRO Invoice: PERFORMER 6/28/18	DUCTIONS, LLC	PERFORMER 6/28	/18 06/19/2018 20 EDGEWATER LIVE-SPAZM	0182740 06/29/18 ATICS	2,000.00
			CHECK	258260 TOTAL:	2,000.00
258261 06/29/2018 PRTD 748 QUADSTA Invoice: 59394	R DIGITAL GUI	59394	06/13/2018 20 APPLE MACBOOK	0182526 06/29/18	1,148.00
			CHECK	258261 TOTAL:	1,148.00
258262 06/29/2018 PRTD 2773 REPROS Invoice: 1805-60396	INC.	1805-60396	05/21/2018 20 EUCLID BEACH STAGE BA	0182405 06/29/18 ANNERS	1,055.22
			CHECK	258262 TOTAL:	1,055.22
258263 06/29/2018 PRTD 2774 REPUBLI Invoice: 0224-007727925	C SERVICES #2	0224-007727925	05/31/2018 20 TRASH HAULING BID 608	0171943 06/29/18 33	955.36
Invoice: 0224-007727925		0224-007727925	05/31/2018 20 TRASH HAULING BID 608	0171683 06/29/18 33	80.00
Invoice: 0224-007727925		0224-007727925	05/31/2018 20 TRASH HAULING BID 608	0171844 06/29/18 33	30.00
Invoice: 0224-007727925		0224-007727925	05/31/2018 20 TRASH HAULING BID 608	0171865 06/29/18 33	46.00
Invoice: 0224-007727925		0224-007727925	05/31/2018 2 TRASH HAULING BID 608	0181023 06/29/18 33	78.00
Invoice: 0224-007727925		0224-007727925	05/31/2018 20 TRASH HAULING BID 608	0171683 06/29/18	38.00



06/29/2018 08:33 | Cleveland Metroparks | P 34 | A/P CASH DISBURSEMENTS | apcshdsb

NET	CHECK RUN	PO	INV DATE	INVOICE	VOUCHER	C DATE TYPE VENDOR NAME
			INVOICE DTL DESC			
503.43	06/29/18		05/31/2018 TRASH HAULING BID 6	0224-007727925		ce: 0224-007727925
616.01	06/29/18		05/31/2018 TRASH HAULING BID 6	0224-007727925		ce: 0224-007727925
676.18	06/29/18		05/31/2018 TRASH HAULING BID 6	0224-007727925		ce: 0224-007727925
126.00	06/29/18		05/31/2018 TRASH HAULING BID 6	0224-007727925		ce: 0224-007727925
44.00	06/29/18		05/31/2018 TRASH HAULING BID 6	0224-007727925		ce: 0224-007727925
9,958.48	06/29/18		05/31/2018 TRASH HAULING BID 6	0224-007727925		ce: 0224-007727925
16.00	06/29/18		05/31/2018 TRASH HAULING BID 6	0224-007727925		ce: 0224-007727925
112.00	06/29/18		05/31/2018 TRASH HAULING BID 6	0224-007727925		ce: 0224-007727925
3,452.58	06/29/18		05/31/2018 TRASH HAULING BID 6	0224-007727925		ce: 0224-007727925
16.00	06/29/18		05/31/2018 TRASH HAULING BID 6	0224-007727925		ce: 0224-007727925
12.00	06/29/18		05/31/2018 TRASH HAULING BID 6	0224-007727925		ce: 0224-007727925
30.00	06/29/18		05/31/2018 TRASH HAULING BID 6	0224-007727925		ce: 0224-007727925
46.00	06/29/18	20181711	05/31/2018 TRASH HAULING BID 6	0224-007727925		ce: 0224-007727925
24.00	06/29/18	20171822	05/31/2018 TRASH HAULING BID 6	0224-007727925		ce: 0224-007727925
16,860.04	263 TOTAL:		CHEC			50. 0221 007727723
1,434.56	06/29/18	20182772	04/12/2018 UNIFORMS BID 6309	60344847	ALL AMERICAN	/29/2018 PRTD 6860 RIDDELL/ALL A
1,434.56	264 TOTAL:	'K 2582	CHEC			



 06/29/2018 08:33
 Cleveland Metroparks

 ask
 A/P CASH DISBURSEMENTS

 apcshdsb

ASH ACCOUNT: 0000000 100000 CK NO CHK DATE TYPE VENDOR N		INVOICE		INV D	DATE	PO	CHECK RUN	NET
			INVOICE	DTL DE	sc			
258265 06/29/2018 PRTD 7829 W. Invoice: FOX 8 GOLF OUTING	ALTER ROBERTSON	FOX 8 GOLF	OUTING WINNING				8 06/29/18	500.00
					CHEC	K 25	3265 TOTAL:	500.00
258266 06/29/2018 PRTD 2811 R Invoice: MAY 2018	OYALTON CAR WASH	MAY 2018	CAR WASH		2018	2018143	7 06/29/18	42.00
					CHEC	K 25	3266 TOTAL:	42.00
258267 06/29/2018 PRTD 6311 S. Invoice: 772672	ANSON COMPANY	772672	CONCESSI				0 06/29/18	1,056.25
Invoice: 773028		773028	CONCESSI				0 06/29/18	14.00
Invoice: 770022		770022	CONCESSI				0 06/29/18 HHOUSE	135.25
Invoice: 770033		770033	CONCESSI				0 06/29/18	1,115.75
Invoice: 771239		771239	CONCESSI				0 06/29/18	236.00
Invoice: 769547		769547	CONCESSI				0 06/29/18	319.00
Invoice: 773810		773810	CONCESSI				0 06/29/18	644.50
Invoice: 773145		773145	CONCESSI				0 06/29/18 HHOUSE	197.00
Invoice: 771101		771101	CONCESSI				0 06/29/18	32.00
Invoice: 770650		770650	CONCESSI				0 06/29/18	174.00
Invoice: 768462		768462	CONCESSI				0 06/29/18	105.00
Invoice: 769020		769020	CONCESSI				0 06/29/18	40.00
Invoice: 771623		771623	CONCESSI				0 06/29/18	129.25



 06/29/2018 08:33
 Cleveland Metroparks

 ask
 A/P CASH DISBURSEMENTS

 apcshdsb

NET	CHECK RUN	PO	INV DATE	INVOICE	VOUCHER	€NDOR	ATE TYPE VI	CK NO CHK DA
			OICE DTL DESC					
39.00	0 06/29/18		06/20/2018 ICESSION SS 6307	772665			772665	Invoice:
293.50	0 06/29/18		06/22/2018 ICESSION SS 6307	773789			773789	Invoice:
212.00	0 06/29/18	20181160 ENM	06/11/2018 ICESSION SS 6307	768461			768461	Invoice:
179.00	0 06/29/18		06/26/2018 ICESSION SS 6307	771835			771835	Invoice:
238.25	0 06/29/18		06/21/2018 ICESSION SS 6307	773146			773146	Invoice:
5,159.75	8267 TOTAL:	ĽK 258	CHE					
44.52	6 06/29/18	20171706	06/18/2018 NTING SERVICES	0000238479	BLUEPRINT INC	820	/2018 PRTD 0000238479	58268 06/29/ Invoice:
44.52	8268 TOTAL:	K 258	CHE					
19.50			06/13/2018 FE SERVICES-EW 1	824413	VICE WET GRINDING	825		58269 06/29/ Invoice:
38.50	2 06/29/18		06/19/2018 FE SERVICES-MER	826646			826646	Invoice:
26.00	2 06/29/18		06/20/2018 FE SERVICES-E 5	826907			826907	Invoice:
25.00	2 06/29/18		06/14/2018 ICESSION SS 6307	824845			824845	Invoice:
26.00	2 06/29/18		06/13/2018 FE SERVICES-E 5	824366			824366	Invoice:
19.50			06/20/2018 FE SERVICES-EW 1	826979			826979	Invoice:
154.50	8269 TOTAL:	K 258	CHE					
430.00	4 06/29/18	20182664	06/15/2018 IGICIDE BID 6315	86502247	EONE LANDSCAPE SU	2877	/2018 PRTD 86502247	58270 06/29/ Invoice:
217.00	4 06/29/18		06/15/2018 BICIDE/MISC BID	86500885			86500885	Invoice:
164.00	6 06/29/18	20182316	06/15/2018	86502130				



06/29/2018 08:33 | Cleveland Metroparks | P 37 | apcshdsb

CK NO CHK DATE TYPE VENDOR N	IAME VOUCHER	R INVOICE	INV DATE	PO	CHECK RUN	NET
			INVOICE DTL DESC			
Invoice: 86502130			MISC TURF SUPPLIES	BID 6315		
Invoice: 86580197		86580197	06/19/2018 MISC TURF SUPPLIES		06/29/18	952.00
Invoice: 86580150		86580150	06/19/2018 INSECTICIDE BID 633		06/29/18	3,520.00
Invoice: 86566243		86566243	06/19/2018 FERTILIZER BID 6315		06/29/18	188.00
			CHEC	CK 2582	270 TOTAL:	5,471.00
258271 06/29/2018 PRTD 2900 S Invoice: 0136245-IN	SOUND COM	0136245-IN	06/19/2018 WELCOME PLAZA A/V	20181427	06/29/18	6,428.80
Invoice: 0136246-IN		0136246-IN	06/19/2018 ASIAN HIGHLANDS A/V		06/29/18	17,950.00
			СНЕС	CK 2582	271 TOTAL:	24,378.80
258272 06/29/2018 PRTD 2908 S Invoice: 10824	OUTHWEST COMPANIES	10824	06/04/2018 CEILING PAINTING-MA		06/29/18	2,740.00
			CHEC	CK 2582	272 TOTAL:	2,740.00
258273 06/29/2018 PRTD 870 S Invoice: 6/27/18	PECIAL PURCHASE ACC	6/27/18	06/27/2018 SPECIAL PURCHASES		06/29/18	5,469.00
			CHEC	CK 2582	273 TOTAL:	5,469.00
258274 06/29/2018 PRTD 7939 S Invoice: 4/20/18 RRNC TRIP	T MICHAEL PTU	4/20/18 RRNC TR	RIP 06/26/2018 BUS VOUCHER PROGRAM		06/29/18	150.00
			CHEC	CK 2582	274 TOTAL:	150.00
258275 06/29/2018 PRTD 899 S Invoice: RG 2525301	WANK MOTION PICTURE	RG 2525301	06/22/2018 MOTION PICTURE LICE		06/29/18	613.00
			СНЕС	CK 2582	275 TOTAL:	613.00
258276 06/29/2018 PRTD 3002 S Invoice: 115971122	SYSCO FOOD SERVICES	115971122	06/15/2018 CONCESSION COOP 62			214.40
Invoice: 115983002		115983002	06/22/2018 CONCESSION COOP 62			2,946.21



CASH ACCOUNT: 0000000 10000 HECK NO CHK DATE TYPE VENI		VOUCHER	INVOICE	INV DATE	PO	CHECK RUN	NET
				INVOICE DTL DESC			
Invoice: 115875813			115875813	04/23/2018 CONCESSION COOP 62			-62.52
Invoice: 115912864			115912864	05/11/2018 PAPER PRODUCTS SS		06/29/18	-27.58
Invoice: 115968871			115968871	06/13/2018 CONCESSION COOP 62			939.93
Invoice: 115970519			115970519	06/14/2018 PAPER PRODUCTS SS			158.33
Invoice: 115970519*			115970519*	06/14/2018 CONCESSION COOP 62			326.10
Invoice: 115970341			115970341	06/14/2018 CONCESSION COOP 62			2,777.53
Invoice: 115979202			115979202	06/20/2018 CONCESSION COOP 62			1,200.45
				CHE	CK 2582	276 TOTAL:	8,472.85
258277 06/29/2018 PRTD '	773 RESIDEX LLC		INV984507	06/21/2018 HERBICIDE BID 6315		06/29/18	475.00
				СНЕ	CK 2582	277 TOTAL:	475.00
258278 06/29/2018 PRTD 34 Invoice: TA54102	428 TERRACON CONSULTANTS	5	TA54102	05/18/2018 EUCLID BEACH PIER	20182674	06/29/18	3,221.00
				CHE	CK 2582	278 TOTAL:	3,221.00
258279 06/29/2018 PRTD 30 Invoice: APPL.#9 RFP 62			APPL.#9 RFP 624	43-B 04/30/2018 ZOO ASIAN HIGHLAND			867,897.63
				CHE	CK 2582	279 TOTAL:	867,897.63
258280 06/29/2018 PRTD 9		2	PAYROLL 6/23/18	8 06/23/2018 EMPLOYEE DEDUCTION		06/29/18	60.40
				CHE	CK 2582	280 TOTAL:	60.40
258281 06/29/2018 PRTD 9	936 THREE-Z-INC		0191340-IN	04/09/2018 MULCH BID 6274	20182037	06/29/18	471.75



 06/29/2018 08:33
 Cleveland Metroparks
 P 39

 ask
 A/P CASH DISBURSEMENTS
 apcshdsb

CASH ACCOUNT: 0000000 100000 Cash CHECK NO CHK DATE TYPE VENDOR NAME	VOUCHER	INVOICE		INV DATE	PO	C	CHECK RUN	NET
			INVOIC	E DTL DESC				
				СН	ECK	258281	l TOTAL:	471.75
258282 06/29/2018 PRTD 3061 TIME WARNER CABLE-NE Invoice: 01042-308456701-4001		01042-308456701		06/19/201 SERVICES-SH			6/29/18	83.80
Invoice: 01042-308456701-4001		01042-308456701		06/19/201 ET-SHAWNEE	8 201	81143 06	6/29/18	79.98
				СН	ECK	258282	2 TOTAL:	163.78
258283 06/29/2018 PRTD 3061 TIME WARNER CABLE-NE Invoice: 01042-229599802-6001		01042-229599802		06/23/201 ET-WILDWOOD		81143 06	6/29/18	91.78
				СН	ECK	258283	3 TOTAL:	91.78
258284 06/29/2018 PRTD 3061 TIME WARNER CABLE-NE Invoice: 01042-327784801-5001		01042-327784801		06/24/201 PHONE-WATER			6/29/18	200.09
				СН	ECK	258284	4 TOTAL:	200.09
258285 06/29/2018 PRTD 948 TOWER OPTICAL CO., I Invoice: 6/15-6/21/18		6/15-6/21/18	TELESC	06/22/201 OPE RENTAL	8	06	6/29/18	47.43
Invoice: 6/8-6/14/18		6/8-6/14/18	TELESC	06/19/201 OPE RENTAL	8	06	6/29/18	70.83
Invoice: 5/25-5/31/18		5/25-5/31/18	TELESC	05/31/201 OPE RENTAL	8	06	6/29/18	61.11
				СН	ECK	258285	5 TOTAL:	179.37
258286 06/29/2018 PRTD 3091 TRIMARK SS KEMP & CO Invoice: 26703		26703	SMALLW	06/19/201 ARES-MERWIN		81237 06	6/29/18	84.00
				СН	ECK	258286	5 TOTAL:	84.00
258287 06/29/2018 PRTD 3091 TRIMARK SS KEMP - CL Invoice: 26772	ı	26772	SMALLW	06/19/201 ARES-E 55TH		81237 06	6/29/18	463.22
Invoice: 26773		26773	SMALLW	06/19/201 ARES-EW BEA			6/29/18	1,581.49
Invoice: 26628		26628	SMALLW	06/19/201 ARES-ENM	8 201	81237 06	6/29/18	54.00
		26324		06/15/201	8 201	81237 06	6/29/18	853.97



06/29/2018 08:33 | Cleveland Metroparks | P 40 ask | A/P CASH DISBURSEMENTS | apcshdsb

CASH ACCOUNT: 0000000 100000 Cash HECK NO CHK DATE TYPE VENDOR NAME	VOUCHER	INVOICE	INV DATE	PO	CHECK RUN	NET
			INVOICE DTL DESC			
Invoice: 26324			SMALLWARES-ENM			
Invoice: 26325		26325	06/15/2018 SMALLWARES-ENM	20181237	06/29/18	17.26
Invoice: 24123		24123	06/07/2018 SMALLWARES-MERWINS	20181237	06/29/18	578.09
Invoice: 22325		22325	05/30/2018 SMALLWARES-MERWINS		06/29/18	788.43
Invoice: 25362		25362	06/13/2018 SMALLWARES-MERWINS	20181237	06/29/18	909.80
Invoice: 25734		25734	06/14/2018 SMALLWARES-MERWINS	20181237	06/29/18	920.53
Invoice: 29000		29000	06/25/2018 SMALLWARES-E 55TH	20181237	06/29/18	522.38
Invoice: 28994		28994	06/25/2018 SMALLWARES-EW BEAC		06/29/18	133.83
Invoice: 29492		29492	06/26/2018 SMALLWARES-MERWINS	20181237	06/29/18	362.49
			CHE	CK 2582	287 TOTAL:	7,185.49
258288 06/29/2018 PRTD 7257 TUCSON, INC. Invoice: APPL.#1 BID 6328		APPL.#1 BID 632	8 05/24/2018 SENECA GOLF COURSE			198,355.26
			CHE	CK 2582	288 TOTAL:	198,355.26
258289 06/29/2018 PRTD 965 ULTRASTEEL CORP Invoice: F59375		F59375	06/21/2018 ASPHALT PAVING MAC			475.00
			CHE	CK 2582	289 TOTAL:	475.00
258290 06/29/2018 PRTD 3130 UNITED NEGRO COLLE Invoice: PAYROLL 6/23/18	GE	PAYROLL 6/23/18	06/23/2018 EMPLOYEE DEDUCTION		06/29/18	43.69
			CHE	CK 2582	290 TOTAL:	43.69
258291 06/29/2018 PRTD 5665 UNITED RENTALS (NO Invoice: 157337273-002	RT	157337273-002	06/15/2018 TOILET RENTAL BID			70.00
Invoice: 157337332-002		157337332-002	06/15/2018 TOILET RENTAL BID			180.00



06/29/2018 08:33 | Cleveland Metroparks | A/P CASH DISBURSEMENTS | apcshdsb

CASH ACCOUNT: 0000000 100000 Cash CHECK NO CHK DATE TYPE VENDOR NAME	VOUCHER	INVOICE	INV D	ATE	PO	CHECK RUN	NET
			INVOICE DTL DE	sc			
Invoice: 157289150-002		157289150-002	06/14/ TOILET RENTAL			24 06/29/18 LLCREEK	110.00
Invoice: 152088676-009		152088676-009				47 06/29/18 LLY PICNIC AREA	72.00
Invoice: 152088370-009		152088370-009	06/14/ TOILET RENTAL			47 06/29/18 EEN RD	72.00
Invoice: 157718158-001		157718158-001	06/11/ TOILET RENTAL			60 06/29/18 WER EW	1,080.00
Invoice: 157718158-003		157718158-003	06/21/ TOILET RENTAL			60 06/29/18 WER EW	-540.00
Invoice: 152088571-009		152088571-009	06/16/ TOILET RENTAL			47 06/29/18 LDWOOD	144.00
Invoice: 152206766-009		152206766-009				49 06/29/18 KE PICNIC AREA	330.00
Invoice: 157488082-001		157488082-001	06/19/ TOILET RENTAL			49 06/29/18 KE PICNIC	360.00
				CHEC	CK 2	58291 TOTAL:	1,878.00
258292 06/29/2018 PRTD 971 UNITED WAY OF GREATE Invoice: PAYROLL 6/23/18		PAYROLL 6/23/18	06/23/ EMPLOYEE DEDUC			06/29/18	299.59
				CHEC	CK 2	58292 TOTAL:	299.59
258293 06/29/2018 PRTD 7937 USA TODAY Invoice: Y0269173		Y0269173	05/18/ ADVERTISING SS			87 06/29/18	5,800.00
				CHEC	CK 2	58293 TOTAL:	5,800.00
258294 06/29/2018 PRTD 977 UTZ QUALITY FOODS, I Invoice: 071931920		071931920	06/22/ CONCESSION SS		201817	20 06/29/18	82.88
Invoice: 104309530		104309530	06/21/ CONCESSION SS			47 06/29/18	141.16
Invoice: 102912067		102912067	06/21/ CONCESSION SS			98 06/29/18 E	140.24
Invoice: 103809960		103809960	06/19/ CONCESSION SS			98 06/29/18	74.80



06/29/2018 08:33 | Cleveland Metroparks | P 42 ask | A/P CASH DISBURSEMENTS | apcshdsb

ASH ACCOUNT: 0000000 100000 Cash CK NO CHK DATE TYPE VENDOR NAME	VOUCHER	INVOICE	INV	DATE	PO	CHECK RUN	NET
			INVOICE DTL I	DESC			
Invoice: 078922194		078922194	06/14 CONCESSION SS			06/29/18	183.48
Invoice: 103809899		103809899	06/12 CONCESSION SS			06/29/18	101.26
Invoice: 104309478		104309478	06/29 CONCESSION SS			06/29/18	158.28
				CHEC	K 258	294 TOTAL:	882.10
258295 06/29/2018 PRTD 3171 VAN AUKEN AKINS ARCH Invoice: 18162		18162	04/29 GORILLA EXHIP		20173011	06/29/18	300.10
				CHEC	258.	295 TOTAL:	300.10
258296 06/29/2018 PRTD 983 VASU COMMUNICATIONS, Invoice: 113000013-1		113000013-1	06/04 MOBILE RADIO			06/29/18	267.50
Invoice: 121000663-1		121000663-1	06/18 PORTABLE RAD		20182530	06/29/18	735.00
				CHEC	258	296 TOTAL:	1,002.50
258297 06/29/2018 PRTD 3177 VERIZON WIRELESS Invoice: 386113048-00006		386113048-00006	06/23 TELEPHONE 5/2			06/29/18	760.09
				CHEC	K 258	297 TOTAL:	760.09
258298 06/29/2018 PRTD 3177 VERIZON WIRELESS Invoice: 986119795-00001		986119795-00001	06/23 TELEPHONE 5/2			06/29/18	9,975.33
Invoice: 986119795-00001		986119795-00001	06/23 GALAXY S9-SYI		20181194	06/29/18	299.99
				CHEC	K 258	298 TOTAL:	10,275.32
258299 06/29/2018 PRTD 3177 VERIZON WIRELESS Invoice: 442187924-00001		442187924-00001	06/19 MACHINE TO MA				40.57
				CHEC	258	299 TOTAL:	40.57
258300 06/29/2018 PRTD 3177 VERIZON WIRELESS Invoice: 442187530-00002		442187530-00002	06/19 CISCO ROUTER			06/29/18	42.12



06/29/2018 08:33 | Cleveland Metroparks | P 43 | ask | A/P CASH DISBURSEMENTS | apcshdsb

CASH ACCOUNT: 0000000 1000 CHECK NO CHK DATE TYPE VEN		VOUCHER	INVOICE	INV DATE	PO	CHECK RUN	NET
				INVOICE DTL DESC			
				CHECK	K 25	58300 TOTAL:	42.12
258301 06/29/2018 PRTD 3 Invoice: 9816882444	197 GRAINGER		9816882444	06/13/2018 2 JANITORIAL SUPPLIES			1,979.51
				CHECK	K 25	58301 TOTAL:	1,979.51
258302 06/29/2018 PRTD 5 Invoice: I55776145	090 W.B. MASON CO., INC		I55776145	06/07/2018 2 PAPER PRODUCTS BID 6		79 06/29/18	146.84
				CHECK	K 25	58302 TOTAL:	146.84
258303 06/29/2018 PRTD 5 Invoice: 180530	422 WDM ARCHITECTS, P.A		180530	06/08/2018 2 GORILLA YARD ENCLOSU		51 06/29/18	1,340.00
				CHECK	K 25	58303 TOTAL:	1,340.00
258304 06/29/2018 PRTD 3 Invoice: 16975	574 WHOLE SHOP INC		16975	06/13/2018 2 BACKER PLATES SIGNS		51 06/29/18	260.00
				CHECK	K 25	58304 TOTAL:	260.00
258305 06/29/2018 PRTD 3 Invoice: 4525404486	263 WILSON SPORTING GOOD	D	4525404486	06/15/2018 2 MDSE FOR RESALE	2018174	17 06/29/18	64.06
				CHECK	K 25	8305 TOTAL:	64.06
258306 06/29/2018 PRTD 6 Invoice: 207194	225 WINCRAFT INC		207194	05/25/2018 2 GOLF ACCESSORIES	2018232	28 06/29/18	109.96
				CHECK	K 25	8306 TOTAL:	109.96
258307 06/29/2018 PRTD 3 Invoice: 330-278-4544	264 WINDSTREAM		330-278-4544	06/25/2018 2 TELEPHONE 6/22-7/21/		35 06/29/18	210.96
Invoice: 330-278-4691			330-278-4691	06/25/2018 2 TELEPHONE 6/22-7/21/		35 06/29/18	85.24
Invoice: 330-278-7618			330-278-7618	06/25/2018 2 TELEPHONE 6/22-7/21/		35 06/29/18	70.00
				CHECK	K 25	8307 TOTAL:	366.20



06/29/2018 08:33 | Cleveland Metroparks | A/P CASH DISBURSEMENTS | apcshdsb

CASH ACCOUNT: 0000000 10 CHECK NO CHK DATE TYPE V	0000 Cash ENDOR NAME	VOUCHER INVOICE	INV DATE PO CHECK RUN NET
258308 06/29/2018 PRTD Invoice: 7/10/18	1044 BRENDA ZEIGLER	7/10/18	06/25/2018 20182775 06/29/18 125.00 GPC BEGINNER LEVEL URBAN LINE DANCE INSTRUCTOR
258309 06/29/2018 PRTD Invoice: 7/17/18	1044 BRENDA ZEIGLER	7/17/18	CHECK 258308 TOTAL: 125.00 06/25/2018 20182775 06/29/18 125.00 GPC BEGINNER LEVEL URBAN LINE DANCE INSTRUCTOR
258310 06/29/2018 PRTD Invoice: 7/18/18	1044 BRENDA ZEIGLER	7/18/18	CHECK 258309 TOTAL: 125.00 06/25/2018 20182775 06/29/18 125.00 EUCLID BEACH BEGINNER LEVEL URBAN LINE DANCE
258311 06/29/2018 PRTD	1044 BRENDA ZEIGLER	7/24/18	CHECK 258310 TOTAL: 125.00 06/25/2018 20182775 06/29/18 125.00
Invoice: 7/24/18	1044	5,05,42	GPC BEGINNER LEVEL URBAN LINE DANCE INSTRUCTOR CHECK 258311 TOTAL: 125.00
258312 06/29/2018 PRTD Invoice: 7/25/18	1044 BRENDA ZEIGLER	7/25/18	06/25/2018 20182775 06/29/18 125.00 EUCLID BEACH BEGINNER LEVEL URBAN LINE DANCE CHECK 258312 TOTAL: 125.00
258313 06/29/2018 PRTD Invoice: 7/31/18	1044 BRENDA ZEIGLER	7/31/18	06/25/2018 20182775 06/29/18 125.00 GPC BEGINNER LEVEL URBAN LINE DANCE INSTRUCTOR CHECK 258313 TOTAL: 125.00
258314 06/29/2018 PRTD Invoice: 173148	3309 ZONE ENTERTAINMENT	173148	06/24/2018 20181681 06/29/18 1,230.00 DJ FOR KIDS DAYS 1,230.00



06/29/2018 08:33 ask

Cleveland Metroparks
A/P CASH DISBURSEMENTS

P 45 apcshdsb

NUMBER OF CHECKS 212 *** CASH ACCOUNT TOTAL *** 3,185,922.87

AMOUNT

COUNT TOTAL PRINTED CHECKS 212 3,185,922.87

*** GRAND TOTAL *** 3,185,922.87



07/06/2018 09:23 | Cleveland Metroparks | P 1 | ask | A/P CASH DISBURSEMENTS | apcshdsb

SH ACCOUNT: 0000000 1000 K NO CHK DATE TYPE VEN	DOR NAME	VOUCHER	INVOICE	INV DATE	PO	CHECK RUN	NET
				INVOICE DTL DESC			
58315 07/06/2018 PRTD 1 Invoice: 00673	059 A N J BAIT AND TACKL		00673	06/13/2018 EN MARINA BAIT FOR		07/06/18	126.00
				CHEC	CK 2583	315 TOTAL:	126.00
58316 07/06/2018 PRTD 7 Invoice: 12950201366	135 ABARTA COCA COLA BEV		12950201366	06/21/2018 EBH RESTAURANT RFP‡		07/06/18	1,938.89
Invoice: 12955200445			12955200445	06/08/2018 EN MARINA RFP#5516	20181960	07/06/18	232.10
Invoice: 12981200808			12981200808	06/21/2018 EN MARINA RFP#5516	20181960	07/06/18	944.71
Invoice: 12983201078			12983201078	06/14/2018 EN MARINA RFP#5516	20181960	07/06/18	288.55
Invoice: 12950201368			12950201368	06/21/2018 EDGEWATER PIER CONC			492.50
Invoice: 12950201369			12950201369	06/21/2018 EDGEWATER PIER CONC	20182132 CESSION RE	07/06/18 P#5516	-100.00
Invoice: 12981200851			12981200851	06/27/2018 SHAWNEE CONCESSION		07/06/18	1,207.22
Invoice: 12984201000			12984201000	06/29/2018 NCNC NATURESHOP RFF		07/06/18	205.36
Invoice: 12999201140			12999201140	06/28/2018 BIG MET CONCESSION		07/06/18	1,195.62
Invoice: 12999201141			12999201141	06/28/2018 BIG MET CONCESSION		07/06/18	-200.00
Invoice: 13000201020			13000201020	06/26/2018 SENECA CONCESSION F		07/06/18	816.66
Invoice: 13000201041			13000201041	06/28/2018 SENECA CONCESSION F		07/06/18	212.80
Invoice: 12990201037			12990201037	06/27/2018 SLEEPY CONCESSION F		07/06/18	663.97
				CHEC	CK 2583	316 TOTAL:	7,898.38
58317 07/06/2018 PRTD Invoice: 161030706	32 ADVANCED FRYER SOLUT		161030706	06/22/2018 MERWIN'S WHARF FRYE			222.00
			161030726	06/29/2018	20181129	07/06/18	62.00



 07/06/2018 09:23
 Cleveland Metroparks

 ask
 A/P CASH DISBURSEMENTS

 P 2

 apcshdsb

CASH ACCOUNT: 0000000 100000 Cash CHECK NO CHK DATE TYPE VENDOR NAME	VOUCHER	INVOICE	INV D	ATE	PO	CHECK RUN	NET
			INVOICE DTL DE	sc			
Invoice: 161030726			MERWIN'S WHARF	FRYER	MGMT SI	ERVICE	
Invoice: 161032629		161032629	06/22/ E.55TH FRYER M			07/06/18	72.00
Invoice: 161032630		161032630	06/22/ EBH FRYER MGMT			07/06/18	72.00
Invoice: 161032631		161032631	06/22/ ENM FRYER MGMT			07/06/18	158.40
Invoice: 161032650		161032650	06/29/ E.55TH FRYER M			07/06/18	72.00
Invoice: 161032652		161032652	06/29/ EBH FRYER MGMT			07/06/18	72.00
Invoice: 161035508		161035508	06/26/ MERWIN'S WHARF			07/06/18 ERVICE	190.00
Invoice: 161037226		161037226	06/26/ E.55TH FRYER M			07/06/18	200.00
Invoice: 161037227		161037227	06/26/ EBH FRYER MGMT			07/06/18	200.00
				CHECK	2583	317 TOTAL:	1,320.40
258318 07/06/2018 PRTD 1115 AGILE NETWORK BUILDE Invoice: 59895		59895	06/30/ AGILE FOR EWBH			07/06/18	498.00
				CHECK	2583	318 TOTAL:	498.00
258319 07/06/2018 PRTD 3371 AMAZON CAPITAL SERVI Invoice: 1PDK-QNVR-JGGP		1PDK-QNVR-JGGP	07/03/ PORTABLE SPEAK		20182783	07/06/18	2,598.00
				CHECK	2583	319 TOTAL:	2,598.00
258320 07/06/2018 PRTD 1197 ARAMARK SERVICES INC Invoice: 630625300-001947		630625300-00194	7 06/20/ BOARD MEETING			07/06/18	60.00
Invoice: 630625300-001948		630625300-00194	8 06/20/ AUDIT COMMITTE			07/06/18	60.00
Invoice: 630625300-001965		630625300-00196	5 06/27/ WVIZ KIDS DAY			07/06/18 23/18	168.36
Invoice: 630625300-001968		630625300-00196	8 06/27/ WVIZ KIDS DAY			07/06/18 24/18	168.36



 07/06/2018 09:23
 Cleveland Metroparks
 P 3

 ask
 A/P CASH DISBURSEMENTS
 apcshdsb

CASH ACCOUNT: 0000000 100000 Cash CHECK NO CHK DATE TYPE VENDOR NAME	VOUCHER	INVOICE	INV DATE	PO	CHECK RUN	NET
			INVOICE DTL DESC			
			CHE	CK 25	58320 TOTAL:	456.72
258321 07/06/2018 PRTD 1199 ARAMARK UNIFORM S Invoice: 995972587	SERV	995972587	06/26/2018 EN MARINA/RESTAURA		04 07/06/18 SERVICE	30.30
Invoice: 995973138		995973138	06/27/2018 MERWIN'S WHARF MAT		04 07/06/18 E	8.08
Invoice: 995973168		995973168	06/27/2018 SHAWNEE MAT SERVIC		13 07/06/18	7.10
Invoice: 995973663		995973663	06/28/2018 CANAL MAT SERVICE	201724	33 07/06/18	10.95
			CHE	CK 25	58321 TOTAL:	56.43
258322 07/06/2018 PRTD 79 ARMS TRUCKING COM Invoice: PSINV217890	MPAN	PSINV217890	06/20/2018 TOPDRESSING BID 62		10 07/06/18	1,074.69
Invoice: PSINV218061		PSINV218061	06/23/2018 TOPDRESSING BID 62		06 07/06/18	1,201.18
			CHE	CK 25	58322 TOTAL:	2,275.87
258323 07/06/2018 PRTD 82 RESCUE ROOTER Invoice: 1099733		1099733	05/24/2018 BACKFLOW TESTING-SI		32 07/06/18	97.00
			CHE	CK 25	58323 TOTAL:	97.00
258324 07/06/2018 PRTD 1225 AT & T Invoice: 216 381-7218 872 1		216 381-7218	872 1 06/25/2018 TELEPHONE 6/25-7/2		56 07/06/18	94.60
Invoice: 216 431-3280 467 5		216 431-3280	467 5 06/22/2018 TELEPHONE 6/22-7/2		56 07/06/18	86.33
Invoice: 216 641-1864 337 2		216 641-1864	337 2 06/25/2018 TELEPHONE 6/25-7/2		56 07/06/18	343.14
Invoice: 216 641-8350 214 9		216 641-8350	214 9 06/25/2018 TELEPHONE 6/25-7/2		56 07/06/18	172.66
Invoice: 440 333-0305 189 6		440 333-0305	189 6 06/25/2018 TELEPHONE 6/25-7/2	2017230 4/18	56 07/06/18	223.61
Invoice: 440 546-1555 893 5		440 546-1555	893 5 06/22/2018 TELEPHONE 6/22-7/2		56 07/06/18	259.77



07/06/2018 09:23 | Cleveland Metroparks | P 4 | ask | A/P CASH DISBURSEMENTS | apcshdsb

CASH ACCOUNT: 0000000 100000 Cash CHECK NO CHK DATE TYPE VENDOR NAME	VOUCHER INVOICE	INV DATE	PO CHECK	RUN NET
		INVOICE DTL DESC		
Invoice: 440 546-7797 470 7	440 546-7797 4	170 7 06/22/2018 TELEPHONE 6/22-7/21	20172366 07/06/ /18	18 157.30
Invoice: 440 617-9343 289 5	440 617-9343 2	289 5 06/22/2018 TELEPHONE 6/22-7/21		18 94.60
Invoice: 440 842-3312 684 1	440 842-3312 6	584 1 06/22/2018 TELEPHONE 6/22-7/21		18 258.00
Invoice: 440 887-1964 770 8	440 887-1964 7	770 8 06/22/2018 TELEPHONE 6/22-7/21		18 257.91
Invoice: 216 961-9178 021 8	216 961-9178 0	021 8 06/22/2018 TELEPHONE 6/22-7/21		18 381.81
Invoice: 440 248-5919 119 0	440 248-5919 1	119 0 06/19/2018 TELEPHONE 6/19-7/18		18 326.88
Invoice: 216 531-9110 919 5	216 531-9110 9	919 5 06/28/2018 TELEPHONE 6/28-7/27		18 47.30
Invoice: 216 531-0319 976 3	216 531-0319 9	976 3 06/28/2018 TELEPHONE 6/28-7/27		18 94.60
Invoice: 440 891-3775 613 7	440 891-3775 6	513 7 06/28/2018 TELEPHONE 6/28-7/27		18 359.62
Invoice: 440 243-6103 742 4	440 243-6103 7	742 4 06/28/2018 TELEPHONE 6/28-7/27		18 41.42
Invoice: 216 398-9797 041 2	216 398-9797 0	041 2 06/28/2018 TELEPHONE 6/28-7/27		18 41.15
Invoice: 216 941-9672 838 8	216 941-9672 8	338 8 06/28/2018 TELEPHONE 6/28-7/27		18 98.62
		CHEC	к 258324 тот	AL: 3,339.32
258325 07/06/2018 PRTD 1225 AT & T Invoice: 831-000-3818 543	831-000-3818 5	543 06/19/2018 TELEPHONE 6/19/18	20172366 07/06/	18 289.47
		CHEC	к 258325 тот	AL: 289.47
258326 07/06/2018 PRTD 1225 AT & T Invoice: 831-000-3818 538	831-000-3818 5	06/19/2018 TELEPHONE 6/19/18	20172366 07/06/	18 2,283.08
		CHEC	к 258326 тот	AL: 2,283.08



 07/06/2018 09:23
 Cleveland Metroparks

 ask
 A/P CASH DISBURSEMENTS

CASH ACCOUNT: 0000000 100000 HECK NO CHK DATE TYPE VENDOR	Cash NAME	VOUCHER	INVOICE		INV DATE	PO	CHECK RUN	NET
				INVOICE	DTL DESC			
258327 07/06/2018 PRTD 1240 Invoice: 2016	AUSTRALIAN OUTBACK P		2016	EUCALYPT	06/15/2018 TUS BROWSE S		07/06/18	802.00
					CHEC	CK 2583	327 TOTAL:	802.00
258328 07/06/2018 PRTD 108 Invoice: EGBE-000175-0000			EGBE-000175-0		06/29/2018 /23-5/22/18	20181164	07/06/18	28.44
Invoice: EGBE-018753-0000	-01		EGBE-018753-0		06/29/2018 /23-5/22/18	20181164	07/06/18	412.89
Invoice: EGBE-18753A-0000	-01		EGBE-18753A-0		06/29/2018 /6-5/4/18	20181164	07/06/18	245.43
Invoice: WILS-000197-0000	-01		WILS-000197-00		06/29/2018 /23-5/22/18	20181164	07/06/18	28.44
					CHEC	CK 2583	328 TOTAL:	715.20
258329 07/06/2018 PRTD 1356 Invoice: 4065	CHRISTOPHER'S CLOTHI		4065	NON-BID	06/11/2018 UNIFORM JAC		07/06/18	230.00
Invoice: 4070			4070	NON-BID	06/20/2018 UNIFORM JAC		07/06/18	184.00
Invoice: 4090			4090	UNIFORM	06/29/2018 BID 6309	20181401	07/06/18	240.25
Invoice: 4091			4091	UNIFORM	06/29/2018 BID 6309	20181808	07/06/18	124.50
Invoice: 4096			4096	UNIFORM	06/28/2018 BID 6309	20181709	07/06/18	20.25
Invoice: 4067			4067	UNIFORM	06/15/2018 BID 6309	20182042	07/06/18	1,104.00
					CHEC	CK 2583	329 TOTAL:	1,903.00
258330 07/06/2018 PRTD 132 Invoice: 284-24001-00	BROADVIEW HEIGHTS CI		284-24001-00	SEWER MT	06/30/2018 CCE FEE 4/1-		07/06/18	33.00
					CHEC	CK 2583	330 TOTAL:	33.00
258331 07/06/2018 PRTD 7987 Invoice: PERFORMER 7/7/18			PERFORMER 7/7		07/03/2018 THE LAKE	20182827	07/06/18	2,000.00



 07/06/2018 09:23
 Cleveland Metroparks
 P 6

 ask
 A/P CASH DISBURSEMENTS
 apcshdsb

CASH ACCOUNT: 0000000 10	0000 Cash ENDOR NAME	VOUCHER	TNVOTCE	INV DATE PO	CHECK RUN	NET
CHICK NO CIRC PILL TITLE V		700011211	11110101	INVOICE DTL DESC	onder non	
				CHECK	258331 TOTAL:	2,000.00
258332 07/06/2018 PRTD Invoice: 6502855	145 BUCKEYE DRAFT BEER S		6502855	06/20/2018 201 E. 55TH RESTAURANT BER	181490 07/06/18 ER LINE MTCE. SERVICE	40.00
				CHECK	258332 TOTAL:	40.00
258333 07/06/2018 PRTD Invoice: CL-103991	1427 CAREER CURVE LLC		CL-103991	04/09/2018 201 EMPLOYEE CAREER TRANSI	172657 07/06/18 TTION PROGRAM	1,750.00
				CHECK	258333 TOTAL:	1,750.00
258334 07/06/2018 PRTD Invoice: 143386291	1438 CARTER LUMBER		143386291	05/30/2018 203 BRECKSVILLE AUX.BLDG.E	181800 07/06/18 FRAMING MATERIALS	9,133.26
Invoice: 143386293			143386293	05/30/2018 201 BRECKSVILLE AUX.BLDG.0	182056 07/06/18 CEDAR SHAKES	4,948.25
				CHECK	258334 TOTAL:	14,081.51
258335 07/06/2018 PRTD Invoice: 391023	168 CATANESE CLASSIC SEA		391023	06/15/2018 201 E.55TH RESTAURANT SS#6	L81078 07/06/18 5307	301.67
Invoice: 392547			392547	06/22/2018 201 MERWIN'S WHARF SS#6307	L81078 07/06/18	320.85
Invoice: 392630			392630	06/23/2018 201 MERWIN'S WHARF SS#6307	L81078 07/06/18	439.12
Invoice: 393172			393172	06/26/2018 201 MERWIN'S WHARF SS#6307	L81078 07/06/18	175.83
				CHECK	258335 TOTAL:	1,237.47
258336 07/06/2018 PRTD Invoice: 687670	1453 CENTRAL EXTERMINATIN		687670	06/21/2018 201 PEST CONTROL SERVICE/F	181352 07/06/18 HINCKLEY SPILLWAY	37.00
				CHECK	258336 TOTAL:	37.00
258337 07/06/2018 PRTD Invoice: 8227233	174 CENTURY EQUIPMENT LT		8227233	06/29/2018 201 TORO FAIRWAY MOWERS CO	L82724 07/06/18 DOP#6352	111,207.86
				CHECK	258337 TOTAL:	111,207.86



07/06/2018 09:23 | Cleveland Metroparks | P 7 | ask | A/P CASH DISBURSEMENTS | apcshdsb

CASH ACCOUNT: 0000000 100000 CHECK NO CHK DATE TYPE VENDOR	Cash NAME	VOUCHER	INVOICE	INV DATE	PO	CHECK RUN	NET
				INVOICE DTL DESC			
258338 07/06/2018 PRTD 1509 Invoice: 2018	CLEVELAND METROPOLIT		2018	06/28/2018 MEMBERSHIP DUES/EIS		07/06/18	125.00
				CHEC	K 2583	338 TOTAL:	125.00
258339 07/06/2018 PRTD 1540 Invoice: 0007430012093	CLEVELAND PUBLIC POW		0007430012093	06/30/2018 ELECTRICITY 5/31-6/		07/06/18	38.34
Invoice: 1432031008621			1432031008621	06/30/2018 ELECTRICITY 5/31-6/		07/06/18	76.68
Invoice: 0007600012352			0007600012352	06/30/2018 ELECTRICITY 5/31-6/		07/06/18	207.75
Invoice: 0006830007068			0006830007068	06/30/2018 ELECTRICITY 5/31-6/		07/06/18	26.67
Invoice: 0006830010996			0006830010996	06/30/2018 ELECTRICITY 5/31-6/		07/06/18	998.35
				CHEC	ĽK 2583	339 TOTAL:	1,347.79
258340 07/06/2018 PRTD 193 Invoice: 1834	EMERGENCY MEDICAL SE		1834	06/22/2018 EDGEWATER LIVE MEDI	20182676 CAL COVER	07/06/18 RAGE 6/21/18	450.00
Invoice: 1838			1838	06/29/2018 EDGEWATER LIVE MEDI			450.00
				CHEC	K 2583	340 TOTAL:	900.00
258341 07/06/2018 PRTD 1557 Invoice: 0200281636	CITY OF CLEVELAND		0200281636	06/25/2018 WATER 5/23-6/25/18	20181199	07/06/18	9.00
Invoice: 0279220000			0279220000	06/26/2018 WATER 5/24-6/25/18	20181199	07/06/18	17.65
Invoice: 0387720000			0387720000	06/26/2018 WATER 5/23-6/22/18	20181199	07/06/18	17.65
Invoice: 1327176694			1327176694	06/25/2018 WATER 5/22-6/21/18	20181199	07/06/18	9.00
Invoice: 2102566153			2102566153	06/25/2018 WATER 5/23-6/22/18	20181199	07/06/18	9.00
Invoice: 3531811316			3531811316	06/26/2018 WATER 5/23-6/22/18	20181199	07/06/18	12.08



 07/06/2018 09:23
 Cleveland Metroparks
 P 8

 ask
 A/P CASH DISBURSEMENTS
 apcshdsb

CASH ACCOUNT: 0000000 100000 Cash CHECK NO CHK DATE TYPE VENDOR NAME V	VOUCHER	INVOICE	INV DATE	PO	CHECK RUN	NET
			INVOICE DTL DESC			
Invoice: 5591030000		5591030000	06/26/2018 WATER 5/23-6/22/18	20181199	07/06/18	17.65
Invoice: 5822020000		5822020000	06/25/2018 WATER 5/23-6/22/18	20181199	07/06/18	269.51
Invoice: 6783237076		6783237076	06/25/2018 WATER 5/23-6/22/18	20181199	07/06/18	9.00
Invoice: 7340030000		7340030000	06/25/2018 WATER 5/22-6/21/18	20181199	07/06/18	14.01
Invoice: 7400381527		7400381527	06/27/2018 WATER 5/25-6/26/18	20181199	07/06/18	9.00
Invoice: 0055733398		0055733398	06/29/2018 WATER 5/30-6/28/18	20181199	07/06/18	86.68
Invoice: 8872430000		8872430000	06/22/2018 WATER 5/22-6/21/18	20181199	07/06/18	36.12
Invoice: 8671049809		8671049809	06/29/2018 WATER 5/30-6/28/18		07/06/18	91.41
Invoice: 9188420000		9188420000	06/28/2018 WATER 5/29-6/27/18	20181199	07/06/18	44.77
Invoice: 8098420000		8098420000	06/28/2018 WATER 5/29-6/27/18	20181199	07/06/18	154.79
Invoice: 6978420000		6978420000	06/28/2018 WATER 5/29-6/27/18	20181199	07/06/18	133.76
Invoice: 6610620000		6610620000	06/28/2018 WATER 5/25-6/26/18	20181199	07/06/18	207.61
Invoice: 4413520000		4413520000	06/28/2018 WATER 5/29-6/27/18	20181199	07/06/18	256.35
			СНЕС	CK 2583	341 TOTAL:	1,405.04
258342 07/06/2018 PRTD 216 COBAN TECHNOLOGIES, Invoice: 16304		16304	06/25/2018 RANGER DVMS AVL 5 (1,095.00
			СНЕС	CK 2583	342 TOTAL:	1,095.00
258343 07/06/2018 PRTD 1571 COLUMBIA GAS OF OHIO Invoice: 12450179 002 000 2		12450179 002	000 2 06/29/2018 GAS 5/30-6/28/18		07/06/18	28.06
		19793640 003		20181174	07/06/18	39.66



 07/06/2018 09:23
 Cleveland Metroparks

 ask
 A/P CASH DISBURSEMENTS

CASH ACCOUNT: 0000000 100000 CHECK NO CHK DATE TYPE VENDOR	Cash NAME VOUCHER	INVOICE	INV DATE	PO	CHECK RUN	NET
			INVOICE DTL DESC			
Invoice: 19793640 003 000	4		GAS 5/30-6/28/18			
Invoice: 12512901 003 000	3	12512901 003 00	00 3 07/02/2018 GAS 5/31-6/29/18	20181174	07/06/18	33.13
Invoice: 12512901 001 000	5	12512901 001 00	00 5 07/02/2018 GAS 5/31-6/29/18	20181174	07/06/18	28.58
			CHEC	K 2583	343 TOTAL:	129.43
258344 07/06/2018 PRTD 1575 Invoice: IN2650092	COMDOC, INC	IN2650092	06/11/2018 COPIER MTCE AGREEME			3,014.68
Invoice: IN2654782		IN2654782	06/14/2018 NETWORK/NON-NETWORK			1,240.65
			CHEC	K 2583	344 TOTAL:	4,255.33
258345 07/06/2018 PRTD 1588 Invoice: 0031320000580729	CONSUMERS GAS COOP	003132000058072	29 07/05/2018 GAS 5/2-6/2/18	20181086	07/06/18	45.86
Invoice: 0031330000580555		00313300005805	55 07/05/2018 GAS 5/2-6/2/18	20181086	07/06/18	42.84
			CHEC	K 2583	345 TOTAL:	88.70
258346 07/06/2018 PRTD 1624 Invoice: 36576181	CROP PRODUCTION SERV	36576181	06/19/2018 TURF CHEMICALS 6315		07/06/18	1,291.90
Invoice: 36737137		36737137	06/28/2018 TURF CHEMICALS 6315		07/06/18	149.75
Invoice: 36576179		36576179	06/19/2018 TURF CHEMICALS 6315		07/06/18	223.65
Invoice: 36576182		36576182	06/19/2018 TURF CHEMICALS 6315		07/06/18	826.56
Invoice: 36666543		36666543	06/25/2018 TURF CHEMICALS 6315		07/06/18	2,662.40
Invoice: 36737131		36737131	06/28/2018 TURF CHEMICALS 6315		07/06/18	531.45
Invoice: 36737132		36737132	06/28/2018 TURF CHEMICALS 6315		07/06/18	1,220.56
Invoice: 36737133		36737133	06/28/2018 TURF CHEMICALS 6315		07/06/18	1,531.20



07/06/2018 09:23 | Cleveland Metroparks | P 10 ask | A/P CASH DISBURSEMENTS | apcshdsb

CASH ACCOUNT: 0000000 100 CHECK NO CHK DATE TYPE VE		Cash NAME	VOUCHER	INVOICE			INV	DATE	PO	CHECK RUN	NET
						INVOI	CE DTL D	ESC			
Invoice: 36737134				36737134		TURF (06/28 CHEMICAL			6 07/06/18	1,579.60
Invoice: 36737136				36737136		TURF (06/28 CHEMICAL			7 07/06/18	2,424.88
Invoice: 36618380				36618380		TURF (06/21 CHEMICAL			7 07/06/18	6,124.80
Invoice: 36737135				36737135		TURF (06/28 CHEMICAL			4 07/06/18	2,097.20
								CHEC	!K 25	8346 TOTAL:	20,663.95
258347 07/06/2018 PRTD Invoice: 713-24-001	1641	CUYAHOGA COUNTY TREA		713-24-001		2017 \$				1 07/06/18 TE TAXES-ACACIA	67,392.07
								CHEC	!K 25	8347 TOTAL:	67,392.07
258348 07/06/2018 PRTD Invoice: 313-01-002	1641	CUYAHOGA COUNTY TREA		313-01-002		2017 \$				2 07/06/18 TE TAX-EN MARINA	21,612.39
								CHEC	!K 25	8348 TOTAL:	21,612.39
258349 07/06/2018 PRTD Invoice: 49549	262	D & R COMMERCIAL FLO		49549		P & D				3 07/06/18 STALLATION	9,946.24
								CHEC	!K 25	8349 TOTAL:	9,946.24
258350 07/06/2018 PRTD Invoice: 3 4410 0013		DOMINION ENERGY		3 4410 0013	3 377.		06/26 /25-6/26			07/06/18	167.90
Invoice: 9 4417 0047	4335			9 4417 0047	7 433		06/28 /30-6/28		2018120	4 07/06/18	43.04
Invoice: 8 4418 0013	3977			8 4418 0013	3 397		06/29 /31-6/29		2018120	4 07/06/18	31.97
								CHEC	!K 25	8350 TOTAL:	242.91
258351 07/06/2018 PRTD Invoice: 059415	294	DUKE GRAPHICS INC		059415		GEMS (9 07/06/18 AGAZINE REPRINT	4,603.50
								CHEC	!K 25	8351 TOTAL:	4,603.50



 07/06/2018 09:23
 Cleveland Metroparks

 ask
 A/P CASH DISBURSEMENTS

 P 11

 apcshdsb

CASH ACCOUNT: 0000000 100000 CHECK NO CHK DATE TYPE VENDOR	Cash NAME	VOUCHER	INVOICE	INV DATE	PO	CHECK RUN	NET
				INVOICE DTL DESC			
258352 07/06/2018 PRTD 999998 Invoice: REIMBURSEMENT	BROWN, JEFFREY		REIMBURSEMENT	06/10/2018 ISA CERTIFICATION-B		07/06/18	120.00
				CHEC	К 2	58352 TOTAL:	120.00
258353 07/06/2018 PRTD 999998 Invoice: REIMBURSEMENT	CARTER-STONE, VALERI		REIMBURSEMENT	06/28/2018 WILDLIFE SOCIETY ME		07/06/18 IP-CARTER-STONE	98.25
				CHEC	к 2	58353 TOTAL:	98.25
258354 07/06/2018 PRTD 999998 Invoice: REIMBURSEMENT	FYFE, BRIAN		REIMBURSEMENT	06/22/2018 AMERICAN CANOE ASSO		07/06/18	65.00
				CHEC	к 2	58354 TOTAL:	65.00
258355 07/06/2018 PRTD 999998 Invoice: REIMBURSEMENT	GILES, JEN		REIMBURSEMENT	06/20/2018 OHIO FISHING LICENS		07/06/18 S	19.00
				CHEC	K 2	58355 TOTAL:	19.00
258356 07/06/2018 PRTD 999998 Invoice: REIMBURSEMENT	MCCARTHY, SUSAN		REIMBURSEMENT	05/21/2018 NAI MEMBERSHIP-MCCA		07/06/18	45.00
				CHEC	К 2	58356 TOTAL:	45.00
258357 07/06/2018 PRTD 999998 Invoice: REIMBURSEMENT	RODE, JOHN		REIMBURSEMENT	06/22/2018 AMERICAN CANOE ASSO			65.00
				CHEC	к 2	58357 TOTAL:	65.00
258358 07/06/2018 PRTD 999998 Invoice: REIMBURSEMENT	RODE, JOHN		REIMBURSEMENT	06/22/2018 PROFESSIONAL SKI IN		07/06/18 OR-RODE	119.00
				CHEC	K 2	58358 TOTAL:	119.00
258359 07/06/2018 PRTD 999998 Invoice: REIMBURSEMENT	SOBEL, KATHY		REIMBURSEMENT	06/20/2018 NAI MEMBERSHIP-SOBE		07/06/18	45.00
				CHEC	К 2	58359 TOTAL:	45.00
258360 07/06/2018 PRTD 999998 Invoice: REIMBURSEMENT	STIEGELMEYER, DAYTON	ı	REIMBURSEMENT	06/25/2018 AMERICAN CANOE ASSO		07/06/18 N-STIEGELMEYER	50.00



 07/06/2018 09:23
 Cleveland Metroparks

 ask
 A/P CASH DISBURSEMENTS

 P 12

 apcshdsb

CASH ACCOUNT: 0000000 100000 CHECK NO CHK DATE TYPE VENDOR	Cash NAME	VOUCHER	INVOICE	INV DATE	PO	CHECK RUN	NET
				INVOICE DTL DESC			
				CHEC	K 258	360 TOTAL:	50.00
258361 07/06/2018 PRTD 999998 Invoice: REIMBURSEMENT	VERSTEEGEN, DALE		REIMBURSEMENT	06/20/2018 PROFESSIONAL SKI IN	STRUCTOR	07/06/18 -VERSTEEGEN	119.00
				CHEC	K 258	361 TOTAL:	119.00
258362 07/06/2018 PRTD 319 Invoice: 4457*	ERIE MATERIALS INC		4457*	03/31/2018 AGGREGATE BID 6273	20171919	07/06/18	936.33
				CHEC	K 258	362 TOTAL:	936.33
258363 07/06/2018 PRTD 1826 Invoice: 0554808	FEI-FERGUSON WATERWO		0554808	06/20/2018 BNC WATERLINE PACKA		07/06/18	2,700.00
				CHEC	K 258	363 TOTAL:	2,700.00
258364 07/06/2018 PRTD 351 Invoice: 0560718-IN	FOUR O CORPORATION		0560718-IN	06/27/2018 VEHICLE/EQUIPMENT F		07/06/18	21.00
Invoice: W204367-IN			W204367-IN	06/27/2018 VEHICLE/EQUIPMENT F		07/06/18	452.15
				CHEC	K 258	364 TOTAL:	473.15
258365 07/06/2018 PRTD 1868 Invoice: 330-239-2911-042			330-239-2911-04	21145 06/28/2018 TELEPHONE 6/28-7/27		07/06/18	146.19
				CHEC	K 258	365 TOTAL:	146.19
258366 07/06/2018 PRTD 4467 Invoice: 010081110	GALLS, LLC		010081110	06/08/2018 UNIFORM BID 6309	20181456	07/06/18	88.00
Invoice: 010120731			010120731	06/14/2018 UNIFORM BID 6309	20181456	07/06/18	88.00
Invoice: 010125089			010125089	06/15/2018 UNIFORM BID 6309	20181456	07/06/18	88.00
Invoice: 010128493			010128493	06/15/2018 UNIFORM BID 6309	20181456	07/06/18	88.00
Invoice: 010128707			010128707	06/15/2018 UNIFORM BID 6309	20181456	07/06/18	88.00



 07/06/2018 09:23
 Cleveland Metroparks

 ask
 A/P CASH DISBURSEMENTS

 P 13

 apcshdsb

CASH ACCOUNT: 0000000 100000 Cash CHECK NO CHK DATE TYPE VENDOR NAME	VOUCHER	INVOICE	INV DATE	PO	CHECK RUN	NET
			INVOICE DTL DESC			
			CHECI	K 2583	366 TOTAL:	440.00
258367 07/06/2018 PRTD 1902 GORDON FOOD SERVICE Invoice: 959032600	Ξ,	959032600	06/17/2018 E.55TH RESTAURANT CO		07/06/18	18.43
Invoice: 959032534		959032534	06/15/2018 E.55TH RESTAURANT CO		07/06/18	50.26
Invoice: 959032709		959032709	06/21/2018 : EDGEWATER BEACH HOUS			46.96
Invoice: 959032568		959032568	06/16/2018 E.55TH RESTAURANT CO		07/06/18	41.75
Invoice: 11663709		11663709	06/14/2018 : EDGEWATER BEACH HOUS			-71.78
Invoice: 186755702		186755702	06/21/2018 : EDGEWATER BEACH HOUS			62.51
Invoice: 186726984		186726984	06/20/2018 : SLEEPY CONCESSION NO			116.18
Invoice: 186726984*		186726984*	06/20/2018 : SLEEPY CONCESSION CO		07/06/18	1,687.94
Invoice: 186726989		186726989	06/20/2018 SENECA CONCESSION CO		07/06/18	1,321.31
Invoice: 186726989*		186726989*	06/20/2018 : SENECA CONCESSION NO			159.74
Invoice: 910125171		910125171	06/28/2018 : LITTLE MET CLUBHOUS	20172087 E COOP#62	07/06/18 279	48.76
Invoice: 910125211		910125211	06/30/2018 : LITTLE MET CLUBHOUS			38.95
Invoice: 910125038		910125038	06/24/2018 : BIG MET CONCESSION (21.87
Invoice: 186850444		186850444	06/26/2018 : BIG MET CONCESSION I		07/06/18	228.04
Invoice: 186850444*		186850444*	06/26/2018 BIG MET CONCESSION			903.30
Invoice: 186850387		186850387	06/26/2018 SHAWNEE HILLS CONCES			469.31
		186850387*	06/26/2018	20170937	07/06/18	146.32



07/06/2018 09:23 | Cleveland Metroparks | P 14 ask | A/P CASH DISBURSEMENTS | apcshdsb

CASH ACCOUNT: 0000000 10000 CHECK NO CHK DATE TYPE VENI		VOUCHER	INVOICE	INV DATE	PO	CHECK RUN	NET
				INVOICE DTL DESC			
Invoice: 186850387*				SHAWNEE HILLS CONC	ESSION NO	N BID	
				CHE	CK 258	367 TOTAL:	5,289.85
258368 07/06/2018 PRTD 19 Invoice: INV01151992	970 HARRELL'S, LLC		INV01151992	06/29/2018 SENECA CONCESSION			1,227.60
Invoice: INV01151991			INV01151991	06/29/2018 SENECA CONCESSION			1,550.00
				CHE	CK 258	368 TOTAL:	2,777.60
258369 07/06/2018 PRTD 4 Invoice: 3345	425 HONEY HUT ICE CREAM		3345	06/15/2018 EBH RESTAURANT SS#		07/06/18	1,026.25
Invoice: 3348			3348	06/17/2018 EBH RESTAURANT SS#		07/06/18	952.75
Invoice: 3350			3350	06/18/2018 EBH RESTAURANT SS#		07/06/18	1,188.25
Invoice: 3351			3351	06/14/2018 EBH RESTAURANT SS#		07/06/18	1,217.50
Invoice: 3360			3360	06/23/2018 EBH RESTAURANT SS#		07/06/18	648.75
Invoice: 3362			3362	06/25/2018 EBH RESTAURANT SS#		07/06/18	455.75
				CHE	CK 258	369 TOTAL:	5,489.25
258370 07/06/2018 PRTD 7' Invoice: 628356	780 HUGHIE'S EVENT PRODU	ī	628356	06/13/2018 ASIAN HIGHLANDS OP			1,300.00
				CHE	CK 258	370 TOTAL:	1,300.00
258371 07/06/2018 PRTD Invoice: YOH1800233	436 HYDROCHEM		УОН1800233	06/15/2018 ROMTEC VAC OUT BID		07/06/18	325.00
				CHE	CK 258	371 TOTAL:	325.00
258372 07/06/2018 PRTD 69 Invoice: 184900	597 HYLANT - CLEVELAND		184900	06/20/2018 ADDITIONAL FOR INL			22.00



 07/06/2018 09:23
 Cleveland Metroparks

 ask
 A/P CASH DISBURSEMENTS

 P 15

 apcshdsb

CASH ACCOUNT: 0000000 100000 Cash CHECK NO CHK DATE TYPE VENDOR NAME	VOUCHER	INVOICE	INV DATE	PO	CHECK RUN	NET
			INVOICE DTL DESC			
			CHEC	ZK 2583	372 TOTAL:	22.00
258373 07/06/2018 PRTD 2041 ILLUMINATING COMPANY Invoice: 110 021 590 283	7	110 021 590 283	07/03/2018 ELECTRICITY 5/30-6		07/06/18	72.41
Invoice: 110 021 814 873		110 021 814 873	07/02/2018 ELECTRICITY 5/30-6	20181176 '27/18	07/06/18	77.09
Invoice: 110 022 268 509		110 022 268 509	9 07/03/2018 ELECTRICITY 5/30-6/		07/06/18	99.37
Invoice: 110 022 555 988		110 022 555 988	07/02/2018 ELECTRICITY 5/25-6		07/06/18	158.75
Invoice: 110 023 499 590		110 023 499 590	07/02/2018 ELECTRICITY 5/25-6		07/06/18	80.02
Invoice: 110 025 410 371		110 025 410 371	07/03/2018 ELECTRICITY 5/30-6		07/06/18	83.48
Invoice: 110 026 133 980		110 026 133 980	07/03/2018 ELECTRICITY 5/25-6		07/06/18	77.38
Invoice: 110 026 143 559		110 026 143 559	07/02/2018 ELECTRICITY 5/26-6/		07/06/18	66.77
Invoice: 110 026 493 939		110 026 493 939	07/02/2018 ELECTRICITY 5/25-6/		07/06/18	66.20
Invoice: 110 026 650 132		110 026 650 132	07/02/2018 ELECTRICITY 5/26-6		07/06/18	112.05
Invoice: 110 031 666 180		110 031 666 180	07/02/2018 ELECTRICITY 5/26-6/		07/06/18	74.24
Invoice: 110 035 356 002		110 035 356 002	07/03/2018 ELECTRICITY 5/30-6/		07/06/18	77.62
Invoice: 110 074 921 740		110 074 921 740	07/03/2018 ELECTRICITY 5/26-6/		07/06/18	90.55
Invoice: 110 075 929 718		110 075 929 718	07/03/2018 ELECTRICITY 5/26-6/		07/06/18	68.39
Invoice: 110 105 456 666		110 105 456 666	07/02/2018 ELECTRICITY 5/26-6/		07/06/18	69.36
Invoice: 110 131 083 997		110 131 083 997	7 07/02/2018 ELECTRICITY 5/21-6/		07/06/18	84.08
		110 131 084 003	3 07/02/2018	20181176	07/06/18	87.76



 07/06/2018 09:23
 Cleveland Metroparks

 ask
 A/P CASH DISBURSEMENTS

CASH ACCOUNT: 0000000 100000 CHECK NO CHK DATE TYPE VENDOR NAME	Cash VOUCHER	INVOICE	INV DATE	PO	CHECK RUN	NET
			INVOICE DTL DESC			
Invoice: 110 131 084 003			ELECTRICITY 5/21-6/	28/18		
Invoice: 110 126 091 328		110 126 091 328	06/28/2018 ELECTRICITY 4/20-6/		07/06/18	127.79
Invoice: 110 025 441 186		110 025 441 186	06/28/2018 ELECTRICITY 5/24-6/		07/06/18	64.66
Invoice: 110 025 083 921		110 025 083 921	06/28/2018 ELECTRICITY 5/24-6/		07/06/18	69.07
Invoice: 110 025 083 749		110 025 083 749	06/28/2018 ELECTRICITY 5/24-6/		07/06/18	64.66
Invoice: 110 021 442 261		110 021 442 261	06/28/2018 ELECTRICITY 6/1-6/2	20181176 9/18	07/06/18	142.32
Invoice: 110 025 441 491		110 025 441 491	06/28/2018 ELECTRICITY 5/24-6/		07/06/18	64.66
Invoice: 110 131 082 064		110 131 082 064	07/02/2018 ELECTRICITY 5/21-6/		07/06/18	153.91
Invoice: 110 023 021 410		110 023 021 410	07/05/2018 ELECTRICITY 6/1-6/2		07/06/18	70.18
			CHEC	K 2583	73 TOTAL:	2,202.77
258374 07/06/2018 PRTD 2041 ILLUM Invoice: 110 021 000 846	MINATING COMPANY	110 021 000 846	07/03/2018 ELECTRICITY 4/27-6/		07/06/18	632.86
Invoice: 110 021 570 111		110 021 570 111	07/02/2018 ELECTRICITY 5/25-6/		07/06/18	1,416.24
Invoice: 110 021 982 118		110 021 982 118	07/03/2018 ELECTRICITY 4/27-6/		07/06/18	886.69
Invoice: 110 022 268 582		110 022 268 582	07/02/2018 ELECTRICITY 5/30-6/		07/06/18	281.17
Invoice: 110 022 268 640		110 022 268 640	07/03/2018 ELECTRICITY 4/27-6/		07/06/18	159.93
Invoice: 110 021 814 808		110 021 814 808	07/03/2018 ELECTRICITY 5/30-6/		07/06/18	176.38
Invoice: 110 022 962 267		110 022 962 267	07/03/2018 ELECTRICITY 6/1-6/3		07/06/18	635.75
Invoice: 110 023 093 302		110 023 093 302	07/02/2018 ELECTRICITY 5/25-6/		07/06/18	327.44



07/06/2018 09:23 | Cleveland Metroparks | P 17 ask | A/P CASH DISBURSEMENTS | apcshdsb

CASH ACCOUNT: 0000000 100000 Cash CHECK NO CHK DATE TYPE VENDOR NAME	VOUCHER INVOICE	INV DATE	PO CI	HECK RUN NET
		INVOICE DTL DESC		
Invoice: 110 026 046 489	110 026 046 489	07/02/2018 ELECTRICITY 5/26-6/	20181176 07, 27/18	/06/18 1,941.72
Invoice: 110 026 143 476	110 026 143 476	07/02/2018 ELECTRICITY 5/26-6/	20181176 07/ 27/18	/06/18 332.08
Invoice: 110 026 144 250	110 026 144 250	07/02/2018 ELECTRICITY 5/26-6/	20181176 07/ 27/18	/06/18 222.11
Invoice: 110 026 641 651	110 026 641 651	07/02/2018 ELECTRICITY 5/26-6/	20181176 07/ 27/18	/06/18 1,855.39
Invoice: 110 027 344 271	110 027 344 271	07/02/2018 ELECTRICITY 5/25-6/	20181176 07/ 27/18	/06/18 1,605.60
Invoice: 110 028 962 907	110 028 962 907	06/29/2018 ELECTRICITY 5/26-6/	20181176 07, 26/18	/06/18 6,501.13
Invoice: 110 074 923 761	110 074 923 761	07/03/2018 ELECTRICITY 5/26-6/	20181176 07/ 27/18	/06/18 210.21
Invoice: 110 101 448 402	110 101 448 402	07/03/2018 ELECTRICITY 5/26-6/	20181176 07, 27/18	/06/18 997.51
Invoice: 110 041 343 648	110 041 343 648	07/05/2018 ELECTRICITY 6/1-6/3	20181176 07, 30/18	/06/18 1,547.23
Invoice: 110 023 066 456	110 023 066 456	07/05/2018 ELECTRICITY 6/1-6/2	20181176 07, 29/18	/06/18 1,796.50
Invoice: 110 023 485 912	110 023 485 912	07/05/2018 ELECTRICITY 6/1-6/2	20181176 07, 29/18	/06/18 344.19
Invoice: 110 023 550 038	110 023 550 038	07/05/2018 ELECTRICITY 6/1-6/2	20181176 07, 29/18	/06/18 214.96
Invoice: 110 042 534 765	110 042 534 765	07/05/2018 ELECTRICITY 6/1-6/3	20181176 07, 30/18	/06/18 1,173.61
		CHEC	258374	TOTAL: 23,258.70
258375 07/06/2018 PRTD 7366 INTEGRA TECHNOLOGIE Invoice: ITL/2018/29A	S ITL/2018/29A	06/29/2018 DBA CONTRACTOR 6/17	20182113 07/ 7/18-6/30/18	/06/18 2,400.00
		CHEC	258375	TOTAL: 2,400.00
258376 07/06/2018 PRTD 451 INTEGRATED PRECISIO Invoice: 21391	ON 21391	06/29/2018 ENM CAMERAS	20181260 07/	/06/18 17,357.40



 07/06/2018 09:23
 Cleveland Metroparks
 P 18

 ask
 A/P CASH DISBURSEMENTS
 apcshdsb

CASH ACCOUNT: 0000000 CHECK NO CHK DATE TYPE	100000 Cash VENDOR NAME	VOUCHER INVOICE	INV DATE PO CHECK RUN	NET
			INVOICE DTL DESC	
			CHECK 258376 TOTAL:	17,357.40
258377 07/06/2018 PRTD Invoice: 301800-6	2070 INTERFINISH, LLC	301800-6	06/18/2018 20181468 07/06/18 CARPET CLEANING SERVICE/W.CREEK WTRSHD.CTR.	250.00
			CHECK 258377 TOTAL:	250.00
258378 07/06/2018 PRTD Invoice: 2018-0613	2077 INTERNATIONAL SOCIE	T 2018-0613	06/13/2018 20182800 07/06/18 MEMBERSHIP DUES-HUGHES	120.00
			CHECK 258378 TOTAL:	120.00
258379 07/06/2018 PRTD Invoice: 4262433	483 JOSHEN PAPER & PACK	A 4262433	06/29/2018 20172527 07/06/18 PAPER PRODUCTS/TRASH CAN LINERS BID 6287	73.50
			CHECK 258379 TOTAL:	73.50
258380 07/06/2018 PRTD Invoice: 3394287	491 KEIM LUMBER	3394287	06/19/2018 20182646 07/06/18 TREATED LUMBER	1,686.61
Invoice: 3399575		3399575	06/22/2018 20182646 07/06/18 TREATED LUMBER	1,849.10
			CHECK 258380 TOTAL:	3,535.71
258381 07/06/2018 PRTD Invoice: 6379483	2168 KIMBALL MIDWEST	6379483	05/29/2018 20181218 07/06/18 NUTS AND BOLTS	299.55
Invoice: 6418124		6418124	06/15/2018 20181218 07/06/18 NUTS AND BOLTS	185.50
			CHECK 258381 TOTAL:	485.05
258382 07/06/2018 PRTD Invoice: 162494	2176 KLYN NURSERIES, INC	162494	06/24/2018 20182553 07/06/18 NON BID PLANT MATERIAL	317.25
			CHECK 258382 TOTAL:	317.25
258383 07/06/2018 PRTD Invoice: C00729784	504 KURTZ BROS., INC.	C00729784	06/27/2018 20182671 07/06/18 TOPSOIL BID 6274	156.40
Invoice: C00729785		C00729785	06/27/2018 20182671 07/06/18 TOPSOIL BID 6274	156.40



07/06/2018 09:23 | Cleveland Metroparks | P 19 ask | A/P CASH DISBURSEMENTS | apcshdsb

CASH ACCOUNT: 0000000 100 CHECK NO CHK DATE TYPE VE	0000 Cash ENDOR NAME	VOUCHER	INVOICE	INV DATE PO CHECK RUN	NET
				INVOICE DTL DESC	
				CHECK 258383 TOTAL:	312.80
258384 07/06/2018 PRTD Invoice: 1881929	510 LAKESIDE SUPPLY COMP)	1881929	06/22/2018 20182725 07/06/18 PLUMBING SUPPLIES-BRNC	2,041.60
				CHECK 258384 TOTAL:	2,041.60
258385 07/06/2018 PRTD Invoice: 20261-19304	2216 LAKEWOOD UTILITY BIL		20261-19304	07/02/2018 20181138 07/06/18 WATER 5/18-6/15/18	845.98
				CHECK 258385 TOTAL:	845.98
258386 07/06/2018 PRTD Invoice: 109253671	2217 LAMAR COMPANIES		109253671	06/25/2018 20181579 07/06/18 2018 ADVERTISING #6322	9,547.50
				CHECK 258386 TOTAL:	9,547.50
258387 07/06/2018 PRTD Invoice: 3091530722	2243 RELX INC		3091530722	06/30/2018 20181090 07/06/18 SUBSCRIPTION 6/1-6/30/18	305.00
				CHECK 258387 TOTAL:	305.00
258388 07/06/2018 PRTD Invoice: 58415	526 LINDSAY PRECAST INC.		58415	06/21/2018 20181920 07/06/18 BNC METER VAULT	3,612.64
				CHECK 258388 TOTAL:	3,612.64
258389 07/06/2018 PRTD Invoice: 9346	3879 AWNING COMPANY		9346	06/29/2018 20182303 07/06/18 E.55TH MARINA PATIO TENT	21,126.00
				CHECK 258389 TOTAL:	21,126.00
258390 07/06/2018 PRTD Invoice: 171282	555 MAZANEC, RASKIN & RY		171282	05/31/2018 20181378 07/06/18 LEGAL FEES-CLERAC V FRAZIER	165.00
Invoice: 171281			171281	05/31/2018 20181378 07/06/18 LEGAL FEES-GALLAGHER	551.95
Invoice: 171279			171279	05/31/2018 20181378 07/06/18 LEGAL FEES- GENERAL	1,155.00
Invoice: 171280			171280	05/31/2018 20181378 07/06/18 LEGAL FEES-PROTAIN	4,623.00



07/06/2018 09:23 | Cleveland Metroparks | P 20 ask | A/P CASH DISBURSEMENTS | apcshdsb

NE	CHECK RUN	PO	NV DATE	I	ER INVOICE	VOUCHER	NAME	VENDOR	NO CHK DATE TYPE V
			L DESC	INVOICE DT					
6,494.9	90 TOTAL:	к 2583	CHEC						
735.0	07/06/18	20181439	/06/2018 : ID 6312	06 CONCRETE B	1895892	UPPLY CO	MEDINA SUPPL	2336	391 07/06/2018 PRTD Invoice: 1895892
412.0	07/06/18	20181908	/27/2018 : ID 6312	06 CONCRETE B	1904131				Invoice: 1904131
359.0	07/06/18	20181908	/28/2018 : ID 6312	06 CONCRETE B	1904432				Invoice: 1904432
1,115.0	07/06/18	20182077	/19/2018 : ID 6312	06 CONCRETE B	1900992				Invoice: 1900992
1,205.0	07/06/18	20182077	/14/2018 : ID 6312	06 CONCRETE B	1899146				Invoice: 1899146
1,175.0	07/06/18	20181439	/28/2018 : D 6312	06 CONCRTE BI	1904433				Invoice: 1904433
5,001.0	91 TOTAL:	К 2583	CHEC						
85.0	07/06/18		/25/2018 : MTCE-CEN	06 PREVENTIVE	8800283440	RAY CORPORAT	MERRY X-RAY		392 07/06/2018 PRTD Invoice: 8800283440
85.0	07/06/18		/25/2018 : MTCE-CEN	06 PREVENTIVE	8800283441			L	Invoice: 8800283441
85.0	07/06/18		/25/2018 : MTCE-MICE	06 PREVENTIVE	8800283439)	Invoice: 8800283439
85.0	07/06/18		/25/2018 : MTCE-MICE	06 PREVENTIVE	8800283443			3	Invoice: 8800283443
85.0	07/06/18		/25/2018 : MTCE-CEN	06 PREVENTIVE	8800283442			2	Invoice: 8800283442
425.0	392 TOTAL:	К 2583	CHECI						
125.2	07/06/18		/27/2018 : ENS-E 55TI	06 TOWELS/LIN	1039589	INEN	MORGAN LINEN	597	393 07/06/2018 PRTD Invoice: 1039589
1,363.4	07/06/18		/27/2018 : ENS-MERWII	06 TOWELS/LIN	1039658				Invoice: 1039658
130.0	07/06/18		/27/2018 : ENS-SLEEP:	06 TOWELS/LIN	1039487				Invoice: 1039487
120.8	07/06/18	20181190	/02/2018	07	1041697				



 07/06/2018 09:23
 Cleveland Metroparks

 ask
 A/P CASH DISBURSEMENTS

 P 21

 apcshdsb

ASH ACCOUNT: 0000000 10 CK NO CHK DATE TYPE V	0000 Cash ENDOR NAME	VOUCHER INVOICE	INV DATE	PO	CHECK RUN	NET
			INVOICE DTL DESC			
Invoice: 1041697			TOWELS/LINENS-BIG	MET		
Invoice: 1041238		1041238	07/02/2018 TOWELS/LINENS-EW F		2 07/06/18 E	133.95
			СНЕ	CK 258	3393 TOTAL:	1,873.48
258394 07/06/2018 PRTD Invoice: 3527552	605 MULTI FLOW DISPENSER	3527552	05/09/2018 STA-FULL PROGRAM-F		0 07/06/18	25.00
Invoice: 3527715		3527715	06/06/2018 STA-FULL PROGRAM-N		0 07/06/18	25.00
Invoice: 3527684		3527684	06/05/2018 STA-FULL PROGRAM-E		0 07/06/18	25.00
Invoice: 3527639		3527639	05/29/2018 STA-FULL PROGRAM-F		0 07/06/18 DUSE	30.50
			СНЕ	CK 258	8394 TOTAL:	105.50
258395 07/06/2018 PRTD Invoice: 4833	2411 N.A.S. INC	4833	06/20/2018 LIVE BAIT-ENM	3 2018177	4 07/06/18	70.00
Invoice: 4835		4835	06/22/2018 LIVE BAIT-ENM	3 20181774	4 07/06/18	140.00
Invoice: 5629		5629	06/06/2018 LIVE BAIT-ENM	3 20181774	4 07/06/18	165.00
Invoice: 5585		5585	06/15/2018 LIVE BAIT-ENM	3 20181774	4 07/06/18	140.00
Invoice: 4753		4753	06/15/2018 LIVE BAIT-ENM	3 20181774	4 07/06/18	90.00
			СНЕ	CK 258	8395 TOTAL:	605.00
258396 07/06/2018 PRTD Invoice: 00012497	2423 NATIONAL SCREEN PROD	00012497	06/01/2018 ZOO CREW UNIFORMS		5 07/06/18	964.50
			СНІ	CK 258	3396 TOTAL:	964.50
258397 07/06/2018 PRTD Invoice: 7135950001	2443 NORTHEAST OHIO REGIO	71359500	01 06/20/2018 SEWER 5/18-6/19/18		5 07/06/18	1,035.35
Invoice: 6802854237		68028542	37 06/26/2018 SEWER 5/23-6/22/18		5 07/06/18	13.91



 07/06/2018 09:23
 Cleveland Metroparks

 ask
 A/P CASH DISBURSEMENTS

 P 22

 apcshdsb

CASH ACCOUNT: 0000000 100000 CHECK NO CHK DATE TYPE VENDOR	Cash NAME	VOUCHER	INVOICE	INV DATE	PO	CHECK RUN	NET
				INVOICE DTL DESC			
Invoice: 4117427629			4117427629	06/25/2018 SEWER 5/23-6/22/18	20181205	07/06/18	14.22
				CHEC	2583	97 TOTAL:	1,063.48
258398 07/06/2018 PRTD 624 Invoice: 6412-002*	NICOLA, GUDBRANSON &		6412-002*	04/11/2018 LEGAL FEES-RAINEY	20181375	07/06/18	448.00
				CHEC	2583	98 TOTAL:	448.00
258399 07/06/2018 PRTD 7992 Invoice: PERFORMER 7/7/18	SNEHA NIGALAYE		PERFORMER 7/7/1	8 06/29/2018 TASTE ON THE LAKE	20182816	07/06/18	905.00
				CHEC	CK 2583	99 TOTAL:	905.00
258400 07/06/2018 PRTD 2469 Invoice: MERWINS WHARF	WESTLAND HEATING/AIR		MERWINS WHARF	06/14/2018 HVAC IMPROVEMENTS	20181425	07/06/18	15,200.00
				CHEC	CK 2584	00 TOTAL:	15,200.00
258401 07/06/2018 PRTD 2479 Invoice: 316934	NORTHERN HASEROT		316934	06/14/2018 CONCESSION SS 6307-		07/06/18	2,873.16
Invoice: 318221			318221	06/15/2018 CONCESSION SS 6307-		07/06/18	950.88
Invoice: 324654			324654	06/20/2018 CONCESSION SS 6307-		07/06/18	1,650.19
Invoice: 327131			327131	06/21/2018 CONCESSION SS 6307-		07/06/18	1,223.81
Invoice: 328492			328492	06/22/2018 CONCESSION SS 6307-		07/06/18	1,980.86
Invoice: 329492			329492	06/22/2018 CONCESSION SS 6307-		07/06/18	323.04
Invoice: 316924			316924	06/14/2018 CONCESSION SS 6307-			1,850.33
Invoice: 323018			323018	06/19/2018 CONCESSION SS 6307-			4,402.20
Invoice: 314945			314945	06/13/2018 CONCESSION SS 6307-		07/06/18	163.46



07/06/2018 09:23 | Cleveland Metroparks | P 23 | ask | A/P CASH DISBURSEMENTS | apcshdsb

ASH ACCOUNT: 0000000 10 CK NO CHK DATE TYPE V		CHER INVOICE	INV DATE PO CHECK RUN	NE:
			INVOICE DTL DESC	
Invoice: 319724		319724	06/15/2018 20181139 07/06/18 CONCESSION SS 6307-E 55TH	81.86
			CHECK 258401 TOTAL:	15,499.79
258402 07/06/2018 PRTD Invoice: 316923	2479 BRANDT MEAT COMPANY	316923	06/14/2018 20181139 07/06/18 EBH SS#6307	428.8
Invoice: 317286		317286	06/14/2018 20181139 07/06/18 MERWIN'S WHARF SS#6307	2,339.0
Invoice: 319206		319206	06/15/2018 20181139 07/06/18 MERWIN'S WHARF SS#6307	475.93
Invoice: 323017		323017	06/19/2018 20181139 07/06/18 EBH SS#6307	1,671.70
Invoice: 324653		324653	06/20/2018 20181139 07/06/18 MERWIN'S WHARF SS#6307	840.43
Invoice: 327130		327130	06/21/2018 20181139 07/06/18 MERWIN'S WHARF SS#6307	348.91
Invoice: 328491		328491	06/22/2018 20181139 07/06/18 MERWIN'S WHARF SS#6307	612.11
Invoice: 329716		329716	06/22/2018 20181139 07/06/18 MERWIN'S WHARF SS#6307	640.40
			CHECK 258402 TOTAL:	7,357.41
258403 07/06/2018 PRTD Invoice: 3224	645 NORTHFIELD NORTH, IN	3224	02/28/2018 20181432 07/06/18 CAR WASHES	30.00
Invoice: 3250		3250	04/30/2018 20181432 07/06/18 CAR WASHES	30.00
			CHECK 258403 TOTAL:	60.00
258404 07/06/2018 PRTD Invoice: 94944	2488 NORTHWEST ZOOPATH PC	94944	06/30/2018 20181179 07/06/18 LAB FEES	2,125.00
			CHECK 258404 TOTAL:	2,125.00
258405 07/06/2018 PRTD Invoice: 902745528	2499 OCCUPATIONAL HEALTH	902745528	06/20/2018 20182189 07/06/18 EMPLOYMENT EXPENSE 6/14-6/19/18	131.00
		902748575	06/27/2018 20182189 07/06/18	399.00



07/06/2018 09:23 | Cleveland Metroparks | P 24 ask | A/P CASH DISBURSEMENTS | apcshdsb

CASH ACCOUNT: 0000000 100000 Cash CHECK NO CHK DATE TYPE VENDOR NAME	VOUCHER	INVOICE	INV DATE	PO	CHECK RUN	NET
			INVOICE DTL DESC			
Invoice: 902748575			EMPLOYMENT EXPENSE	6/21-6/2	6/18	
			CHEC	CK 258	405 TOTAL:	530.00
258406 07/06/2018 PRTD 7991 OIAA Invoice: JAMES LASSITER		JAMES LASSITER	07/02/2018 REGISTRATION	20182829	07/06/18	25.00
			CHEC	CK 258	406 TOTAL:	25.00
258407 07/06/2018 PRTD 4704 OLMSTED ICE Invoice: 202000414		202000414	06/18/2018 ICE FOR RESALE-ENM	20182356	07/06/18	143.45
Invoice: 207000005		207000005	04/23/2018 ICE FOR RESALE-ENM	20182356	07/06/18	111.15
			CHEC	CK 258	407 TOTAL:	254.60
258408 07/06/2018 PRTD 689 ONTARIO STONE CORPOR Invoice: 294606		294606	06/30/2018 AGGREGATE BID 6273	20172905	07/06/18	38.88
Invoice: 294578		294578	06/30/2018 AGGREGATE BID 6273	20182716	07/06/18	338.08
			CHEC	CK 258	408 TOTAL:	376.96
258409 07/06/2018 PRTD 2593 ORLANDO BAKING CO Invoice: 180605201029		180605201029	06/05/2018 CONCESSION SS 6307-		07/06/18	88.27
Invoice: 180628252030		180628252030	06/28/2018 CONCESSION SS 6307-		07/06/18	95.00
Invoice: 180628299035		180628299035	06/28/2018 CONCESSION SS 6307-		07/06/18	38.94
Invoice: 180628125028		180628125028	06/28/2018 CONCESSION SS 6307-		07/06/18	59.88
Invoice: 180628317042		180628317042	06/28/2018 CONCESSION SS 6307-		07/06/18	29.53
			CHEC	CK 258	409 TOTAL:	311.62
258410 07/06/2018 PRTD 2595 OSBORN ENGINEERING C Invoice: 29254		29254	06/27/2018 BIKE CORRAL-E 55TH	20182355	07/06/18	2,450.00



 07/06/2018 09:23
 Cleveland Metroparks

 ask
 A/P CASH DISBURSEMENTS

 P 25

 apcshdsb

CASH ACCOUNT: 0000000 100000 CHECK NO CHK DATE TYPE VENDOR	Cash NAME	VOUCHER	INVOICE	INV D.	ATE I	? O	CHECK RUN	NET
				INVOICE DTL DE				
-					CHECK	2584	110 TOTAL:	2,450.00
258411 07/06/2018 PRTD 6721 Invoice: 2636	OZONE CLEANERS, LLC		2636	06/25/ CLEANING SERVI			07/06/18	520.00
					CHECK	2584	111 TOTAL:	520.00
258412 07/06/2018 PRTD 7936 Invoice: 4/20/18	PAGODA GROUP		4/20/18	04/20/ ADVERTISING SS		0182786	07/06/18	2,304.95
Invoice: 6/15/18			6/15/18	06/15/ ADVERTISING SS		0182786	07/06/18	2,304.95
					CHECK	2584	112 TOTAL:	4,609.90
258413 07/06/2018 PRTD 2637 Invoice: 502257-00	PECK FOOD SERVICE		502257-00	06/29/ CONCESSION SS			07/06/18	439.79
Invoice: 501996-00			501996-00	06/25/ CONCESSION SS			07/06/18	240.82
					CHECK	2584	113 TOTAL:	680.61
258414 07/06/2018 PRTD 2642 Invoice: 96302474	CENTRAL GARDEN & PET	,	96302474	06/27/ FERTILIZER BID		0182663	07/06/18	900.00
					CHECK	2584	114 TOTAL:	900.00
258415 07/06/2018 PRTD 7934 Invoice: TRAVEL REIMBURSE			TRAVEL REIMBURS	SEMENT 06/21/ CAPRA	2018 20	0182741	07/06/18	555.53
					CHECK	2584	115 TOTAL:	555.53
258416 07/06/2018 PRTD 728 Invoice: 250091	PORTS PETROLEUM CO I		250091	06/25/ GASOLINE/DIESE			07/06/18	3,149.33
Invoice: 249336			249336	06/20/ GASOLINE/DIESE:			07/06/18	2,027.37
Invoice: 242992			242992	05/21/ GASOLINE/DIESE			07/06/18	4,144.93
Invoice: 249091			249091	06/19/ GASOLINE/DIESE			07/06/18	4,884.14
			250041	06/25/	2018 20	0172047	07/06/18	1,587.86



 07/06/2018 09:23
 Cleveland Metroparks

 ask
 A/P CASH DISBURSEMENTS

 P 26

 apcshdsb

CASH ACCOUNT: 0000000 100000 Cash CHECK NO CHK DATE TYPE VENDOR NAME	VOUCHER	INVOICE	INV DATE	PO	CHECK RUN	NET
			INVOICE DTL DESC			
Invoice: 250041			GASOLLINE/DIESEL CO	OOP 6	275	
			CHEC	CK	258416 TOTAL:	15,793.63
258417 07/06/2018 PRTD 2676 PRADCO Invoice: 223520		223520	05/17/2018 RANGER ASSESSMENT-H		1034 07/06/18	775.00
			CHEC	CK	258417 TOTAL:	775.00
258418 07/06/2018 PRTD 734 PRICE CHOPPER WRISTB Invoice: 221411	3	221411	06/28/2018 TASTE ON THE LAKE W		2752 07/06/18 BANDS	1,798.65
			CHEC	CK	258418 TOTAL:	1,798.65
258419 07/06/2018 PRTD 2751 Ralph Reinhart Co. I Invoice: 0121062-IN		0121062-IN	06/28/2018 WELL PUMP SUPPLIES	2018	1475 07/06/18	58.35
			CHEC	CK	258419 TOTAL:	58.35
258420 07/06/2018 PRTD 770 REGENCY CONSTRUCTION Invoice: APPL.#5F BID 6304-B	1	APPL.#5F BID 63	304-B 05/31/2018 ZOO WELCOME PAVILIC		1385 07/06/18 GORILLA YARD	248,896.98
			CHEC	CK	258420 TOTAL:	248,896.98
258421 07/06/2018 PRTD 2774 REPUBLIC SERVICES #2 Invoice: 0224-007727925	?	0224-007727925	05/31/2018 TRASH HAULING BID 6		1778 07/06/18	474.71
Invoice: 0224-007727925		0224-007727925	05/31/2018 TRASH HAULING BID 6		1134 07/06/18	168.00
			CHEC	CK	258421 TOTAL:	642.71
258422 07/06/2018 PRTD 6860 RIDDELL/ALL AMERICAN Invoice: 60350316	ī	60350316	06/13/2018 UNIFORMS BID 6309	2018	2544 07/06/18	150.92
			CHEC	CK	258422 TOTAL:	150.92
258423 07/06/2018 PRTD 7779 SARAH PAGE Invoice: PERFORMER 8/12/18		PERFORMER 8/12/	718 05/31/2018 LOOK ABOUT LODGE CC		2536 07/06/18 T SERIES	650.00
			CHEC	CK	258423 TOTAL:	650.00



 07/06/2018 09:23
 Cleveland Metroparks
 P 27

 ask
 A/P CASH DISBURSEMENTS
 apcshdsb

CASH ACCOUNT: 0000000 100 HECK NO CHK DATE TYPE V	0000 Cash ENDOR NAME	VOUCHER	INVOICE		INV DA	ATE	PO	CHECK RU	JN NET
				INVOIC	E DTL DES	SC			
258424 07/06/2018 PRTD Invoice: APPL.#7 RFP	815 SCHIRMER CONSTRUCTION 6165-B	0	APPL.#7 RFP					07/06/18 AIL PHASE	759,531.39
						CHECK	258	424 TOTAL:	759,531.39
258425 07/06/2018 PRTD Invoice: APPL.#7R RF	815 SCHIRMER CONSTRUCTION 6165-B	0	APPL.#7R RFF					07/06/18 AIL PHASE	84,311.58
						CHECK	258	425 TOTAL:	84,311.58
258426 07/06/2018 PRTD Invoice: 829097	825 SERVICE WET GRINDING	G	829097	KNIFE S	06/26/2 SERVICES-			07/06/18	38.50
						CHECK	258	426 TOTAL:	38.50
258427 07/06/2018 PRTD Invoice: 452210	832 JEFFERSON MATERIALS		452210	MASON S	06/13/2 SAND BID		0182297	07/06/18	343.04
						CHECK	258	427 TOTAL:	343.04
258428 07/06/2018 PRTD Invoice: 454540	832 ALLIED CORPORATION		454540	AGGREGA	06/27/2 ATE BID 6		0171858	07/06/18	329.16
						CHECK	258	428 TOTAL:	329.16
258429 07/06/2018 PRTD Invoice: 1122-3	834 SHERWIN WILLIAMS		1122-3	TRAFFI	06/25/2 C PAINT	2018 2	0182023	07/06/18	280.00
Invoice: 9536-5			9536-5	TRAFFI(07/02/2 C PAINT	2018 2	0182023	07/06/18	112.00
						CHECK	258	429 TOTAL:	392.00
258430 07/06/2018 PRTD Invoice: 86682266	2877 SITEONE LANDSCAPE S	U	86682266	INSECT	06/25/2 ICIDE BID			07/06/18	477.00
Invoice: 86679837			86679837	FUNGIC:	06/25/2 IDE BID 6		0182735	07/06/18	1,700.00
						CHECK	258	430 TOTAL:	2,177.00
258431 07/06/2018 PRTD Invoice: 2018-70846	4606 SMART BUSINESS		2018-70846	ADVERT	06/01/2 ISING SS		0181766	07/06/18	2,000.00



 07/06/2018 09:23
 Cleveland Metroparks
 P 28

 ask
 A/P CASH DISBURSEMENTS
 apcshdsb

CASH ACCOUNT: 0000000 100 HECK NO CHK DATE TYPE VI	0000 Cash ENDOR NAME	VOUCHER	INVOICE	INV DATE	PO	CHECK RUN	NET
				INVOICE DTL DESC			
				СНЕ	CK 258	431 TOTAL:	2,000.00
258432 07/06/2018 PRTD Invoice: INV-01573	877 STANDARD LAW ENFORCE	:	INV-01573	03/22/2018 UNIFORMS BID 6309	20181453	3 07/06/18	267.00
Invoice: INV-01701			INV-01701	03/22/2018 UNIFORMS BID 6309	20181453	3 07/06/18	95.53
Invoice: INV-01724			INV-01724	04/11/2018 UNIFORMS BID 6309	20181453	3 07/06/18	49.30
Invoice: INV-01749			INV-01749	05/23/2018 UNIFORMS BID 6309	20181453	3 07/06/18	65.00
Invoice: INV-01814			INV-01814	04/11/2018 UNIFORMS BID 6309	20181453	3 07/06/18	277.30
Invoice: INV-01859			INV-01859	04/11/2018 UNIFORMS BID 6309	20181453	3 07/06/18	83.08
Invoice: INV-01862			INV-01862	04/11/2018 UNIFORMS BID 6309	20181453	3 07/06/18	277.30
Invoice: INV-01937			INV-01937	05/23/2018 UNIFORMS BID 6309	20181453	3 07/06/18	65.00
Invoice: INV-01974			INV-01974	05/23/2018 UNIFORMS BID 6309	20181453	3 07/06/18	135.76
Invoice: INV-01976			INV-01976	05/23/2018 UNIFORMS BID 6309	20181453	3 07/06/18	92.46
Invoice: INV-01977			INV-01977	05/23/2018 UNIFORMS BID 6309	20181453	3 07/06/18	79.56
Invoice: INV-01978			INV-01978	05/23/2018 UNIFORMS BID 6309	20181453	3 07/06/18	104.56
Invoice: INV-01979			INV-01979	05/23/2018 UNIFORMS BID 6309	20181453	3 07/06/18	54.76
Invoice: INV-02098			INV-02098	06/11/2018 UNIFORMS BID 6309	20181453	3 07/06/18	43.30
Invoice: INV-02114			INV-02114	05/29/2018 UNIFORMS BID 6309	20181453	3 07/06/18	52.14
				CHE	CK 258	432 TOTAL:	1,742.05



 07/06/2018 09:23
 Cleveland Metroparks
 P 29

 ask
 A/P CASH DISBURSEMENTS
 apcshdsb

CASH ACCOUNT: 0000000 10 CHECK NO CHK DATE TYPE V		Cash NAME	VOUCHER	INVOICE	INV DATE	PO	CHECK RUN	NET
					INVOICE DTL DESC			
258433 07/06/2018 PRTD Invoice: 900547369	879	STATE INDUSTRIAL PRO)	900547369	06/27/2018 JANITORIAL SUPPLIES		07/06/18	1,329.00
					CHEC	2K 258	433 TOTAL:	1,329.00
258434 07/06/2018 PRTD Invoice: 5/10/18 ZOC		SUMMIT ACADEMY LORAI	:	5/10/18 ZOO	TRIP 06/05/2018 BUS VOUCHER PROGRAM		07/06/18	500.00
					CHEC	258	434 TOTAL:	500.00
258435 07/06/2018 PRTD Invoice: 01-205684	900	SYLVESTER TRUCK & TI	<u>.</u>	01-205684	06/26/2018 TIRES BID 6317	20181454	07/06/18	1,536.24
Invoice: 02-247683				02-247683	06/26/2018 TIRES BID 6317	20181454	07/06/18	296.70
Invoice: 02-247689				02-247689	06/27/2018 TIRES BID 6317	20181454	07/06/18	576.00
Invoice: 02-247629				02-247629	06/19/2018 TIRES BID 6317	20181454	07/06/18	765.60
Invoice: 02-247646				02-247646	06/21/2018 TIRES BID 6317	20181454	07/06/18	369.72
Invoice: 02-247370				02-247370	05/08/2018 TIRES BID 6317	20181454	07/06/18	860.24
Invoice: 01-204843				01-204843	05/07/2018 TIRES BID 6317	20181454	07/06/18	504.08
					CHEC	2K 258	435 TOTAL:	4,908.58
258436 07/06/2018 PRTD Invoice: 115916308	3002	SYSCO FOOD SERVICES		115916308	05/14/2018 CLEANING SUPPLIES S			2,126.85
Invoice: 115931574				115931574	05/22/2018 CLEANING SUPPLIES S			440.49
Invoice: 115931574*				115931574*	05/22/2018 CONCESSION COOP 627			1,418.45
Invoice: 115972937				115972937	06/16/2018 CONCESSION COOP 627			2,521.88
Invoice: 115972937*				115972937*	06/16/2018 CLEANING SUPPLIES S			71.13



07/06/2018 09:23 | Cleveland Metroparks | P 30 ask | A/P CASH DISBURSEMENTS | apcshdsb

ASH ACCOUNT: 0000000 1 CK NO CHK DATE TYPE		Cash NAME	VOUCHER	INVOICE	INV DA	ATE	PO	CHECK RUN	NET
					INVOICE DTL DES	C			
Invoice: 115989845				115989845	06/27/2 CONCESSION COOP			07/06/18	95.78
						CHECK	2584	136 TOTAL:	6,674.58
258437 07/06/2018 PRTD Invoice: INV986024	773	RESIDEX LLC		INV986024	06/25/2 HERBICIDE BID 6		0182030	07/06/18	195.00
Invoice: INV986023				INV986023	06/25/2 HERBICIDE BID 6		0182806	07/06/18	190.00
Invoice: inv990115				inv990115	07/03/2 FERTILIZER BID		0182807	07/06/18	386.00
Invoice: INV990113				INV990113	07/03/2 HERBICIDE BID 6		0182807	07/06/18	580.00
						CHECK	2584	137 TOTAL:	1,351.00
258438 07/06/2018 PRTD Invoice: 0229020-IN		TENABLE PROTECTIVE S		0229020-IN	06/29/2 SECURITY SERVICE			07/06/18 '28/18	960.20
						CHECK	2584	138 TOTAL:	960.20
258439 07/06/2018 PRTD Invoice: 27281	7626	THOMAS BRICK COMPANY		27281	06/11/2 MASONRY STONE	2018 2	0182409	07/06/18	7,759.75
						CHECK	2584	39 TOTAL:	7,759.75
258440 07/06/2018 PRTD Invoice: 01034-3128				01034-312812901	-1001 07/01/2 CABLE-CHALET	2018 2	0181143	07/06/18	34.93
						CHECK	2584	440 TOTAL:	34.93
258441 07/06/2018 PRTD Invoice: 01034-2927				01034-292792305	-3001 07/01/2 INTERNET-MILLST		0181143	07/06/18	49.95
						CHECK	2584	441 TOTAL:	49.95
258442 07/06/2018 PRTD Invoice: 01047-3187				01047-318786002	-2001 06/27/2 INTERNET/CABLE-			07/06/18	96.40
						CHECK	2584	442 TOTAL:	96.40



 07/06/2018 09:23
 Cleveland Metroparks

 ask
 A/P CASH DISBURSEMENTS

 P 31

 apcshdsb

CASH ACCOUNT: 0000000 100000 CHECK NO CHK DATE TYPE VENDOR NAME	Cash	VOUCHER	INVOICE	INV	DATE	PO	CHECK R	UN NET
				INVOICE DTL D	ESC			
258443 07/06/2018 PRTD 3061 TIME Invoice: 01042-312237301-1001	WARNER CABLE-NE		01042-312237301	-1001 07/01 INTERNET-LAL	./2018	2018114	3 07/06/18	129.95
					CHEC	K 25	8443 TOTAL	: 129.95
258444 07/06/2018 PRTD 3061 TIME Invoice: 01036-311730901-0001	WARNER CABLE-NE		01036-311730901	-0001 07/01 INTERNET-MANA		2018114	3 07/06/18	129.95
					CHEC	K 25	8444 TOTAL	: 129.95
258445 07/06/2018 PRTD 3061 TIME Invoice: 01042-312228201-4001	WARNER CABLE-NE		01042-312228201	-4001 07/01 CABLE/INTERNE			3 07/06/18	144.92
					CHEC	K 25	8445 TOTAL	: 144.92
258446 07/06/2018 PRTD 3357 TREE Invoice: INV-390762	STUFF.COM		INV-390762	10/11 TREE CLIMBING		2017287	7 07/06/18	2,104.45
Invoice: INV-391319			INV-391319	10/17 TREE CLIMBING		2017287	7 07/06/18	425.38
Invoice: INV-392501			INV-392501	10/30 TREE CLIMBING		2017287	7 07/06/18	451.05
Invoice: INV-398653			INV-398653	12/21 TREE CLIMBING		2017287	7 07/06/18	150.66
					CHEC	K 25	8446 TOTAL	3,131.54
258447 07/06/2018 PRTD 3091 TRIM Invoice: 29754	ARK SS KEMP & CO		29754	06/26 SMALLWARES-EW			7 07/06/18	1,745.07
Invoice: 32718			32718	06/29 SMALLWARES- E		2018123	7 07/06/18	627.95
					CHEC	K 25	8447 TOTAL	2,373.02
258448 07/06/2018 PRTD 3091 TRIM Invoice: 32158	ARK SS KEMP - CL		32158	06/29 SMALLWARES-ME		2018123	7 07/06/18	545.81
Invoice: 32717			32717	06/29 SMALLWARES-EW			7 07/06/18	1,375.86
Invoice: 32700			32700	06/29 SMALLWARES-E		2018123	7 07/06/18	213.08



 07/06/2018 09:23
 Cleveland Metroparks

 ask
 A/P CASH DISBURSEMENTS

 P 32

 apcshdsb

CASH ACCOUNT: 0000000 100000 Cash CHECK NO CHK DATE TYPE VENDOR NAME	VOUCHER	INVOICE	INV DATE	PO	CHECK RUN	NET
			INVOICE DTL DESC			
			СНЕС	ZK 258	448 TOTAL:	2,134.75
258449 07/06/2018 PRTD 5665 UNITED RENTALS (NORT Invoice: 158454369-001		158454369-001	06/22/2018 TOILET RENTAL BID 6			320.00
Invoice: 158450638-001		158450638-001	06/22/2018 TOILET RENTAL BID 6			139.00
Invoice: 157510039-002		157510039-002	06/21/2018 TOILET RENTAL BID 6			140.00
Invoice: 154900630-005		154900630-005	06/20/2018 TOILET RENTAL BID 6		07/06/18	110.00
			CHEC	2K 258	449 TOTAL:	709.00
258450 07/06/2018 PRTD 3141 UNIVERSAL NORTH INC Invoice: 63599		63599	06/12/2018 VOLUNTEER PICNIC GI		07/06/18	1,794.80
			CHEC	CK 258	450 TOTAL:	1,794.80
258451 07/06/2018 PRTD 3147 UPS Invoice: 0000X30804248		0000X30804248	06/16/2018 EN DELIVERY	20181098	07/06/18	607.01
Invoice: 0000X30804218		0000X30804218	05/26/2018 EN DELIVERY	20181098	07/06/18	11.38
			CHEC	258	451 TOTAL:	618.39
258452 07/06/2018 PRTD 977 UTZ QUALITY FOODS, I Invoice: 078922256	:	078922256	06/21/2018 CONCESSION SS 6307-		07/06/18	363.34
Invoice: 103810025		103810025	06/26/2018 CONCESSION SS 6307-		07/06/18	96.98
Invoice: 102911872		102911872	05/31/2018 CONCESSION SS 6307-		07/06/18	112.20
Invoice: 103810034		103810034	06/28/2018 CONCESSION SS 6307-		07/06/18	109.72
			CHEC	2K 258	452 TOTAL:	682.24
258453 07/06/2018 PRTD 3171 VAN AUKEN AKINS ARCH Invoice: 18218	I	18218	05/31/2018 GORILLA EXHIBIT	20173011	07/06/18	20,879.88
		18203	05/31/2018	20171461	07/06/18	21,141.38



P 33 apcshdsb

07/06/2018 09:23 | Cleveland Metroparks
ask | A/P CASH DISBURSEMENTS

CASH ACCOUNT: 0000000 1000 HECK NO CHK DATE TYPE VEN		VOUCHER	INVOICE	INV DATE	PO	CHECK RUN	NET
				INVOICE DTL DESC			
Invoice: 18203				SNOW LEOPARDS/RED	PANDAS 1	EXHIBIT	
				CHE	CK 2	58453 TOTAL:	42,021.26
258454 07/06/2018 PRTD Invoice: 4521851-IN	980 VANCE OUTDOORS, INC		4521851-IN	06/29/2018 RANGER SUPPLIES	201824	33 07/06/18	480.83
				CHE	CK 2	58454 TOTAL:	480.83
258455 07/06/2018 PRTD Invoice: 116000257-1	983 VASU COMMUNICATIONS	ı	116000257-1	05/23/2018 RADIO REPAIR	201821	81 07/06/18	357.44
Invoice: 116000281-1			116000281-1	06/18/2018 RADIO REPAIR	201821	81 07/06/18	310.00
Invoice: 116000280-1			116000280-1	06/15/2018 RADIO REPAIR	201821	81 07/06/18	180.00
Invoice: 112000045-1			112000045-1	06/15/2018 RADIO REPAIR	201821	81 07/06/18	285.00
Invoice: 116000270-1			116000270-1	06/11/2018 RADIO REPAIR	201821	81 07/06/18	296.88
Invoice: 121000176-1			121000176-1	05/23/2018 RADIO REPAIR	201821	81 07/06/18	318.00
Invoice: 116000246-1			116000246-1	05/17/2018 RADIO REPAIR	201821	81 07/06/18	139.00
				CHE	CK 2	58455 TOTAL:	1,886.32
258456 07/06/2018 PRTD 3 Invoice: 542045995-000			542045995-00001	06/23/2018 M2M SERVICE 5/24-6		91 07/06/18	213.71
				CHE	CK 2	58456 TOTAL:	213.71
258457 07/06/2018 PRTD 3 Invoice: 242043724-000			242043724-00006	06/23/2018 IPAD SERVICE 5/24-		91 07/06/18	65.08
				CHE	CK 2	58457 TOTAL:	65.08
258458 07/06/2018 PRTD 3 Invoice: 442012861-000			442012861-00001	06/23/2018 IPAD SERVICE 5/24-		91 07/06/18	154.37



 07/06/2018 09:23
 Cleveland Metroparks
 P 34

 ask
 A/P CASH DISBURSEMENTS
 apcshdsb

CASH ACCOUNT: 0000000 100000 CHECK NO CHK DATE TYPE VENDOR	Cash NAME V	VOUCHER	INVOICE	INV DATE	PO	CHECK RUN	NET
				INVOICE DTL DESC			
				СНЕС	!K 2!	58458 TOTAL:	154.37
258459 07/06/2018 PRTD 3177 Invoice: 242043724-00003	VERIZON WIRELESS		242043724-00003	06/23/2018 IPAD SERVICE 5/24-6		91 07/06/18	157.50
				CHEC	!K 2!	58459 TOTAL:	157.50
258460 07/06/2018 PRTD 3177 Invoice: 242043724-00002	VERIZON WIRELESS		242043724-00002	06/23/2018 IPAD SERVICE 5/24-6		91 07/06/18	161.29
				CHEC	!K 2!	58460 TOTAL:	161.29
258461 07/06/2018 PRTD 3177 Invoice: 342021158-00001	VERIZON WIRELESS			06/23/2018 IPAD SERVICE 5/24-6		91 07/06/18	190.00
				CHEC	!K 2!	58461 TOTAL:	190.00
258462 07/06/2018 PRTD 3177 Invoice: 242043724-00001	VERIZON WIRELESS		242043724-00001	06/23/2018 IPAD SERVICE 5/24-6		91 07/06/18	237.63
				CHEC	!K 2!	58462 TOTAL:	237.63
258463 07/06/2018 PRTD 3177 Invoice: 386113048-00038	VERIZON WIRELESS		386113048-00038	06/23/2018 IPAD SERVICE 5/24-6		91 07/06/18	371.73
				CHEC	!K 2!	58463 TOTAL:	371.73
258464 07/06/2018 PRTD 3178 Invoice: B00065	VERMEER SALES & SERV		в00065	06/25/2018 CHIPPER	201826	11 07/06/18	60,445.00
				CHEC	!K 2!	58464 TOTAL:	60,445.00
258465 07/06/2018 PRTD 3218 Invoice: INV00696429	THE KNOT		INV00696429	07/04/2018 ADVERTISING #6322	201817	90 07/06/18	6,330.00
				CHEC	!K 2!	58465 TOTAL:	6,330.00
258466 07/06/2018 PRTD 3264 Invoice: 330-278-2160	WINDSTREAM		330-278-2160	06/30/2018 TELEPHONE 6/28-7/27		85 07/06/18	218.40
				CHEC	!K 2!	58466 TOTAL:	218.40



*** GRAND TOTAL *** 1,736,721.10

07/06/2018 09:23 ask |Cleveland Metroparks |A/P CASH DISBURSEMENTS P 35 apcshdsb

CASH ACCOUNT: 0000000 10 CHECK NO CHK DATE TYPE V	0000 Cash ENDOR NAME	VOUCHER	INVOICE		INV D	DATE	PO	CHECK RUN	NET
				INVOI	CE DTL DE	sc			
258467 07/06/2018 PRTD Invoice: 6155671	3830 WINZER USA		6155671	MISC.	07/02/ HARDWARE		201812	221 07/06/18	318.57
						CHEC	к 2	258467 TOTAL:	318.57
258468 07/06/2018 PRTD Invoice: 20359	3294 YELLOW DOG SOFTWARE		20359	INVEN'	07/01/ TORY SYST		201813	394 07/06/18	1,014.19
						CHEC	к 2	258468 TOTAL:	1,014.19
258469 07/06/2018 PRTD Invoice: 103679	3304 ZASHIN & RICH, CO.,		103679	LEGAL	05/31/ FEES-MCL			379 07/06/18	353.20
Invoice: 103678			103678	LEGAL	05/31/ FEES-HAP			379 07/06/18	326.20
						CHEC	к 2	258469 TOTAL:	679.40
		N	UMBER OF CHECKS	155	***	CASH	ACCOU	JNT TOTAL ***	1,736,721.10
					COUNT		AM	MOUNT	
		Т	OTAL PRINTED CHE	CKS	155	1,	736,72	21.10	

Visa and Visa Travel Card

06/10/2018 to 07/07/2018

Supplier	Merchant Category	Amount USD
#33 Marcellas Total	Eating Places/Restaurants (5812)	\$18.00
262 Allied Bldg Prod Total	Construction Materials - Def (5039)	\$128.00
4imprint Total	Other Direct Marketers (5969)	\$214.18
4te*culligan Of Cleveland Total	Plumbing/Heating Equipment (5074)	\$110.20
5-030-Warrendale Total	Toll And Bridge Fees (4784)	\$48.35
5121 Dominos Pizza Total	Fast Food Restaurants (5814)	\$37.90
5-161-Breezewood Total	Toll And Bridge Fees (4784)	\$38.70
7-002- Gateway Total	Toll And Bridge Fees (4784)	\$7.45
800-Ceo-Read Total	Misc Speciality Retail (5999)	\$44.17
95497 - Standard Parking Total	Parking Lots, Meters, Garages (7523)	\$74.00
A & D - Lifesource Total	Lab/Med/Hospital Equipment (5047)	\$87.97
A&j Trophy & Engraving Total	Misc Gen Merchandise - Def (5399)	\$477.84
Aa Cargo Total	Courier Services (4215)	\$292.19
Abc Rental - 2 Party Safa Total	Equip/Furn Rent/Lease Serv (7394)	\$89.00
Abc Supply 0077 Total	Construction Materials - Def (5039)	\$723.98
Abel Truck Parts Total	Automotive Parts Stores (5533)	\$888.87
Abm Euclid Prospect 8128 Total	Parking Lots, Meters, Garages (7523)	\$10.00
Abm Parking 55 Public Sq Total	Parking Lots, Meters, Garages (7523)	\$11.00
Abm Parking Halle Garage Total	Parking Lots, Meters, Garages (7523)	\$9.00
Abm Parking Lot 8121 Total	Parking Lots, Meters, Garages (7523)	\$3.00
Ac Hotels By Marriott Total	Marriott (3509)	\$886.60
Ace 51 Independence Total	Hardware Stores (5251)	\$145.77
Ace 56 Westlake Total	Hardware Stores (5251)	\$99.97
Ace 65 Kamms Corner Total	Hardware Stores (5251)	\$113.59
Ace Tools Aim Supply Total	Hardware Stores (5251)	\$22.87
Acme No. 20 Total	Grocery Stores/Supermarkets (5411)	\$31.61
Acorn Naturalists Total	Stationery Stores (5943)	\$193.18
Act*smart Business Net Total	Business Services - Default (7399)	\$670.00
Act*usa Triathlon Total	Charitable/Soc Service Orgs (8398)	\$236.20
Act*usat Total	Sport/Recreational Camps (7032)	\$53.38
Active Plumbing Total	Plumbing/Heating Equipment (5074)	\$17.45
Acushnet Company Total	Sporting Goods Stores (5941)	\$231.51
Advance Auto Parts #1617 Total	Automotive Parts Stores (5533)	\$63.70
Aerostich Riderwear Total	Motorcycle Dealers (5571)	\$177.00
Aetna Plastics Corp Total	Industrial Supplies - Def (5085)	\$7.10
Affordable Wiping Rags An Total	Industrial Supplies - Def (5085)	\$187.00
Airgass North Total	Chemicals/Allied Prods - Def (5169)	\$1,511.72
Akron Pest Control Llc Total	Disinfect/Exterminate Serv (7342)	\$68.00

Supplier	Merchant Category	Amount USD
Akron Tractor & Equipm Total	Commercial Equipment - Default (5046)	\$28.00
Aladdins Eatery Total	Eating Places/Restaurants (5812)	\$14.10
Alaska Air Total	Alaska Air (3256)	\$214.00
Aldi 63030 Total	Grocery Stores/Supermarkets (5411)	\$105.92
Am Leonard Total	Combination Catalog & Retail (5965)	\$1,445.69
Amazon Mktplace Pmts Total	Book Stores (5942)	\$5,864.07
Amazon Mktplace Pmts Www. Total	Book Stores (5942)	\$5,041.68
Amazon.Com Total	Book Stores (5942)	\$3,153.80
Amazon.Com Amzn.Com/bill Total	Book Stores (5942)	\$1,270.83
Amelias Taqueria 3 Total	Eating Places/Restaurants (5812)	\$8.51
American Laboratory Tradi Total	Lab/Med/Hospital Equipment (5047)	\$675.00
American Planning A Total	Charitable/Soc Service Orgs (8398)	\$125.00
Amerigas Total	Fuel Dealers (5983)	\$122.71
Amz*franklinplanner Total	Business Services - Default (7399)	\$74.41
An Ford Westlake Total	Automobile Dealers And Leasing (5511)	\$994.60
Apex Pest Control Service Total	Disinfect/Exterminate Serv (7342)	\$83.20
Apl* Itunes.Com/bill Total	Record Shops (5735)	\$4.22
Apl*itunes.Com/Bill Total	Computer Software Stores (5734)	\$5.98
Appalachian Outfitters Total	Sporting Goods Stores (5941)	\$55.50
Applied Ind Tech 2130 Total	Industrial Supplies - Def (5085)	\$6.67
Applied Ind Tech 2141 Total	Industrial Supplies - Def (5085)	\$31.02
Apw Distributing Inc Total	Hardware Stores (5251)	\$139.00
Aramark Cleveland Ocs Total	Commercial Equipment - Default (5046)	\$868.00
Arbor Assays Total	Testing Labs (Non-Medical) (8734)	\$172.50
Arborwear Llc Total	Durable Goods - Default (5099)	\$1,669.00
Around The Bend Willow Total	Furniture/Equip Stores (5712)	\$900.00
Assoc Of Zoos & Aquar Total	Member Organizations - Def (8699)	\$1,900.00
Atl Business Chronicle Total	Misc Food Stores - Default (5499)	\$18.17
Auntie Anne & Cinnabon # Total	Fast Food Restaurants (5814)	\$6.38
Automotive Distributors C Total	Motor Vehicle Supply/New Parts (5013)	\$1,941.15
Autozone #1771 Total	Automotive Parts Stores (5533)	\$5.99
Autozone1996autozone Total	Automotive Parts Stores (5533)	\$115.95
Award Co Of America In Total	Continuity/Subscription Mercht (5968)	\$243.50
Aws #141277218 Total	Business Services - Default (7399)	\$111.65
Aws #141324624 Total	Business Services - Default (7399)	\$12.02
Aztec Steel Total	Misc Speciality Retail (5999)	\$114.50
B&h Photo 800-606-6969 Total	Other Direct Marketers (5969)	\$61.60
Badge A Minit Total	Hardware Equipment/Supplies (5072)	\$110.95
Baker Vehicle Systems In Total	Commercial Equipment - Default (5046)	\$7,856.22
Bakercorp Total	Construction Materials - Def (5039)	\$483.14
Bankers Hill Total	Eating Places/Restaurants (5812)	\$37.71
Bath Tractor Llc Total	Lawn/Garden Supply/Nursery (5261)	\$115.50
Batteries + Bulbs#0927 Total	Misc Speciality Retail (5999)	\$49.99

Supplier	Merchant Category	Amount USD
Batteries Plus #0139 Total	Misc Speciality Retail (5999)	\$87.96
Bearing Service Co Total	Industrial Supplies - Def (5085)	\$198.97
Beattys Sports Total	Bicycle Shops/Sales/Service (5940)	\$736.00
Bed Bath & Beyond #458 Total	Misc Home Furnishing (5719)	-\$34.54
Bed Bath & Beyond #651 Total	Misc Home Furnishing (5719)	\$105.53
Ben Meadows Total	Industrial Supplies - Def (5085)	\$129.42
Best Buy 00002857 Total	Electronics Sales (5732)	\$189.98
Best Sand Company Total	Lumber/Build. Supply Stores (5211)	\$1,307.07
Bfg Supply Co Total	Landscape/Horticultural Ser (780)	\$200.28
Bibibop Asian Grill 5th A Total	Eating Places/Restaurants (5812)	\$12.48
Bob Gillingham Ford Total	Automobile Dealers And Leasing (5511)	\$574.10
Bonnie Speed Delivery Total	Business Services - Default (7399)	\$57.00
Bortnick Tractor Total	Misc Auto Dealers - Default (5599)	\$642.23
Boyas Excavating Inc Total	Business Services - Default (7399)	\$1,594.50
Bp#9088246goasis Ashland Total	Automated Fuel Dispensers (5542)	\$10.74
Bremec Greenhouse Total	Lawn/Garden Supply/Nursery (5261)	\$612.43
Brightsign Llc Total	Mgmt/Consult/Public Rel Ser (7392)	\$99.00
Broderbund Com Total	Missing Merchant Category (0)	\$32.01
Brt Charter Service Total	Business Services - Default (7399)	\$1,050.00
Bruder, Inc Total	Construction Materials - Def (5039)	\$93.60
Brunswick Chrysler Total	Automobile Dealers And Leasing (5511)	\$347.00
Buffer Business Mnthly Total	Misc Publishing & Printing (2741)	\$99.00
Buffer Respond Total	Misc Publishing & Printing (2741)	\$350.00
Build.Com Total	Home Supply Warehouse Stores (5200)	\$624.00
Buildasign.Com Total	Durable Goods - Default (5099)	\$201.85
Burger King - Hia Sn1048 Total	Fast Food Restaurants (5814)	\$7.11
Burger King 4oh05 Total	Fast Food Restaurants (5814)	\$6.24
Cabelas Promotions Total	Sporting Goods Stores (5941)	\$70.63
Cabelas Retail 077 Total	Sporting Goods Stores (5941)	\$651.72
Cahoon Nursery Total	Florist Supplies/Nursery Stock (5193)	\$614.91
Calculated Custom Metal Total	Spec Contractors - Default (1799)	\$28.60
Campbells Sweets Factory Total	Candy/Nut/Confection Store (5441)	\$137.15
Car Parts Warehous Total	Automobile Dealers And Leasing (5511)	\$3,292.67
Caribou Coffee Total	Fast Food Restaurants (5814)	\$9.53
Carolina Biologic Supply Total	Lab/Med/Hospital Equipment (5047)	\$58.00
Carquest 9306 Total	Automotive Parts Stores (5533)	\$361.82
Carriage Auto Supplies Total	Motor Vehicle Supply/New Parts (5013)	\$759.35
Carter Lumber Total	Lumber/Build. Supply Stores (5211)	\$259.28
Casa Verde Growers Total	Lawn/Garden Supply/Nursery (5261)	\$187.90
Cava Mezze Mediterrane Total	Eating Places/Restaurants (5812)	\$11.33
Cbt Nuggets Total	Business/Secretarial School (8244)	\$84.00
Cdw Govt #nfq2608 Total	Computers/Peripherals/Software (5045)	\$358.42
Central Exterminating Com Total	Veterinary Services (742)	\$140.00

Supplier	Merchant Category	Amount USD
Century Equipment Total	Business Services - Default (7399)	\$3,376.73
Certifit Auto Parts-Oh Total	Automotive Parts Stores (5533)	\$68.75
Chagrin Pet & Garden Supp Total	Lawn/Garden Supply/Nursery (5261)	\$306.14
Chain Saw Sales Total	Hardware Stores (5251)	\$696.32
Chance Rides Mfg Inc Total	Electrical Parts/Equipment (5065)	\$194.37
Chez Lando Total	Lodging/Hotels/Motels/Resorts (7011)	\$138.00
Chick-Fil-A #01306 Total	Fast Food Restaurants (5814)	\$8.00
Chroniclegazetteradio Total	Continuity/Subscription Mercht (5968)	-\$172.36
Chucks Custom Total	Auto Service Shops/Non Dealer (7538)	\$806.18
Cibo Express Ctb C Total	Misc Food Stores - Default (5499)	\$10.36
Cintas 60a Sap Total	Business Services - Default (7399)	\$496.54
Cisco Systems Total	Family Clothing Stores (5651)	\$95.99
Clemet East 55th Restaura Total	Eating Places/Restaurants (5812)	\$331.89
Clemet Heritage Parking Total	Govt Serv - Default (9399)	\$5.00
Clemet Merwins Warf Total	Eating Places/Restaurants (5812)	\$207.12
Cleve Plumbing Supply Total	Plumbing/Heating Equipment (5074)	\$663.57
Cleve Steel Tool Total	Industrial Supplies - Def (5085)	\$350.00
Cleveland Garden C Total	Florist Supplies/Nursery Stock (5193)	\$34.77
Cleveland Hermetic & S Total	Plumbing/Heating Equipment (5074)	\$5,878.01
Cleveland Lumber Co. Total	Lumber/Build. Supply Stores (5211)	\$2,442.77
Cleveland Museum Nat H Total	Gift/Card/Novelty And Souvenir Stores (5947)	\$30.00
Cleveland Printwear Inc Total	Mens/Womens Clothing Stores (5691)	\$1,081.40
Cleveland Tool & Cutter I Total	Hardware Stores (5251)	\$136.50
Cleveland Vicon Total	Hardware Equipment/Supplies (5072)	\$32.00
Cleveland Water Internet Total	Utilities/Elec/Gas/H2O/Sani (4900)	\$1,276.04
Cloudinary Ltd Total	Computer Program/Sys Design (7372)	\$49.00
Comdoc, Inc. Total	Commercial Equipment - Default (5046)	\$300.00
Container Compliance Total	Industrial Supplies - Def (5085)	\$600.00
Coogans Total	Eating Places/Restaurants (5812)	\$11.29
Core & Main Lp 256 Total	Construction Materials - Def (5039)	\$1,782.57
Costco Whse #0344 Total	Wholesale Clubs (5300)	\$213.68
Costco Whse #0625 Total	Wholesale Clubs (5300)	\$374.51
Country Home Products Total	Other Direct Marketers (5969)	\$22.97
Cpo Commerce, Llc Total	Hardware Equipment/Supplies (5072)	\$438.00
Crains Cleveland Events Total	Other Direct Marketers (5969)	\$25.00
Crop Bistro Total	Eating Places/Restaurants (5812)	\$58.76
Crop Prod Serv 1368 Total	Agricultural Co-Operative (763)	\$223.75
Csu-Internet Total	Colleges/Univ/Jc/Profession (8220)	\$5.00
Culinart - United Nati Total	Fast Food Restaurants (5814)	\$4.70
Custom Clutch, Joi Total	Auto Service Shops/Non Dealer (7538)	\$246.32
Custom Electric Service Total	Electrical Parts/Equipment (5065)	\$1,134.00
Cutter Equipment Compa Total	Lawn/Garden Supply/Nursery (5261)	\$637.00
Cuy Cty Auto Title Nolm Total	Govt Serv - Default (9399)	\$38.11

Supplier	Merchant Category	Amount USD
Cvs/pharmacy #03339 Total	Drug Stores & Pharmacies (5912)	\$2.49
Cvs/pharmacy #04282 Total	Drug Stores & Pharmacies (5912)	\$165.12
Cxt Incorporated Total	Construction Materials - Def (5039)	\$172.28
Dairy One Cooperativ Total	Commercial Equipment - Default (5046)	\$74.00
Daves Supermarket Total	Grocery Stores/Supermarkets (5411)	\$206.02
David Williams And Ass Total	Industrial Supplies - Def (5085)	\$255.00
Dbc Total	Combination Catalog & Retail (5965)	\$91.58
Deals Total	Variety Stores (5331)	\$15.00
Dean Supply Total	Commercial Equipment - Default (5046)	\$292.44
Delta Air Total	Delta (3058)	\$404.70
Dinos Catering At A Total	Caterers (5811)	\$51.92
Discount Tape N Roll Total	Stationery/Office Supplies (5111)	\$149.40
Discountmugs.Com Total	Catalog Merchant (5964)	\$489.60
Displays2go Total	Durable Goods - Default (5099)	\$40.43
Distillata Co. Total	Durable Goods - Default (5099)	\$150.50
Div Of Ind Comp Fiscal Total	Govt Serv - Default (9399)	\$4,436.75
Diy Home Center.Com Total	Hardware Stores (5251)	\$221.98
Dmf Bait Total	Sporting Goods Stores (5941)	\$127.50
Dmsprinting Total	Advertising Services (7311)	\$508.00
Dodd Camera #102 Total	Camera & Photo Supply Store (5946)	\$487.77
Dog Waste Depot Total	Pet Stores/Food & Supply (5995)	\$839.88
Dollar General #13569 Total	Variety Stores (5331)	\$5.80
Dollar Tree Total	Variety Stores (5331)	\$66.00
Dollar-General #8052 Total	Variety Stores (5331)	\$21.75
Dominos 5121 Total	Fast Food Restaurants (5814)	\$20.00
Dri*printing Services Total	Stationery/Office Supplies (5111)	\$794.57
Drury Columbus Cv Ctr Total	Drury Inn (3693)	\$357.00
Drury Inns Total	Drury Inn (3693)	\$407.98
Duke Printing And Total	Misc Publishing & Printing (2741)	\$150.59
Dultmeier Sales Llc Total	Industrial Supplies - Def (5085)	\$125.69
Dunkin #306582 Q35 Total	Fast Food Restaurants (5814)	\$5.97
Dunn Hdwe Llc Total	Hardware Stores (5251)	\$4.89
Eagle Mechanical Llc Total	Heating (1711)	\$998.00
Eat Street - Hia Sn1048 Total	Fast Food Restaurants (5814)	\$19.61
E-Conolight Total	Electrical Parts/Equipment (5065)	\$689.81
Eddys Bike Shop North Olm Total	Bicycle Shops/Sales/Service (5940)	\$119.97
Eden/Rembrandtsquare H Total	Lodging/Hotels/Motels/Resorts (7011)	\$495.57
Eig Total	Continuity/Subscription Mercht (5968)	\$505.00
Ej Usa Cleveland Total	Durable Goods - Default (5099)	\$95.95
Electrical Appliance Repa Total	Misc Repair Services (7699)	\$1,071.50
Elyria Fence Inc Total	Carpentry (1750)	\$955.20
Elyria Rural King Supply Total	Home Supply Warehouse Stores (5200)	\$179.98
Emerald Necklace Restaura Total	Eating Places/Restaurants (5812)	\$711.00

Supplier	Merchant Category	Amount USD
Enterprise Car Tolls Total	Toll And Bridge Fees (4784)	\$8.10
Enterprise Rent-A-Car Total	Enterprise Rent-A-Car (3405)	\$269.70
Envatomarket42241663 Total	Advertising Services (7311)	\$20.00
Enviroserve Jv Limited Total	Business Services - Default (7399)	\$432.80
Eps Supply, Inc Total	Plumbing/Heating Equipment (5074)	\$3,456.43
Etsy.Com Total	Misc Apparel/Access Shops (5699)	\$157.48
Evacuumstore.Com Total	Electronics Sales (5732)	\$8.98
Event Source Total	Equip/Furn Rent/Lease Serv (7394)	\$485.00
Exit 11 Tire Total	Tire Retread/Repair Shops (7534)	\$37.50
Expedia 7363434121383 Total	Travel Agencies (4722)	\$147.71
Facebk *2x3y4galw2 Total	Advertising Services (7311)	\$705.76
Facebk *3x3y4galw2 Total	Advertising Services (7311)	\$44.24
Facebk *4k5engslw2 Total	Advertising Services (7311)	\$750.00
Facebk *5ayy4gelw2 Total	Advertising Services (7311)	\$750.00
Facebk *67gtrgwkw2 Total	Advertising Services (7311)	\$1.92
Facebk *bq232gnlw2 Total	Advertising Services (7311)	\$702.73
Facebk *c8mzngwkw2 Total	Advertising Services (7311)	\$671.48
Facebk *dmzhlgslw2 Total	Advertising Services (7311)	\$715.52
Facebk *dq232gnlw2 Total	Advertising Services (7311)	\$47.27
Facebk *e273vfjlw2 Total	Advertising Services (7311)	\$750.00
Facebk *emzhlgslw2 Total	Advertising Services (7311)	\$34.48
Facebk *flh2kgwkw2 Total	Advertising Services (7311)	\$689.68
Facebk *grm53galw2 Total	Advertising Services (7311)	\$651.14
Facebk *hlh2kgwkw2 Total	Advertising Services (7311)	\$60.32
Facebk *krm53galw2 Total	Advertising Services (7311)	\$98.86
Facebk *kyglpgwkw2 Total	Advertising Services (7311)	\$644.89
Facebk *mpswggwlw2 Total	Advertising Services (7311)	\$750.00
Facebk *nmd3hgwlw2 Total	Advertising Services (7311)	\$750.00
Facebk *p8mzngwkw2 Total	Advertising Services (7311)	\$78.52
Facebk *pyglpgwkw2 Total	Advertising Services (7311)	\$105.11
Facebk *x8ycbgwlw2 Total	Advertising Services (7311)	\$573.27
Facebk *y6gtrgwkw2 Total	Advertising Services (7311)	\$301.16
Facebk *y8ycbgwlw2 Total	Advertising Services (7311)	\$176.73
Family Dollar #10082 Total	Variety Stores (5331)	\$42.00
Family Dollar #7952 Total	Variety Stores (5331)	\$45.00
Famous Supply Total	Industrial Supplies - Def (5085)	\$49.86
Fantastic Embroidery And Total	Tailor/Seamstress/Alters (5697)	\$1,495.10
Farfromboringpromotionsco Total	Advertising Services (7311)	\$986.00
Fastenal Company01 Total	Hardware Stores (5251)	\$149.16
Fasteners Plus Total	Hardware Stores (5251)	\$639.99
Fastenerusa Systems Total	Gen Contractors Residentl/Coml (1520)	\$199.95
Fastsigns 221601 Total	Durable Goods - Default (5099)	\$725.00
Fedex Total	Courier Services (4215)	\$656.19

Supplier	Merchant Category	Amount USD
Fedexoffice 00012351 Total	Quick Copy/Repro Services (7338)	\$42.01
Ferguson Ent 1591 Total	Plumbing/Heating Equipment (5074)	\$38.38
Ferguson Ents 1953 Total	Plumbing/Heating Equipment (5074)	\$208.68
Ferguson Wtrwrks #527 Total	Plumbing/Heating Equipment (5074)	\$98.42
Fibre Glast Total	Industrial Supplies - Def (5085)	\$618.05
First Aid Supplies Onl Total	Misc Gen Merchandise - Def (5399)	\$50.68
Fisher Auto Parts 554 Total	Automotive Parts Stores (5533)	\$132.82
Fisher Fed Auto Pt 517 Total	Automotive Parts Stores (5533)	\$70.35
Fisher Fed Auto Pt 523 Total	Automotive Parts Stores (5533)	\$239.98
Fisher Fed Auto Pt 526 Total	Automotive Parts Stores (5533)	\$1,936.94
Five Below 503 Total	Variety Stores (5331)	\$40.00
Five Below 504 Total	Variety Stores (5331)	\$32.00
Five Below 505 Total	Variety Stores (5331)	\$8.00
Flowerama #148 Total	Florists (5992)	\$10.00
Forum For Volunteer Admin Total	Member Organizations - Def (8699)	\$375.00
Front Office 2 Total	Lodging/Hotels/Motels/Resorts (7011)	\$480.00
Front Street Garage Total	Parking Lots, Meters, Garages (7523)	\$8.00
Fun Express Total	Catalog Merchant (5964)	\$96.57
Funflicks Outdoor Movie O Total	Equip/Furn Rent/Lease Serv (7394)	\$684.55
Gales Garden Center Total	Gift/Card/Novelty And Souvenir Stores (5947)	\$139.86
Gales Wiby His Grdn Total	Lawn/Garden Supply/Nursery (5261)	\$120.93
Galls Total	Uniforms & Commercial Clothing (5137)	\$1,562.00
Ganley Lincoln Total	Automobile Dealers And Leasing (5511)	\$2,512.14
Ganz-On-Line Total	Piece Goods/Notions/Dry Goods (5131)	\$1,368.00
Gardiner Service Com Total	Heating (1711)	\$500.94
Gatto Electric Supply Total	Electrical Parts/Equipment (5065)	\$91.93
Gem Edwards Pharmacy - Mo Total	Drug Stores & Pharmacies (5912)	\$288.02
Gfs Store #0512 Total	Grocery Stores/Supermarkets (5411)	\$1,900.21
Gfs Store #0600 Total	Grocery Stores/Supermarkets (5411)	\$430.38
Gfs Store #0954 Total	Grocery Stores/Supermarkets (5411)	\$453.77
Gfs Store #1517 Total	Grocery Stores/Supermarkets (5411)	\$424.42
Gfs Store #1987 Total	Grocery Stores/Supermarkets (5411)	\$1,280.06
Giant Eagle #4088 Total	Grocery Stores/Supermarkets (5411)	\$38.89
Giant Eagle #5810 Total	Grocery Stores/Supermarkets (5411)	\$19.92
Giant Eagle #5831 Total	Grocery Stores/Supermarkets (5411)	\$9.96
Giant-Eagle #0216 Total	Grocery Stores/Supermarkets (5411)	\$8.98
Giant-Eagle #1217 Total	Grocery Stores/Supermarkets (5411)	\$33.91
Giant-Eagle #2108 Total	Grocery Stores/Supermarkets (5411)	\$33.39
Giant-Eagle #6299 Total	Grocery Stores/Supermarkets (5411)	\$58.94
Giant-Eagle #6359 Total	Grocery Stores/Supermarkets (5411)	\$9.36
Giant-Eagle #6376 Total	Grocery Stores/Supermarkets (5411)	\$293.99
Giant-Eagle #6381 Total	Grocery Stores/Supermarkets (5411)	\$110.00
Gih*globalindustrialeq Total	Industrial Supplies - Def (5085)	\$557.48

Supplier	Merchant Category	Amount USD
Giordanos Prudential Total	Eating Places/Restaurants (5812)	\$32.55
Global Rescue Llc Total	Med/Health Services - Def (8099)	\$315.00
Goodyear Commercial Tire Total	Auto Service Shops/Non Dealer (7538)	\$88.56
Grainger Total	Industrial Supplies - Def (5085)	\$13,080.45
Graybar Electric Total	Electrical Parts/Equipment (5065)	\$1,258.44
Graybar Electric Company Total	Electrical Parts/Equipment (5065)	\$117.20
Great Lakes Fence Total	Spec Contractors - Default (1799)	\$88.42
Greater Cleveland Aqua Total	Aquariums/Seaquariums (7998)	\$89.50
Green Light Depot Total	Electrical Parts/Equipment (5065)	\$549.75
Grimco Inc Total	Durable Goods - Default (5099)	\$7,051.93
Grindstone Landscape Supp Total	Landscape/Horticultural Ser (780)	\$145.00
Gvb Expl. Trams Total	Transportation Svcs - Default (4789)	\$3.51
Hach Company Total	Industrial Supplies - Def (5085)	\$263.07
Hajoca Welker-Mckee 143 Total	Plumbing/Heating Equipment (5074)	\$3,383.44
Hampton Inn Columbus Total	Hampton Inn (3665)	\$99.00
Hanna Garage Total	Parking Lots, Meters, Garages (7523)	\$8.00
Harbor Freight Tools 202 Total	Hardware Stores (5251)	\$3.99
Harbor Freight Tools 461 Total	Hardware Stores (5251)	\$131.84
Harbor Freight Tools 484 Total	Hardware Stores (5251)	\$135.93
Harpers Ferry Nhp-Caht Es Total	Govt Serv - Default (9399)	\$10.00
Harrington22clevelandind Total	Industrial Supplies - Def (5085)	\$1,174.18
Harris Battery Co. 004 Total	Industrial Supplies - Def (5085)	\$1,121.91
Heinens #11 Total	Grocery Stores/Supermarkets (5411)	\$23.97
Heinens #17 Total	Grocery Stores/Supermarkets (5411)	\$46.63
Heinens #7 Total	Grocery Stores/Supermarkets (5411)	\$47.78
Hepner Air Filter Service Total	Heating (1711)	\$265.68
Hills Pet Nutrition Sls Total	Pet Stores/Food & Supply (5995)	\$289.62
Hilti Inc Total	Hardware Stores (5251)	\$902.82
Hilton Internationals Total	Hilton International (3535)	\$1,374.97
Hissong Kenworth Gmc Inc Total	Automobile Dealers And Leasing (5511)	\$31.08
Hmshost Amsterdam Schipho Total	Fast Food Restaurants (5814)	\$45.10
Hmshost Arnhem Total	Fast Food Restaurants (5814)	\$10.61
Hobby Lobby #446 Total	Hobby/Toy/Game Stores (5945)	\$74.60
Holiday Inn & Suites Orl Total	Holiday Inn (3501)	\$400.52
Hotel Royal Oak Total	Lodging/Hotels/Motels/Resorts (7011)	\$126.14
Huberts Polish Kitchen Total	Eating Places/Restaurants (5812)	\$14.00
Hudsonnews St734 Total	News Dealers/Newsstands (5994)	\$3.49
Hummert International Inc Total	Florist Supplies/Nursery Stock (5193)	\$132.76
Hyatt Regency Chicago Total	Hyatt (3640)	\$1,264.29
Ice Cream Specialt Total	Dairy Product Stores (5451)	\$2,165.80
Idcardsystem.Com Total	Computers/Peripherals/Software (5045)	\$204.88
Idexx Distribution Inc Total	Lab/Med/Hospital Equipment (5047)	\$340.12
ldm Worldwide, Llc Total	Construction Materials - Def (5039)	\$183.74

Supplier	Merchant Category	Amount USD
Idn Hardware Sales,inc Total	Construction Materials - Def (5039)	\$250.80
Immuno Biological Laborat Total	Medical/Dental Labs (8071)	\$510.00
In *american Barricade Re Total	Misc Personal Serv - Def (7299)	\$1,000.00
In *aquatic Equipment And Total	Industrial Supplies - Def (5085)	\$1,013.31
In *central Window Cleani Total	Misc Personal Serv - Def (7299)	\$65.00
In *fishman Chemical Of N Total	Misc Personal Serv - Def (7299)	\$180.00
In *flame Designz, Llc Total	Landscape/Horticultural Ser (780)	\$170.00
In *international Ozone S Total	Durable Goods - Default (5099)	\$312.22
In *medina Farmers Exchan Total	Pet Stores/Food & Supply (5995)	\$259.80
In *minnehaha Water Outle Total	Misc Speciality Retail (5999)	\$146.50
In *ohio City Bicycle Co- Total	Hobby/Toy/Game Stores (5945)	\$300.00
In *power Plus Internatio Total	Plumbing/Heating Equipment (5074)	\$932.15
In *technical Choice Llc Total	Business Services - Default (7399)	\$441.68
In *the Coral Reef Total	Pet Stores/Food & Supply (5995)	\$115.25
In *the Greensmith Llc Total	Misc Speciality Retail (5999)	\$109.95
In *westerfield Sales & S Total	Misc Personal Serv - Def (7299)	\$812.00
Independence Office And B Total	Commercial Equipment - Default (5046)	\$5,784.35
Industrial Safety Prod Total	Industrial Supplies - Def (5085)	\$293.00
Indy Equipment & Supply Total	Commercial Equipment - Default (5046)	\$279.20
Intercontinental Milwauk Total	Inter-Continental (3512)	\$369.20
Interstate Chemical Co Total	Non-Durable Goods - Default (5199)	\$341.00
Irembo Total	Govt Serv - Default (9399)	\$180.00
Iz *taxi Altan Total	Taxicabs/Limousines (4121)	\$83.13
J S C Corporation Total	Automotive Parts Stores (5533)	\$1,392.76
Jack Frost Donuts Total	Fast Food Restaurants (5814)	\$13.25
Jag Companies Inc Total	Misc Speciality Retail (5999)	\$898.32
Jay Buick Gmc Total	Automobile Dealers And Leasing (5511)	\$24.68
Jetblue Total	Jetblue (3174)	\$175.89
Jfk Pizza Vino Total	Eating Places/Restaurants (5812)	\$8.70
Jfk Street Food Total	Eating Places/Restaurants (5812)	\$36.97
Jimmy Johns - 3444 Total	Fast Food Restaurants (5814)	\$10.90
Jmd Company - Macedonia Total	Construction Materials - Def (5039)	\$112.00
Joann Stores #2272 Total	Fabric Stores (5949)	\$186.06
Johnstone Supply Clevela Total	Industrial Supplies - Def (5085)	\$419.86
Jolly Pumpkin Restaurant Total	Eating Places/Restaurants (5812)	\$20.57
K & M International Inc Total	Non-Durable Goods - Default (5199)	\$972.00
Kalinich Fence Co Inc Total	Gen Contractors Residentl/Coml (1520)	\$259.50
Kayline Company Total	Industrial Supplies - Def (5085)	\$1,409.86
Keim Lumber #920 Total	Hardware Stores (5251)	\$757.80
Ketch All Company Total	Misc Speciality Retail (5999)	\$132.50
Khana Khazana Total	Eating Places/Restaurants (5812)	\$24.69
Kimball Midwest Total	Hardware Equipment/Supplies (5072)	\$435.35
Kinzua Environmental Inc Total	Specialty Cleaning/Polishing (2842)	\$396.00

Supplier	Merchant Category	Amount USD
Kiosk Westtunnel Total	Fast Food Restaurants (5814)	\$4.67
Kirk Battery Co Inc Total	Automotive Parts Stores (5533)	\$629.75
Klm Airline Total	Klm (3010)	\$24.74
Kroger #587 Total	Grocery Stores/Supermarkets (5411)	\$19.46
Krystowski Tractor Sal Total	Hardware Stores (5251)	\$151.66
Kurtz Brothers Canal Stor Total	Landscape/Horticultural Ser (780)	\$371.00
Kurtz Brothers Main Offic Total	Landscape/Horticultural Ser (780)	\$924.00
Kurtz Brothers Rkdf Total	Landscape/Horticultural Ser (780)	\$119.90
Kyntrol Holdings Inc Total	Industrial Supplies - Def (5085)	\$1,371.48
Labconco Corporation Total	Lab/Med/Hospital Equipment (5047)	\$47.05
Ladders Unlimited And Sup Total	Commercial Equipment - Default (5046)	\$185.00
Laddl - Vet School Total	Colleges/Univ/Jc/Profession (8220)	\$64.00
Lake Erie Golf Cars Total	Misc Auto Dealers - Default (5599)	\$196.81
Lakeeriegraphics.Com Total	Misc Publishing & Printing (2741)	\$1,073.00
Lakeshore Learning Mater Total	Schools - Default (8299)	\$669.21
Lakeside Supply Company Total	Heating (1711)	\$710.75
Lakewood Supply Co. Total	Industrial Supplies - Def (5085)	\$726.10
Lands End Bus Outfitters Total	Uniforms & Commercial Clothing (5137)	\$621.80
Larsen Lumber And Supply Total	Construction Materials - Def (5039)	\$1,498.78
Laube Imaging Products I Total	Office/Photo Equipment (5044)	\$421.00
Lawson Products Total	Industrial Supplies - Def (5085)	\$871.70
Laz Parking 190117 Total	Parking Lots, Meters, Garages (7523)	\$7.00
Laz Parking 690603 Total	Parking Lots, Meters, Garages (7523)	\$18.00
Leff Akron Electric Total	Electrical Parts/Equipment (5065)	\$389.96
Leff Electric Co Cl Total	Electrical Parts/Equipment (5065)	\$1,455.76
Leff Electric Co St Total	Electrical Parts/Equipment (5065)	\$82.90
Leff Electric Co Wh Total	Electrical Parts/Equipment (5065)	\$25.75
Legal Sea Foods-Logan Total	Eating Places/Restaurants (5812)	\$42.33
Leppo Rents Bobcat Of Cl Total	Commercial Equipment - Default (5046)	\$193.92
Lexington Services Inc Total	Misc Food Stores - Default (5499)	\$3,565.00
Liberty Mountain Total	Durable Goods - Default (5099)	\$506.58
Little Caesars 3078-0001 Total	Fast Food Restaurants (5814)	\$25.00
Llbean-Direct Total	Combination Catalog & Retail (5965)	\$77.85
Loose Neck Land Inc Total	Hobby/Toy/Game Stores (5945)	\$135.00
Lot 44 Total	Parking Lots, Meters, Garages (7523)	\$9.00
Louis E Page Total	Spec Contractors - Default (1799)	\$783.94
Lowe Chemical Company Total	Chemicals/Allied Prods - Def (5169)	\$947.25
Lowes #00633 Total	Home Supply Warehouse Stores (5200)	\$111.98
Lowes #00770 Total	Home Supply Warehouse Stores (5200)	\$4,136.96
Lowes #01023 Total	Home Supply Warehouse Stores (5200)	\$242.42
Lowes #01139 Total	Home Supply Warehouse Stores (5200)	\$1,126.78
Lowes #01642 Total	Home Supply Warehouse Stores (5200)	\$38.72
Lowes #02339 Total	Home Supply Warehouse Stores (5200)	\$1,963.83

Supplier	Merchant Category	Amount USD
Lowes #02450 Total	Home Supply Warehouse Stores (5200)	\$1,724.73
Lyft *ride Mon 7am Total	Taxicabs/Limousines (4121)	\$18.94
Lyft *ride Tue 3pm Total	Taxicabs/Limousines (4121)	\$15.88
Mabels Total	Eating Places/Restaurants (5812)	\$26.78
Macho Tool And Supply Total	Commercial Equipment - Default (5046)	\$89.68
Mama Jo Homestyle Pies Total	Bakeries (5462)	\$410.84
Mapbox Total	Computer Program/Sys Design (7372)	\$76.50
Maple Heights Automoti Total	Automotive Parts Stores (5533)	\$23.05
Marcs Brecksville Total	Grocery Stores/Supermarkets (5411)	\$28.25
Marcs Eastgate Total	Grocery Stores/Supermarkets (5411)	\$44.49
Marcs Mayfield And Green Total	Grocery Stores/Supermarkets (5411)	\$27.28
Marcs Midtown Total	Grocery Stores/Supermarkets (5411)	\$21.75
Maria Gardens Nr Total	Lawn/Garden Supply/Nursery (5261)	\$66.93
Mark Andy Print Products Total	Office/Photo Equipment (5044)	\$337.69
Markers Inc Total	Durable Goods - Default (5099)	\$309.05
Market District #4086 Total	Grocery Stores/Supermarkets (5411)	\$35.99
Market Main Total	Parking Lots, Meters, Garages (7523)	\$1.00
Marlette Oil Gas Total	Automated Fuel Dispensers (5542)	\$68.57
Mars Electric Cleveland Total	Electrical Parts/Equipment (5065)	\$873.53
Mars Electric Mayfield Total	Electrical Parts/Equipment (5065)	\$77.45
Mars Electric Middlebur Total	Electrical Parts/Equipment (5065)	\$936.09
Marshall Equipment Co Total	Misc Speciality Retail (5999)	\$804.14
Marshall Power Equipment Total	Misc Speciality Retail (5999)	\$765.03
Mas Modern Marketing Total	Misc Speciality Retail (5999)	\$517.80
Maumee Supply Plumbing Total	Industrial Supplies - Def (5085)	\$47.50
Maurice Sporting Goods Ec Total	Durable Goods - Default (5099)	\$668.55
McMaster-Carr Total	Industrial Supplies - Def (5085)	\$3,071.31
McPc Total	Computers/Peripherals/Software (5045)	\$345.00
Mdw Reillys Daughter Total	Eating Places/Restaurants (5812)	\$19.23
Mears Trans. Airport Total	Bus Lines/Charter/Tour (4131)	\$33.00
Medina Sod Farms Total	Florist Supplies/Nursery Stock (5193)	\$411.20
Menyhart Plumbing Total	Heating (1711)	\$207.03
Merco Marine Total	Marinas (4468)	\$967.20
Merrick Enterprises Co Total	Industrial Supplies - Def (5085)	\$1,303.22
Metro 084-Navy Yard E Total	Local Commuter Transport (4111)	\$7.00
Metropks Rocky River Book Total	Govt Serv - Default (9399)	\$2.54
Mg Scientific, Inc. Total	Lab/Med/Hospital Equipment (5047)	\$222.84
Michaels Stores 5811 Total	Artist/Craft Shops (5970)	\$40.93
Microbiological Labs Total	Business Services - Default (7399)	\$60.00
Midwest Veterinary Suppl Total	Lab/Med/Hospital Equipment (5047)	\$3,931.60
Mikes Falconry Supplies, Total	Sporting Goods Stores (5941)	\$216.53
Mikes Pizza Total	Fast Food Restaurants (5814)	\$65.00
Millbrook Cricket Farm In Total	Misc Personal Serv - Def (7299)	\$1,282.77

Supplier	Merchant Category	Amount USD
Millcraft - Cleveland Total	Stationery/Office Supplies (5111)	\$2,112.51
Millcraft - Cleveland Sto Total	Stationery/Office Supplies (5111)	\$316.53
Mirion Technologies Total	Commercial Equipment - Default (5046)	\$500.00
Mizuno Usa Inc. Total	Durable Goods - Default (5099)	\$1,007.71
Moes Southwest Grilq29 Total	Fast Food Restaurants (5814)	\$10.10
Mohawk Sign Systems Inc Total	Durable Goods - Default (5099)	\$340.00
Monarch Watch Total	Member Organizations - Def (8699)	\$44.00
Mood Pandora Total	Cable/Pay Tv Services (4899)	\$80.85
Moore Medical Llc Total	Lab/Med/Hospital Equipment (5047)	\$82.79
Moosejaw.Com Total	Sporting Goods Stores (5941)	\$68.91
Morain Sales & Service Total	Industrial Supplies - Def (5085)	\$48.91
Morsels Omni Atlanta Total	Eating Places/Restaurants (5812)	\$7.25
Most Dependable Fountains Total	Plumbing/Heating Equipment (5074)	\$550.37
Mouser Electronics Inc Total	Electrical Parts/Equipment (5065)	\$97.42
Mta Mvm*n506-34 St-Hera Total	Local Commuter Transport (4111)	\$3.00
Murphy Tractor & Equi 23 Total	Misc Auto Dealers - Default (5599)	\$180.91
Muzak Dba Mood Media Total	Cable/Pay Tv Services (4899)	\$47.96
Mwi*veterinarysupply Total	Lab/Med/Hospital Equipment (5047)	\$144.01
Napa (Chagrin Falls) Total	Automotive Parts Stores (5533)	\$10.54
Napa Store 0281197 Total	Automotive Parts Stores (5533)	\$759.12
Napa(Brooklyn) Total	Automotive Parts Stores (5533)	\$475.91
National Assoc For Inter Total	Charitable/Soc Service Orgs (8398)	\$402.00
National Associat Total	Charitable/Soc Service Orgs (8398)	\$95.00
National Business Inst. Total	Schools - Default (8299)	\$309.00
National Fuse Products Total	Electrical Parts/Equipment (5065)	\$29.10
National Tire And Total	Automotive Parts Stores (5533)	\$38.00
Natural Areas Association Total	Member Organizations - Def (8699)	\$65.00
Natures Way/internet Total	Pet Stores/Food & Supply (5995)	\$505.40
Naturesgard Total	Hardware Stores (5251)	\$83.91
Nature-Watch Total	Artist/Craft Shops (5970)	\$21.63
Naylor Career Solution Total	Computer Software Stores (5734)	\$295.00
Nc Zoo Society Total	Govt Serv - Default (9399)	\$88.19
Nch Corporation 972438 Total	Chemicals/Allied Prods - Def (5169)	\$241.85
Normed Total	Lab/Med/Hospital Equipment (5047)	\$148.19
North Coast Tech Total	Automotive Tire Stores (5532)	\$74.91
North Gateway Tire Total	Automotive Tire Stores (5532)	\$1,205.40
North Olmsted Chrysler Je Total	Automobile Dealers And Leasing (5511)	\$2,354.27
North Royalton Power Total	Commercial Equipment - Default (5046)	\$40.69
Northwest River Supplies Total	Sporting Goods Stores (5941)	\$305.24
Nrpa Housing Total	Travel Agencies (4722)	\$215.28
Nrpa-Congress Total	Charitable/Soc Service Orgs (8398)	\$2,525.00
Ns Amsterdam Cs Total	Passenger Railways (4112)	\$91.22
Oakwood Village Ha Total	Hardware Stores (5251)	\$150.80

Supplier	Merchant Category	Amount USD
Obar Door & Gate Co. Inc. Total	Spec Contractors - Default (1799)	\$221.00
Oberlin Heritage Center Total	Civic/Social/Fraternal Assc (8641)	\$144.00
Oberlin Iga Total	Grocery Stores/Supermarkets (5411)	\$17.19
Ocs Technologies Inc Total	Commercial Equipment - Default (5046)	\$676.25
Oh Bureau Motor Vehicles Total	Govt Serv - Default (9399)	\$7.00
Ohio Concrete Sawing And Total	Contractors - Concrete (1771)	\$410.00
Ohio Turnpike Total	Toll And Bridge Fees (4784)	\$45.50
Old Dominion Freight Line Total	Courier Services (4215)	\$381.53
Op Aquatics Total	Swimming Pools/Sales/Serv (5996)	\$1,260.51
Open Systems Of Cleveland Total	Electronics Sales (5732)	\$965.00
Orange County C C Conc 77 Total	Fast Food Restaurants (5814)	\$14.00
Oreilly Auto #2370 Total	Automotive Parts Stores (5533)	\$564.63
Oreilly Auto #3306 Total	Automotive Parts Stores (5533)	\$22.99
Oreilly Auto #3999 Total	Automotive Parts Stores (5533)	\$124.36
Oreilly Auto #4565 Total	Automotive Parts Stores (5533)	\$9.92
Ornamental Products Tool Total	Hardware Stores (5251)	\$71.98
Osibatteries Total	Industrial Supplies - Def (5085)	\$82.16
Otc Brands, Inc. Total	Catalog Merchant (5964)	\$123.87
Other Debits - Discountmugs.Com Tota-		\$712.85
Other Debits - Foreign Currency Fee To -		\$3.11
Panera Bread #203388 Total	Eating Places/Restaurants (5812)	\$67.96
Panera Bread #203590 Total	Eating Places/Restaurants (5812)	\$16.77
Panera Bread #204627 Total	Eating Places/Restaurants (5812)	\$191.50
Panera Bread #204631 Total	Eating Places/Restaurants (5812)	\$33.98
Panera Bread #204634 Total	Eating Places/Restaurants (5812)	\$4.49
Parallax Total	Eating Places/Restaurants (5812)	\$53.44
Park Inn F O Total	Lodging/Hotels/Motels/Resorts (7011)	\$320.00
Parker Store Brookpark Total	Industrial Supplies - Def (5085)	\$142.16
Parker Store Oakwood Vi Total	Industrial Supplies - Def (5085)	\$285.70
Parma Marine Total	Marinas (4468)	\$95.85
Partmaster Total	Industrial Supplies - Def (5085)	\$194.31
Partswarehouse.Com Total	Household Appliance Stores (5722)	\$45.50
Pat Catans 17 Parma Total	Artist/Craft Shops (5970)	\$142.04
Pat Catans 21 Akron Total	Artist/Craft Shops (5970)	\$5.39
Pat Catans 31 Bedford Total	Artist/Craft Shops (5970)	\$5.38
Pat Catans 6 Cleveland Total	Artist/Craft Shops (5970)	\$66.03
Patton Pest Control Co In Total	Disinfect/Exterminate Serv (7342)	\$270.00
Paypal Total	Agricultural Co-Operative (763)	\$3,656.73
Pci*patterson Veterina Total	Lab/Med/Hospital Equipment (5047)	\$213.18
Peachtree Newstand Total	News Dealers/Newsstands (5994)	\$5.86
Penix Auto 0026405 Total	Automotive Parts Stores (5533)	\$199.98
Pet Supplies Plus #112 Total	Pet Stores/Food & Supply (5995)	\$35.98
Pet Supplies Plus #120 Total	Pet Stores/Food & Supply (5995)	\$11.78

Supplier	Merchant Category	Amount USD
Pet Supplies Plus #195 Total	Pet Stores/Food & Supply (5995)	\$47.18
Pet Supplies Plus #27 Total	Pet Stores/Food & Supply (5995)	\$37.94
Pet Supplies Plus #83 Total	Pet Stores/Food & Supply (5995)	\$7.80
Petco 1666 63516660 Total	Pet Stores/Food & Supply (5995)	\$68.19
Petco 1958 63519581 Total	Pet Stores/Food & Supply (5995)	\$41.95
Petco 3822 63538227 Total	Pet Stores/Food & Supply (5995)	\$39.98
Petitti Garden Centers Total	Lawn/Garden Supply/Nursery (5261)	\$947.85
Petsmart # 0526 Total	Pet Stores/Food & Supply (5995)	\$213.39
Petsmart # 0529 Total	Pet Stores/Food & Supply (5995)	\$16.50
Petsmart # 1465 Total	Pet Stores/Food & Supply (5995)	\$76.20
Pitney Bowes Pi Total	Stationery/Office Supplies (5111)	\$205.18
Pmt*ohbmv Cc Service Fee Total	Govt Serv - Default (9399)	\$3.90
Pneudraulic Power Total	Industrial Supplies - Def (5085)	\$416.57
Polen Implement Total	Hardware Stores (5251)	\$2,994.01
Port Austin Market Total	Grocery Stores/Supermarkets (5411)	\$42.84
Port Crescent State Park Total	Govt Serv - Default (9399)	\$42.00
Potbelly #268 Total	Eating Places/Restaurants (5812)	\$8.51
Pp*bikeclevela Total	Charitable/Soc Service Orgs (8398)	\$225.00
Praxair Dist Inc Oam Total	Industrial Supplies - Def (5085)	\$241.78
Precision Fasteners Total	Industrial Supplies - Def (5085)	\$1,535.80
Precision Small Eng Total	Lawn/Garden Supply/Nursery (5261)	\$71.19
Premier Truck Parts Inc Total	Automotive Parts Stores (5533)	\$625.00
Premier1 Supplies Total	Hardware Equipment/Supplies (5072)	\$178.00
Price Chopper Wristbands Total	Misc Speciality Retail (5999)	\$849.08
Priceline*air Tickets Total	Travel Agencies (4722)	\$2.00
Primanti Bros Market Squ Total	Fast Food Restaurants (5814)	\$7.48
Production Tool Supply Total	Industrial Supplies - Def (5085)	\$112.54
Proformance Golf Sales Total	Sporting Goods Stores (5941)	\$875.64
Przcharge.Prezi.Com Total	Computers/Peripherals/Software (5045)	\$10.00
Psawards Total	Office/Photo Equipment (5044)	\$269.90
Pure Water Technology Llc Total	Equip/Furn Rent/Lease Serv (7394)	\$59.95
Qatar Airways Gold Lounge Total	Airports/Fields/Terminals (4582)	\$82.42
Qspray.Com Total	Misc Speciality Retail (5999)	\$189.81
Qsr Automations, Inc Total	Business Services - Default (7399)	\$99.00
Quality Inn & Suites Dia Total	Quality Inn (3508)	\$133.68
Quality Logo Products Total	Misc Speciality Retail (5999)	\$941.90
Racorstor/Boatstor Total	Marinas (4468)	\$99.96
Rainfoccisco Clus18 Total	Computers/Peripherals/Software (5045)	-\$200.00
Range Servant America In Total	Non-Durable Goods - Default (5199)	\$1,360.84
Reflective Tape Sto Total	Durable Goods - Default (5099)	\$1,335.94
Refrigeration Depot Total	Plumbing/Heating Equipment (5074)	\$107.36
Refrigeration Sales Co Total	Plumbing/Heating Equipment (5074)	\$1,016.58
Reliable Runners Total	Business Services - Default (7399)	\$48.73

Supplier	Merchant Category	Amount USD
Repros Total	Advertising Services (7311)	\$1,105.28
Revival Animal Health Total	Pet Stores/Food & Supply (5995)	\$103.87
Rex Pipe & Supply Total	Plumbing/Heating Equipment (5074)	\$461.02
Reynolds Farm-Xenia- Total	Misc Auto Dealers - Default (5599)	\$79.81
Richfield Auto Parts Total	Automotive Parts Stores (5533)	\$41.99
Richs Towing And Service Total	Towing Services (7549)	\$723.20
Rideouts Iga Total	Grocery Stores/Supermarkets (5411)	\$11.56
Rite Aid Store - 1570 Total	Drug Stores & Pharmacies (5912)	\$10.58
Rms Aquaculture Total	Pet Stores/Food & Supply (5995)	\$22.54
Robert J Matthews Co Total	Durable Goods - Default (5099)	\$688.22
Roberts Surveying Supplie Total	Misc Speciality Retail (5999)	\$96.00
Rock Auto Total	Automotive Parts Stores (5533)	\$363.88
Roman Delight Pizz Total	Fast Food Restaurants (5814)	\$5.76
Roy Rogers 4pa35 Total	Fast Food Restaurants (5814)	\$19.44
Royalton Ace Total	Hardware Stores (5251)	\$6.99
Rr Products Inc Total	Industrial Supplies - Def (5085)	\$2,771.83
Safeguard By Prime Total	Misc Publishing & Printing (2741)	\$42.46
Safety Kleen Corp Total	Chemicals/Allied Prods - Def (5169)	\$243.48
Salinaglass.Com Total	Misc Publishing & Printing (2741)	\$1,517.97
Sams Club #6302 Total	Wholesale Clubs (5300)	\$274.72
Sams Club #6404 Total	Wholesale Clubs (5300)	\$96.30
Samsclub #4846 Total	Wholesale Clubs (5300)	\$119.36
Samsel Supply Company Total	Lumber/Build. Supply Stores (5211)	\$2,202.45
Save A Lot #629 Total	Grocery Stores/Supermarkets (5411)	\$34.30
Savor-Mccormick Place Total	Fast Food Restaurants (5814)	\$9.64
Sculpt Nouvea Finishes Total	Chemicals/Allied Prods - Def (5169)	\$263.34
Se Blueprint - Cleveland Total	Business Services - Default (7399)	\$1,152.44
Se Equipment Brunswick Total	Commercial Equipment - Default (5046)	\$959.40
Sears Total	Department Stores (5311)	\$447.65
Sendgrid Total	Computer Network/Info Svcs (4816)	\$199.95
Seneca Golf Course Total	Public Golf Courses (7992)	\$36.40
Service Station Equipment Total	Commercial Equipment - Default (5046)	\$293.80
Shake Shack 1128 Total	Fast Food Restaurants (5814)	\$13.90
Shearer Equipment No Total	Commercial Equipment - Default (5046)	\$282.37
Sheetz 00002097 Total	Automated Fuel Dispensers (5542)	\$118.30
Sherrilltre Total	Landscape/Horticultural Ser (780)	\$706.91
Sherwin Williams 701010 Total	Glass/Paint/Wallpaper Store (5231)	\$83.39
Sherwin Williams 701035 Total	Glass/Paint/Wallpaper Store (5231)	\$168.36
Sherwin Williams 701060 Total	Glass/Paint/Wallpaper Store (5231)	\$781.12
Sherwin Williams 701146 Total	Glass/Paint/Wallpaper Store (5231)	\$36.01
Sherwin Williams 701243 Total	Glass/Paint/Wallpaper Store (5231)	\$143.28
Sherwin Williams 701287 Total	Glass/Paint/Wallpaper Store (5231)	\$161.68
Sherwin Williams 701360 Total	Glass/Paint/Wallpaper Store (5231)	\$305.90

Supplier	Merchant Category	Amount USD
Sherwin Williams 701532 Total	Glass/Paint/Wallpaper Store (5231)	\$25.20
Sherwin Williams 704306 Total	Glass/Paint/Wallpaper Store (5231)	\$161.64
Sherwin Williams 704314 Total	Glass/Paint/Wallpaper Store (5231)	\$233.20
Signsdirect Total	Business Services - Default (7399)	\$63.54
Sills Motor Sales Total	Motorcycle Dealers (5571)	\$1,958.84
Siteone Landscape S Total	Industrial Supplies - Def (5085)	\$604.91
Smart Tint Inc Total	Industrial Supplies - Def (5085)	\$423.50
Soccer Sportsplex/Rent Total	Amusement/Rec Serv - Def (7999)	\$604.00
Sohars/Rcpw Inc Total	Misc Auto Dealers - Default (5599)	\$127.99
Sol*snap-On Industrial Total	Hardware Stores (5251)	\$1,538.84
Solarwinds Total	Computer Software Stores (5734)	\$137.00
Sound Com Systems Total	Commercial Equipment - Default (5046)	\$510.00
South East Golf Car Co Total	Motorcycle Dealers (5571)	\$319.59
South Hills Hardware Total	Hardware Stores (5251)	\$33.96
South Side Total	Eating Places/Restaurants (5812)	\$31.50
Southern Tier Brewing Total	Eating Places/Restaurants (5812)	\$12.84
Southwes Total	Southwest (3066)	\$2,329.73
Southwest Air Cargo Total	Courier Services (4215)	\$624.59
Sp * Bella Luna Toys Total	Hobby/Toy/Game Stores (5945)	\$98.95
Sp * Giving Usa Total	Books/Periodicals/Newspapers (5192)	\$62.97
Sp * Iccoreswitch Total	Computer Software Stores (5734)	\$121.50
Sp * Power Tool Expres Total	Electronics Sales (5732)	\$103.80
Sp * Resourceful Suppl Total	Computer Software Stores (5734)	\$86.72
Sp * Rti/biggreenbox Total	Professional Services - Def (8999)	\$63.00
Specialty Vet Pharmacy Total	Veterinary Services (742)	\$28.76
Speedway 09294 Med Total	Automated Fuel Dispensers (5542)	\$42.01
Spirit Airl Total	Airsunshine (3260)	\$124.00
Spitzer Motor City Inc Total	Automobile Dealers And Leasing (5511)	\$111.10
Springer Customer Total	Misc Publishing & Printing (2741)	\$169.00
Sprinklerwarehousecom Total	Hardware Equipment/Supplies (5072)	\$50.93
Sq *aslan, Inc.4th Total	Clean/Maint/Janitoral Serv (7349)	\$4,020.50
Sq *browns Locksmi Total	Professional Services - Def (8999)	\$355.00
Sq *canton Sterilized Wip Total	Misc Gen Merchandise - Def (5399)	\$645.00
Sq *corcl Total	Amusement/Rec Serv - Def (7999)	\$858.00
Sq *final Touch Metal Fab Total	Misc Speciality Retail (5999)	\$150.00
Sq *georges Buggy Serivc Total	Gen Contractors Residentl/Coml (1520)	\$630.00
Sq *hall Public Saf Total	Accountants/Auditors/Bookpr (8931)	\$36.20
Sq *high-Tech Locks Total	Business Services - Default (7399)	\$17.50
Sq *hungry Bear Total	Misc Food Stores - Default (5499)	\$48.00
Sq *infostore, Llc Total	Professional Services - Def (8999)	\$37.00
Sq *mountainside De Total	Florists (5992)	\$12.93
Sq *the Tree Servic Total	Gen Contractors Residentl/Coml (1520)	\$625.00
Sq *uvc Total	Taxicabs/Limousines (4121)	\$17.10

Supplier	Merchant Category	Amount USD
Ssa Detroit Zoo Total	Gift/Card/Novelty And Souvenir Stores (5947)	\$12.05
Ssp* Cleveland Leadership Total	Charitable/Soc Service Orgs (8398)	\$100.00
Standard Welding & Steel Total	Spec Contractors - Default (1799)	\$772.96
Starbucks C Cle Total	Fast Food Restaurants (5814)	\$4.90
State Chemic Total	Industrial Supplies - Def (5085)	\$1,894.00
State Sharpening Inc. Total	Misc Auto Dealers - Default (5599)	\$137.72
Statewide Total	Electronics Sales (5732)	\$1,277.00
Steel Supply Company Total	Roofing/Siding/Sheet Metal (1761)	\$915.75
Stens Specialty Brands Total	Electrical Parts/Equipment (5065)	\$77.81
Sterling Farm Equipment I Total	Misc Auto Dealers - Default (5599)	\$86.74
Stevespanglersci Steves Total	Hobby/Toy/Game Stores (5945)	\$107.90
Stk*shutterstock, Inc. Total	Commercial Photo/Art/Graph (7333)	\$49.00
Stonewall Uniform Total	Clothing/Rent/Costume/Unifo (7296)	\$40.00
Stuver Auto Spring Total	Auto Service Shops/Non Dealer (7538)	\$347.50
Subway 00352658 Total	Fast Food Restaurants (5814)	\$17.45
Subway 00429258 Total	Fast Food Restaurants (5814)	\$8.18
Summers Rubber Company Total	Industrial Supplies - Def (5085)	\$463.85
Summers Rubber Of East Total	Industrial Supplies - Def (5085)	\$284.46
Sun Rental Center Party D Total	Equip/Furn Rent/Lease Serv (7394)	\$278.19
Sunoco 0137317400 Total	Service Stations (5541)	\$4.12
Sunoco 0207947300 Total	Automated Fuel Dispensers (5542)	\$20.02
Sunoco 0311460000 Total	Automated Fuel Dispensers (5542)	\$39.04
Sunoco 0672922200 Total	Service Stations (5541)	\$6.49
Sunset Cafe Total	Eating Places/Restaurants (5812)	\$322.40
Supplyhouse.Com Total	Plumbing/Heating Equipment (5074)	\$165.25
Surmodics Total	Lab/Med/Hospital Equipment (5047)	\$52.00
Survivalschool.Com Total	Computer Software Stores (5734)	\$39.95
Survoys Superior Service Total	Plumbing/Heating Equipment (5074)	\$568.50
Sutton Industrial Hrdwre Total	Hardware Stores (5251)	\$93.08
Sweetwater Tavern And Gri Total	Eating Places/Restaurants (5812)	\$28.21
Sylvester Truck&tire Svc Total	Auto Service Shops/Non Dealer (7538)	\$555.80
T & S Mower Service In Total	Misc Auto Dealers - Default (5599)	\$622.81
Target 00007930 Total	Discount Stores (5310)	\$55.65
Target 00013243 Total	Discount Stores (5310)	\$11.21
Target 00018044 Total	Discount Stores (5310)	\$8.99
Target 00020164 Total	Discount Stores (5310)	\$15.17
Target 00022269 Total	Discount Stores (5310)	\$82.94
Target 00022285 Total	Discount Stores (5310)	\$29.56
Target 00022665 Total	Discount Stores (5310)	\$19.99
Tavern At The Park Total	Eating Places/Restaurants (5812)	\$33.34
Telestream Llc Total	Computer Program/Sys Design (7372)	\$99.00
Teletronic Services Inc Total	Phone Serv/Equip Non-Util (4812)	\$31.25
Terminal Supply - Oh Total	Electrical Parts/Equipment (5065)	\$747.15

Supplier	Merchant Category	Amount USD
Terracycle Regulated Total	Wrecking Salvage Yards (5935)	\$395.70
Terry Lumber And Sup Total	Lumber/Build. Supply Stores (5211)	\$730.08
Tfs*fisher Sci Atl Total	Lab/Med/Hospital Equipment (5047)	\$211.80
Tfs*fisher Sci Chi Total	Lab/Med/Hospital Equipment (5047)	\$1,213.24
Tfs*fishersci Ecom Chi Total	Lab/Med/Hospital Equipment (5047)	\$903.72
Tfs*fishersci-Cog Total	Lab/Med/Hospital Equipment (5047)	\$912.32
Tgi Fridays 2635 Total	Eating Places/Restaurants (5812)	\$70.30
The Backyard Nature Co Total	Gift/Card/Novelty And Souvenir Stores (5947)	\$102.96
The Bracket Room & Green Total	Bars/Taverns/Lounges/Discos (5813)	\$5.94
The Chas E Phipps Co. Total	Construction Materials - Def (5039)	\$1,281.70
The Dean Supply Co Total	Commercial Equipment - Default (5046)	\$540.73
The Home Depot #3803 Total	Home Supply Warehouse Stores (5200)	\$435.90
The Home Depot #3804 Total	Home Supply Warehouse Stores (5200)	\$302.21
The Home Depot #3806 Total	Home Supply Warehouse Stores (5200)	\$897.88
The Home Depot #3817 Total	Home Supply Warehouse Stores (5200)	\$2,138.07
The Home Depot #3818 Total	Home Supply Warehouse Stores (5200)	\$5.97
The Home Depot #3820 Total	Home Supply Warehouse Stores (5200)	\$908.20
The Home Depot #3824 Total	Home Supply Warehouse Stores (5200)	\$462.17
The Home Depot #3833 Total	Home Supply Warehouse Stores (5200)	\$160.52
The Home Depot #3835 Total	Home Supply Warehouse Stores (5200)	\$347.41
The Home Depot #3842 Total	Home Supply Warehouse Stores (5200)	\$1,169.75
The Home Depot #3847 Total	Home Supply Warehouse Stores (5200)	\$278.90
The Home Depot #3852 Total	Home Supply Warehouse Stores (5200)	\$765.04
The Home Depot #3875 Total	Home Supply Warehouse Stores (5200)	\$544.66
The Home Depot #6857 Total	Home Supply Warehouse Stores (5200)	\$1,501.12
The Home Depot #6931 Total	Home Supply Warehouse Stores (5200)	\$620.60
The Home Depot #8981 Total	Home Supply Warehouse Stores (5200)	\$270.67
The Home Depot 3820 Total	Home Supply Warehouse Stores (5200)	\$258.00
The Home Depot 3824 Total	Home Supply Warehouse Stores (5200)	\$243.26
The Home Depot 3842 Total	Home Supply Warehouse Stores (5200)	\$201.14
The Lab World Group Total	Lab/Med/Hospital Equipment (5047)	\$112.12
The Pub Cle Total	Eating Places/Restaurants (5812)	\$17.23
The Ups Store #5508 Total	Business Services - Default (7399)	\$158.79
The Ups Store 2212 Total	Business Services - Default (7399)	\$13.95
The Webstaurant Store Total	Commercial Equipment - Default (5046)	\$1,147.44
The Wilson Bohannan Compa Total	Hardware Equipment/Supplies (5072)	\$177.61
Three-Z Trucking And Supp Total	Lawn/Garden Supply/Nursery (5261)	\$75.48
Tjmaxx #0167 Total	Family Clothing Stores (5651)	\$26.97
Tmbc In-Store Cab Avon Total	Sporting Goods Stores (5941)	\$679.00
Tmobile*b2c Tel Total	Phone Serv/Equip Non-Util (4812)	-\$207.34
Tolls By Mail Total	Toll And Bridge Fees (4784)	\$10.00
Total Id Solutions Inc Total	Hardware Equipment/Supplies (5072)	\$135.00
Toysmith Total	Non-Durable Goods - Default (5199)	-\$72.00

Supplier	Merchant Category	Amount USD
Tractor Supply #1215 Total	Misc Auto Dealers - Default (5599)	\$109.56
Tractor-Supply-Co #0311 Total	Misc Auto Dealers - Default (5599)	\$1,106.36
Tractor-Supply-Co #0406 Total	Misc Auto Dealers - Default (5599)	\$49.99
Tractor-Supply-Co #0663 Total	Misc Auto Dealers - Default (5599)	\$34.98
Trader Joes #676 Qps Total	Grocery Stores/Supermarkets (5411)	\$41.26
Trafficsafetywarehouse Total	Commercial Equipment - Default (5046)	\$215.03
Trane Supply-114821 Total	Business Services - Default (7399)	\$618.53
Transtar Industries Inc Total	Motor Vehicle Supply/New Parts (5013)	\$614.00
Tredroc Tire Service 7 Total	Automotive Tire Stores (5532)	\$397.58
Tree Stuff.Com Total	Landscape/Horticultural Ser (780)	\$521.88
Triangle Fastener #2 Total	Construction Materials - Def (5039)	\$20.00
Tru Form Metal Prds Inc Total	Misc Repair Services (7699)	\$147.60
Truck Pro Total	Automotive Parts Stores (5533)	\$211.90
Turfnet Total	Member Organizations - Def (8699)	\$55.00
Uber Trip U6rkh Total	Taxicabs/Limousines (4121)	\$61.27
Ucd Cahfs Total	Colleges/Univ/Jc/Profession (8220)	\$72.00
Uci Cleveland 807 Total	Automotive Parts Stores (5533)	\$5,540.86
Uncle Johns Plant Farm Total	Lawn/Garden Supply/Nursery (5261)	\$147.00
Unique Paving Matls Total	Discount Stores (5310)	\$775.90
United Total	United (3000)	\$25.00
Universal North Total	Advertising Services (7311)	\$335.77
Upstate Breaker Wholesa Total	Commercial Equipment - Default (5046)	\$244.95
Us Cargo Control Total	Hardware Stores (5251)	\$122.86
Us Safety Gear 040 Wickli Total	Non-Durable Goods - Default (5199)	\$117.75
Usps Po 3816520471 Total	Postage Stamps (9402)	\$10.65
Usps Po 3816530441 Total	Postage Stamps (9402)	\$97.90
Usps Po 3816780051 Total	Postage Stamps (9402)	\$7.90
Usps Po 3816840091 Total	Postage Stamps (9402)	\$8.04
Usps Po 3816950361 Total	Postage Stamps (9402)	\$33.80
Usps.Com Clicknship Total	Postage Stamps (9402)	\$439.30
Valley City Supply Total	Construction Materials - Def (5039)	\$76.85
Valley Ford Truck Inc Total	Automobile Dealers And Leasing (5511)	\$2,000.61
Valley Freightliner Total	Durable Goods - Default (5099)	\$185.04
Valley Hino Truck In Total	Automobile Dealers And Leasing (5511)	\$102.67
Valley Tack Shop Total	Misc Speciality Retail (5999)	\$269.50
Vasu Communications Inc. Total	Business Services - Default (7399)	\$628.05
Ventra Vending 12101 Total	Local Commuter Transport (4111)	\$20.00
Vermeer Mid Atlantic-Medi Total	Misc Auto Dealers - Default (5599)	\$396.28
Vet Lab Supply Total	Lab/Med/Hospital Equipment (5047)	\$112.40
Virginia Air Distributor Total	Plumbing/Heating Equipment (5074)	\$1,874.46
W Doha Hotels & Residence Total	Whotels (3779)	\$9.34
W J Bolt & Nut Sales Total	Hardware Stores (5251)	\$65.40
Wa Davidson Of Jax Inc Total	Misc Speciality Retail (5999)	\$500.00

Supplier	Merchant Category	Amount USD
Walgreens #10032 Total	Drug Stores & Pharmacies (5912)	\$7.99
Wal-Mart #1895 Total	Discount Stores (5310)	\$279.51
Wal-Mart #1927 Total	Grocery Stores/Supermarkets (5411)	\$12.36
Wal-Mart #2266 Total	Grocery Stores/Supermarkets (5411)	\$69.46
Wal-Mart #2316 Total	Discount Stores (5310)	\$49.69
Wal-Mart #2323 Total	Grocery Stores/Supermarkets (5411)	\$24.20
Wal-Mart #3250 Total	Grocery Stores/Supermarkets (5411)	\$12.97
Wal-Mart #3293 Total	Grocery Stores/Supermarkets (5411)	-\$26.64
Wal-Mart #5082 Total	Grocery Stores/Supermarkets (5411)	\$36.87
Wal-Mart #5083 Total	Discount Stores (5310)	\$181.96
Wal-Mart #5309 Total	Grocery Stores/Supermarkets (5411)	\$18.25
Walmart.Com 8009666546 Total	Discount Stores (5310)	\$72.75
Waste Oil Heater Co Kwik Total	Commercial Equipment - Default (5046)	\$122.00
Watershed Center Shop Total	Govt Serv - Default (9399)	\$40.39
Wb Mason Total	Stationery/Office Supplies (5111)	\$3,256.15
Weathertech Direct Llc Total	Automotive Parts Stores (5533)	\$217.90
Web Total	Continuity/Subscription Mercht (5968)	\$755.80
Weber & Son Service & Rep Total	Auto Service Shops/Non Dealer (7538)	\$263.16
Wedgewood Pharmacy Total	Drug Stores & Pharmacies (5912)	\$470.00
Weiskopf Industries Corp Total	Industrial Supplies - Def (5085)	\$345.10
Wendys #651 Total	Fast Food Restaurants (5814)	\$24.88
Wesco - # 3426 Total	Electrical Parts/Equipment (5065)	\$1,317.48
West Marine #161 Total	Combination Catalog & Retail (5965)	\$89.10
West Marine #1718 Total	Combination Catalog & Retail (5965)	\$184.52
West Park Auto Parts Total	Automotive Parts Stores (5533)	\$243.97
Westech Rigging Supply Total	Industrial Supplies - Def (5085)	\$174.80
Wheeler Manufactur Total	Professional Services - Def (8999)	-\$8.50
Wheniwork.Com Total	Computer Software Stores (5734)	\$497.13
Wilcor International Total	Sporting Goods Stores (5941)	\$744.55
Wildberry Cafe Iii Total	Eating Places/Restaurants (5812)	\$25.19
Wildlife Pharmaceutical Total	Drugs/Druggists Sundries (5122)	\$1,442.00
Willard Park Garage Total	Parking Lots, Meters, Garages (7523)	\$20.50
Willoughby Supply Co Total	Construction Materials - Def (5039)	\$204.11
Wm Supercenter #1927 Total	Grocery Stores/Supermarkets (5411)	\$87.40
Wm Supercenter #2073 Total	Discount Stores (5310)	\$118.23
Wm Supercenter #2266 Total	Grocery Stores/Supermarkets (5411)	\$463.55
Wm Supercenter #2316 Total	Discount Stores (5310)	\$14.14
Wm Supercenter #4285 Total	Grocery Stores/Supermarkets (5411)	\$153.18
Wolf Creek Company Total	Professional Services - Def (8999)	\$1,942.87
Wolff Bros Supply Inc Total	Plumbing/Heating Equipment (5074)	\$130.77
Woodcraft Oakwood 517 Total	Misc Speciality Retail (5999)	\$19.99
Wpy*cleveland Metroparks Total	Landscape/Horticultural Ser (780)	\$24.00
Wpy*cogence Alliance Total	Charitable/Soc Service Orgs (8398)	\$225.00

Supplier	Merchant Category	Amount USD
Wristbands Medtech Usa Total	Misc Speciality Retail (5999)	\$128.80
Www.Batteryship.Com Total	Misc Gen Merchandise - Def (5399)	\$122.85
Www.Gabion1.Com Total	Home Supply Warehouse Stores (5200)	\$163.00
Www.Neweggbusiness.Com Total	Electronics Sales (5732)	-\$10.00
Wwwjoshsfro Total	Pet Stores/Food & Supply (5995)	\$128.99
York Diesel, Inc Total	Auto Service Shops/Non Dealer (7538)	\$103.10
Ziebart Oh61 Total	Auto Body Repair Shops (7531)	\$2,609.00
Zoetis Inc Total	Lab/Med/Hospital Equipment (5047)	\$168.25
Zoro Tools Inc Total	Industrial Supplies - Def (5085)	\$296.96
Grand Total		\$391,516.07